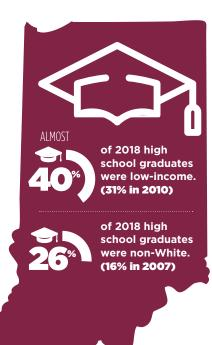
Data-At-A-Glance

COLLEGE ACCESS

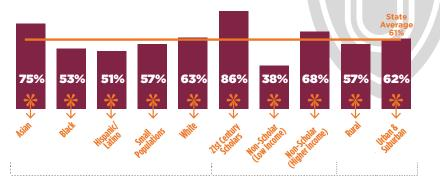


COLLEGE-GOING RATE

21st Century Scholars have the highest college-going rates in Indiana.

College-Going Rates

% Enrolling in College Within 1 Year of Graduating High School, Class of 2018





Students of color are less likely than the statewide average to earn dual credit while in high school, go to college and complete college on time.

RACIAL AND ETHNIC GAPS

Dual credit and AP:

Statewide average: 64% Black: 39% Hispanic and Latino: 53%

College-going:

Statewide average: 61% Black: 53% Hispanic and Latino: 51%

4-year on-time completion:

Statewide average: 48% Black: 27% Hispanic and Latino: 37%

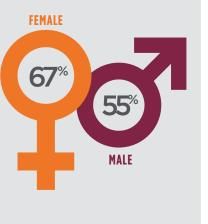
2-year on-time completion:

PG // 6

Statewide average: 16% Black: 6% Hispanic and Latino: 16%

GENDER DISPARITIES

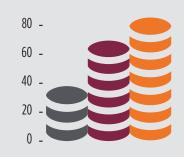
Among new high school graduates, 67% of women and 55% of men went to college in 2018. Gender disparities track across all races and ethnicities.



SOCIOECONOMIC **IMPACT**

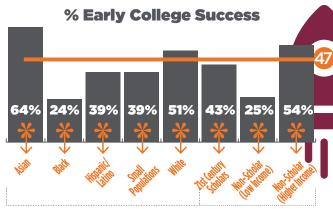
Poverty has a direct impact on college-going rates. Hoosier students who are low-income and not part of the 21st Century Scholars program go to college at 38%, compared to 68% for higherincome peers and 86% for 21st Century Scholars.





EARLY SUCCESS METRICS

Early success in college is measured by three metrics: All races and ethnicities have improved completion rates no remediation, completing all coursework and over the past five years at two- and four-year colleges. However, gaps have increased for Black Hoosiers persisting to the second year. seeking both associate and bachelor's degrees.





Students struggle the most with completing all coursework attempted. This is associated with the largest achievement gaps in early success.

EARLY COLLEGE CREDIT

Black and Hispanic students

who earn AP or Dual Credit are more likely to complete on-time at two- and fouryear campuses.

On-Time Completion at Four-Year Institutions

Black Students



Earned AP or Dual Credit: 32% Did not earn AP or Dual Credit: 18%

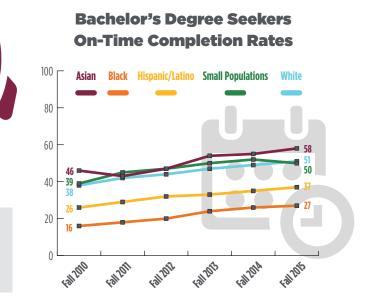
Hispanic/Latino Students

Earned AP or Dual Credit: 37% Did not earn AP or Dual Credit: 23%

Data-At-A-Glance

COLLEGE SUCCESS

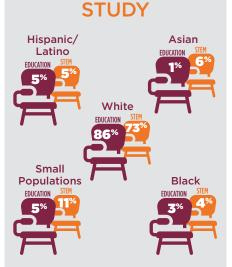
COMPLETION RATES



21st CENTURY **SCHOLARS**



86% of 21st Century Scholars go to college, above the statewide average of 61% 21st Century Scholars are the only group on track to close Indiana's college-going achievement gaps by 2025.



PROGRAMS OF

Less than 15% of all of Indiana's teaching graduates are non-White. 26% of STEM or health graduates are non-White.