Distribution of Build Indiana Fund and Lottery and Gaming Revenues

Fiscal Year Ending June 30, 2007

Prepared by the Indiana State Budget Agency

Table of Contents

Distribution of Build Indiana Fund and Lottery and Gaming Revenues

Narrative:

(Overview		2
]	Historical	Expenditure Detail	6
Distrib	ution Tab	les:	
]	Figure 1:	Sources and Uses: Build Indiana Fund FY 2007	12
]	Figure 2a:	Disposition of Lottery and Gaming Revenues: FY 2007	13
]	Figure 2b:	Disposition of Lottery and Gaming Revenues: Cumulative	14
]	Figure 3:	Flowchart of Riverboat Admissions Tax Distribution	16
]	Figure 4:	Flowchart of Riverboat Wagering Tax Distribution	17
	Figure 5:	Flowchart of Orange County Casino Tax Distribution	18
	Table 1:	Distribution of Build Indiana Fund by Expenditure Category: FY 2007 and Cumulative FY 1989 through FY 2007	19
ŗ	Table 2:	Distribution of Build Indiana Fund: FY 2007 and Cumulative FY 1989 through FY 2007	20
ŗ	Table 3:	Distribution of Riverboat Admissions and Wagering Tax: FY 2007 and Cumulative FY 1996 through FY 2007	40
,	Table 4:	Distribution of Riverboat Admissions Tax to Local and State Units: FY 2007 and Cumulative FY 1996 through FY 2007	41
,	Table 5:	Distribution of Riverboat Wagering Tax to Local Units: FY 2007 and Cumulative FY 1996 through FY 2007	42
,	Table 6:	FY 2006 Distribution of Riverboat Wagering Tax Revenue Sharing:	43

Distribution of Build Indiana Fund

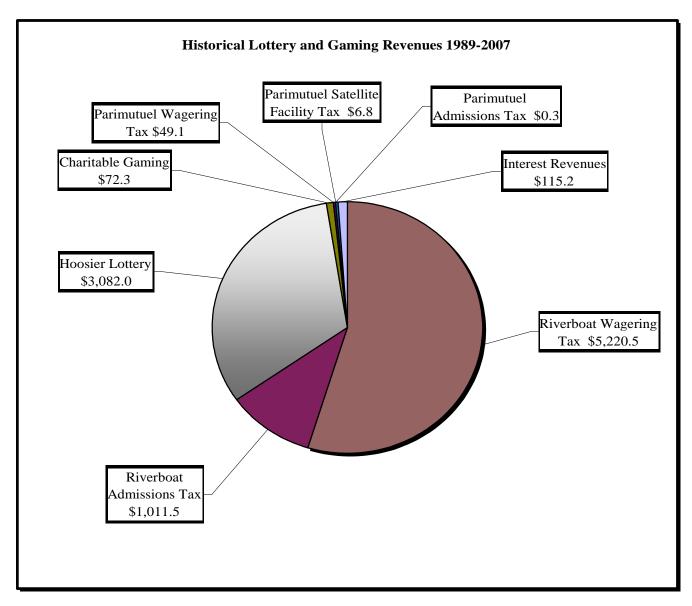
Overview

This report presents total state distributions of lottery and gaming revenues. It also presents the distribution of Build Indiana Fund revenues by county for the fiscal year ending June 30, 2007, as well as cumulative state distributions since the General Assembly first enacted the law governing the use and distribution of lottery revenues in 1989. In 1995 the General Assembly created the Lottery and Gaming Surplus Account and State and Local Capital Project Account within the existing Build Indiana Fund, which was established by the 1989 Lottery Act. P.L. 25-1995 required that revenues from the Hoosier Lottery (after retirement and pension distributions), the riverboat gaming wagering tax, the horse racing parimutuel wagering tax, and charity gaming taxes and license fees be deposited in the Lottery and Gaming Surplus Account. P.L. 25-1995 also set forth the uses of the Lottery and Gaming Surplus Account revenues and provided for distribution priorities should the revenue from the various gaming sources fall short of appropriations. P.L. 186-2002 eliminated statutory references to the Lottery and Gaming Surplus Account and the State and Local Project Account and replaced them with references to the Build Indiana Fund.

Through P.L. 186-2002 and P.L 192-2002(ss) the General Assembly made certain changes in the appropriations, transfers, and distributions of lottery and gaming revenues. P.L. 192-2002 (ss) provided that after sufficient funds are distributed to the Indiana Gaming Commission for administrative costs, \$33.0 million of riverboat wagering taxes collected in a state fiscal year is set aside for revenue sharing among cities, towns and counties where riverboats are not located. The funds are distributed based on population. After the set aside for revenue sharing, 25% of the remaining riverboat wagering tax revenue up to the amounts received in FY 2002 is distributed as required by IC 4-33-13-5 to the local units in which a riverboat is operating. The remainder of the wagering tax revenue is deposited in the Property Tax Replacement Fund.

After \$60.0 million of lottery profits are transferred from the Lottery Administrative Trust Fund to the Pension Relief Fund and the Teachers' Retirement Fund, the remaining lottery profits are transferred to the Build Indiana Fund. In addition, the Build Indiana Fund receives interest income, horse racing pari-mutuel wagering tax revenue (except for the first \$150,000 which is transferred to the Veterinary School Research Account), and charity gaming excise tax and license fee revenue. Finally, the fund receives a statutory transfer from the riverboat wagering tax revenue remitted to the Property Tax Replacement Fund. The transfer amount is such that the total lottery and gaming revenue deposited in the Build Indiana Fund equals \$ 250.0 million in a fiscal year. Interest revenue deposited in the fund does not count against the \$ 250.0 million cap. P.L. 186-2002 changed the definition of eligible recipients and required recipients to follow certain guidelines in order to receive state and local project grants. *Figure 1* illustrates the sources of revenue and the "hierarchy" of distributions within the Build Indiana Fund.

L&G REVENUES AVAILABLE for DISTRIBUTION to STATE and LOCAL FUNDS:					
in \$ mil	<u>Up to</u>				
	<u>2004</u>	<u> 2005</u>	<u> 2006</u>	<u>2007</u>	TOTAL
<u>Source</u>					
Riverboat Wagering Tax	\$3,021.0	\$715.1	\$720.4	\$763.9	\$5,220.5
Riverboat Admissions Tax	\$766.9	\$80.5	\$81.3	\$82.9	\$1,011.5
Lottery Profits	\$2,471.5	\$189.7	\$209.9	\$210.9	\$3,082.0
Charity Gaming Tax	\$55.0	\$5.3	\$5.6	\$6.3	\$72.2
Parimutuel Wagering Tax	\$36.2	\$4.3	\$4.4	\$4.2	\$49.1
Parimutuel Admissions Tax	\$0.3	\$0.0	\$0.0	\$0.0	\$0.3
Parimutuel Satellite Facility Tax	\$4.8	\$0.7	\$0.7	\$0.7	\$6.8
Interest Revenues	\$115.2	\$0.0	\$0.0	\$0.0	\$115.2
TOTAL					\$9,557.6

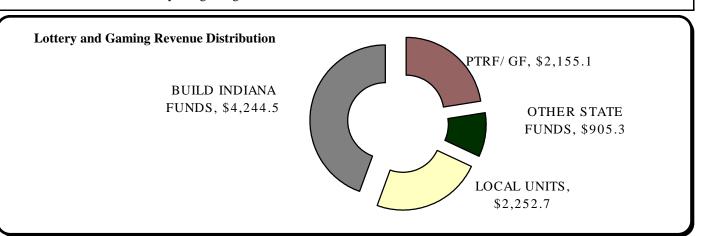


DISTRIBUTIONS of LOTT	DISTRIBUTIONS of LOTTERY & GAMING REVENUES:					
in \$ mil		Up to				
		<u>2004</u>	<u>2005</u>	<u>2006</u>	<u>2007</u>	TOTAL
Source	Receiving Fund					
Lottery Profits	Build Indiana Fund	\$1,790.8	\$129.7	\$149.9	\$150.9	\$2,221.3
Riverboat Wagering Tax	Build Indiana Fund	\$1,523.5	\$113.9	\$92.3	\$94.7	\$1,824.5
Pari Mutuel Wagering Tax	Build Indiana Fund	\$20.8	\$2.3	\$4.2	-\$0.1	\$27.3
Charity Gaming Tax	Build Indiana Fund	\$44.2	\$4.0	\$3.5	\$4.5	\$56.2
BIF Fund Interest	Build Indiana Fund	\$115.2	\$0.0	\$0.0	\$0.0	\$115.2
BUILD INDIANA FUND						\$4,244.5
		T 4==0=	****	****	ا م د د د د	******
Riverboat Wagering Tax	Property Tax Rep Fund	\$758.7	\$424.6	\$452.5	\$486.3	\$2,122.1
Riverboat Wagering Tax	General Fund	\$33.0	\$0.0	\$0.0	\$0.0	\$33.0
PTRF/GF						\$2,155.1
Lottery Profits	Teacher's Retirement Fund	\$432.6	\$30.0	\$30.0	\$30.0	\$522.6
Lottery Profits	Help America Vote Fund	\$1.8	\$0.0	\$0.0	\$0.0	\$1.8
Riverboat Wagering Tax	Gaming Commission Adm.	\$24.9	\$2.3	\$2.4	\$2.5	\$32.2
Pari Mutuel Wagering Tax	Horse Racing Commission Adm.	\$13.9	\$1.8	\$0.0	\$4.2	\$19.9
Pari Mutuel Wagering Tax	Purdue Veterinary School	\$1.5	\$0.2	\$0.2	\$0.2	\$2.0
Charity Gaming Tax	DOR/IGC Adm.	\$10.8	\$1.3	\$2.1	\$1.8	\$16.0
Riverboat Admissions Tax	State Units	\$230.3	\$24.3	\$24.5	\$24.8	\$303.9
Parimutuel Admissions Tax	General Fund	\$0.2	\$0.0	\$0.0	\$0.0	\$0.2
Parimutuel Satellite Facility Tax	Livestock Ind Promotion Fund	\$2.4	\$0.3	\$0.4	\$0.3	\$3.4
Parimutuel Satellite Facility Tax	State Fair Commission	\$2.4	\$0.3	\$0.4	\$0.3	\$3.4
OTHER STATE FUNDS				•		\$905.3
		1			1	
Lottery Profits	Local Police/Fire Pension	\$246.3	\$30.0	\$30.0	\$30.0	\$336.3
Riverboat Wagering Tax	Local Sharing (Non Casino Co.)	\$33.0	\$33.0	\$33.0	\$33.0	\$132.0
Riverboat Wagering Tax	Local Distribution (with Casinos)	\$617.0	\$95.0	\$95.0	\$103.1	\$910.2
Riverboat Wagering Tax	Admissions Tax Hold Harmless	\$31.1	\$46.2	\$45.1	\$44.3	\$166.6
Riverboat Admissions Tax	Local Units	\$536.5	\$56.2	\$56.8	\$58.0	\$707.6
Parimutuel Admissions Tax	Local Units with Horse Tracks	\$0.2	\$0.0	\$0.0	\$0.0	\$0.2
LOCAL DISTRIBUTION		¥0.2	40.0	Ψ0.0	40.0	\$2,252.7
						, -,, ,

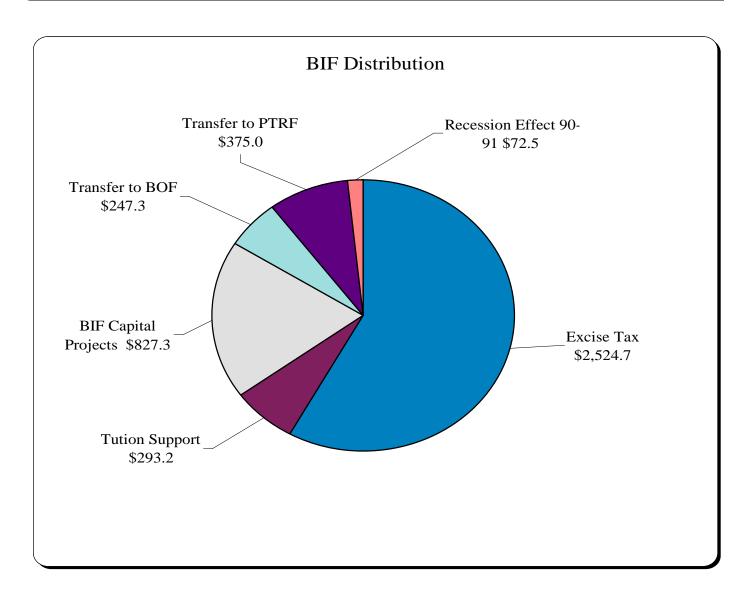
Local units also receive money deposited in Build Indiana Fund through motor vehicle excise tax replacement and other local capital projects. The Build Indiana Fund also received a transfer of \$135.1 million from the Property Tax Replacement Fund in FY 2003 to meet motor vehicle excise tax replacement obligations. From 1989 thorugh June 2007 the Build Indiana Fund has received \$4.380 billion in lottery and gaming revenues and transfers.

\$9,557.6

TOTAL LOTTERY AND GAMING REVENUES TO STATE & LOCAL UNITS



DETAIL DISTRIBUTIONS FROM BIF:					
Distributions from Build Indiana Fund for FY 2007 an	d cumulative sind	e FY 1989			
in \$ mil	Up to				
Build Indiana Fund Distributions	<u>2004</u>	<u>2005</u>	<u> 2006</u>	<u>2007</u>	TOTAL
<u>Fund</u>					
Excise Tax Replacement Distribution	\$1,816.1	\$236.2	\$236.2	\$236.2	\$2,524.7
Supplemental Tuition Support	\$293.2				\$293.2
Build Indiana Fund State & Local Projects	\$806.3	\$11.0	\$5.2	\$4.8	\$827.3
Board of Finance Transfer to the General Fund	\$247.3				\$247.3
Property Tax Replacement Fund Transfer	\$375.0				\$375.0
(Revenue Lost to the Recession of 90-91)	\$72.5				\$72.5
TOTAL BUILD INDIANA FUND DISTRIBUTION					\$4,340.0



The highest priority from Build Indiana Fund distribution is for motor vehicle excise tax replacement. IC 4-30-17-3.5 as amended by P.L.186-2002 requires transfers from the Build Indiana Fund to the Motor Vehicle Excise Tax Replacement Account for allocation to the counties based on each county's share of motor vehicle registrations. P.L. 260-1997 guarantees that if funds in the Build Indiana Fund are insufficient to make the distributions to the Motor Vehicle Excise Tax Replacement Account, the General Fund will

make up the shortfall. Any surplus remaining in the Build Indiana Fund after the distributions to the Motor Vehicle Excise Tax Replacement Account may be distributed for state and local capital projects and other appropriations specified by the General Assembly.

For FY 2007, the funds remaining after the distribution for motor vehicle excise tax replacement were appropriated to fund the Indiana Technology Fund and other local and state projects. Of the total \$4.380 billion in lottery and gaming revenues and transfers received by the Build Indiana Fund since 1989, \$4.340 billion has been distributed as described in this report. With the exception of an unappropriated balance of \$28.6 million, the balance has been committed and will be distributed on an ongoing basis in accordance with the applicable law. The other lottery and gaming revenues received by the state were deposited in state funds as illustrated above.

Figure 2a & 2b (pages 13 through 15) illustrate the disposition of lottery and gaming revenues in FY 2007 and cumulative since 1989. Figures 3, 4, & 5 (pages 16 through 18) illustrate the riverboat admissions and wagering tax distribution plan. Table1 (page 19) summarizes the distribution of funds from the Build Indiana Fund for all purposes for FY 2007 and shows cumulative distributions since FY 1989. Table 2 (pages 20 through 29) details certain FY 2007 distributions on county-by-county basis and shows cumulative distributions since FY 1989. Table 3, 4, 5, & 6 (pages 40 through 43) provide the detail of state and local distributions of the riverboat admissions and wagering taxes.

Historical Expenditure Detail

1. Excise Tax Relief: The 1990 Lottery Act amendments reduced automobile excise taxes, effective January 1, 1991. The 1991 Budget Act, however, suspended the excise tax cut program effective December 31, 1991, after being in effect for one year. The replacement mechanism was instead used to calculate the amount that would be used for tuition support (see following note on Tuition Support). Four years later, P.L. 25-1995 reduced automobile excise tax rates by a maximum of 50% over six years. Funding to replace most, but not all, of the lost revenue was appropriated from the Lottery and Gaming Surplus Account.

In 1996, P.L. 26-1996 accelerated the automobile excise tax rate reduction, thereby implementing the entire rate cut (50% maximum) in CY 1996. The revenue required to fund this acceleration was appropriated from the State General Fund.

In 1997, P.L. 260-1997 increased the amount of funding from the Lottery and Gaming Surplus Account to replace most, but not all, of the revenue lost due to the rate reduction implemented in CY 1996. The total amount of funding from this account equals: \$139.5 million for CY 1996, \$155 million for CY 1997, \$180 million for CY 1998, \$206 million for CY 1999, \$233 million for CY 2000, and \$236.2 million for CY 2001 and each year thereafter. P.L. 186-2002 eliminated the Lottery and Gaming Surplus Account within the Build Indiana Fund and required the \$236.2 million distribution for each calendar year to continue from the Build Indiana Fund.

2. Tuition Support: The 1991 Budget Act suspended the motor vehicle excise tax relief program enacted in 1990 and instead dedicated the same amount of Hoosier Lottery profits that would have been utilized for excise tax relief to provide financial support for local schools. The 1991 Budget Act provided that these funds would be used to provide supplemental grants to each school corporation in the State in CY 1992 and CY 1993. The 1993 Budget Act provided these funds would be distributed as a part of the regular tuition support distribution in CY 1994 and CY 1995. The use of lottery revenue for tuition support was discontinued on June 30, 1995. For purposes of the county-by-county detail in *Table 2*, if a

school corporation serves residents in more than one county, the amount of tuition support is shown only for the county of budget review.

- 3. Teachers' Retirement Fund: The 1989 Lottery Act provided for annual appropriations of Hoosier Lottery Profits to help offset the unfunded liability in the Indiana Teachers' Retirement Fund. The 1991 and 1993 Budget Acts redirected these appropriations to pay current teacher pensions in fiscal years 1992 through 1995. Beginning in FY 1996, the state deposits a portion of lottery revenue into the Pension Stabilization Fund. The Pension Stabilization Fund is designed to address unfunded liabilities in the Teacher's Retirement Fund pre-1996 account. Because teacher pension payments are an obligation of the state and not local school corporations, it is not possible to allocate these lottery revenues by county. However, residents of each county benefit from this distribution. Current law requires a quarterly transfer from lottery profits to the Pension Stabilization Fund of \$7.5 million, resulting in a \$30.0 million transfer each fiscal year. The transfer occurs before surplus lottery profits are transferred to the Build Indiana Fund. P.L 224- 2003 required the FY 2004 and FY 2005 appropriations to be used to reduce the employer contribution rate that school corporations would otherwise pay to the Teacher's Retirement Fund for teachers covered by the 1996 account. The Teacher's Retirement Pension Stabilization Fund pre-1996 account received the appropriation in FY 2006 and FY 2007.
- **4. Police and Fire Pensions:** The 1989 Lottery Act provided that annually, \$ 10.0 million of Hoosier lottery profits would be used to offset the police and fire pension liabilities of cities and towns in Indiana. P.L. 273-1999 increased the transfer to police and fire pensions to \$30.0 million annually. The funds are distributed to individual communities each year in accordance with actuarial principles. Because police and fire pension payments are the responsibility of cities and towns, it is possible to calculate the benefit to each community of these distributions. The amount of police and fire pension relief, if any, shown in *Table 2* is the amount distributed from the Pension Relief Fund to the police and fire retirement accounts of communities in each county listed through June 30, 2007. As with the transfer to the Teachers' Retirement Fund, the transfer occurs before surplus lottery profits are transferred to the Build Indiana Fund.
- **5. Economic Development Grants:** The 1990 Lottery Act amendments established the Job Creation and Economic Development (JCED) Account within the Build Indiana Fund for the purpose of supporting certain major economic development projects. A total of \$30.0 million of Hoosier Lottery profits was transferred to the JCED Account for this purpose, all of which has been distributed or obligated. The amount of economic development grants, if any, shown in *Table 2* is the amount of Hoosier Lottery profits committed by the state with respect to a specific project from the JCED Account and reviewed by the State Budget Committee.
- 6. Local Projects: The 1989 Lottery Act established the Build Indiana Fund, and the 1989 Budget Act appropriated \$86.2 million from the Build Indiana Fund for specific capital and construction projects. In 1990, the State and Local Projects Account was established within the Build Indiana Fund and an additional \$5.7 million was appropriated from this account for additional capital and construction projects. Further capital and construction project appropriation were made in 1991 (\$99.5 million), 1995 (\$46.3 million), 1997 (\$57.7 million), 1999 (\$99 million), and 2001 (\$87.6 million). In addition to being appropriated, funding of state and local capital projects must be approved by the State Budget Committee. On March 20, 2002 the Governor officially froze all state and local projects, which had previously not been approved. \$63.8 million of Build Indiana Fund local project appropriated monies were transferred to the state general fund. There were no appropriations for local projects in FY 2006. The amount of Build Indiana Fund local projects shown on *Table 2* represents amounts that have been previously approved and were disbursed in FY 2007. P.L. 186-2002 eliminated the State and Local Projects Account within the Build Indiana Fund and required the distribution for the approved project to be made from the Build Indiana Fund.

- 7. Indiana Technology Fund: P.L 340-1995 created the Indiana Technology Fund and appropriated \$20.0 million in FY 1996 and \$20.0 million in FY 1997 from the Lottery and Gaming Surplus Account to the Indiana Technology Fund. These funds helped schools and local libraries connect to the Internet and expand their technology capabilities. P.L. 260-1997(ss) appropriated \$44.0 million for the FY 1998- FY 1999 biennium, P.L. 273-1999 appropriated \$76.0 million for the FY 2000- FY 2001 biennium, and P.L. 291-2001 appropriated \$52.5 million for the FY 2002- FY 2003 biennium. The FY 2002- FY 2003 appropriation provided for the following:
 - \$6.0 million to the State Library and historical board for library technology projects including the INSPIRE project;
 - \$4.0 million to the Intelenet Commission to provide school corporations with Internet connections and related equipment;
 - \$40.0 million for technology plan grants for school corporations;
 - \$2.5 million to teach school children about technical scientific instruments.

In April of 2002, the State Board of Finance transferred \$47.5 million of the \$52.5 million appropriation to the General Fund as part of the Governor's Deficit Management Plan. For the FY 2004- FY 2005 biennium P.L 224-2003 appropriated \$7.0 million for School and Library Internet Connection and \$2.5 million for the INSPIRE project. P.L 246-2005 appropriated \$4.75 million for FY 2006 and \$4.75 million for FY 2007 for these projects. Actual distributions to the local entities in FY 2007 are reflected in *Table 1 and Table 2*. Disbursements to schools and school corporations are shown based on the county in which the school or school corporation's central office is located.

- 21st Century Research and Technology Fund: P.L. 273-1999 and P.L. 190-1999 established the Indiana 21st Century Research and Technology Fund, which provides grants and loans to support economic development. These projects include increasing the capacity of Indiana institutions of higher education, Indiana businesses, and Indiana nonprofit corporations to compete successfully for federal and private research funding. They also are intended to stimulate the transfer of research and technology into marketable products and to assist in diversifying Indiana's economy by focusing investment in biomedical research and biotechnology, information technology, and other high technology industry. The General Assembly appropriated \$50 million for the FY 2000- FY 2001 biennium and \$50 million for the FY 2002- FY 2003 biennium. During FY 2002 the Budget Committee completed the approval for \$50 million appropriated for FY 2000- FY 2001 biennium. In FY 2002 administrative cost up to \$700,000 were approved and distributed from the 2001 appropriation. In total the 21st Century Research and Technology Fund has received disbursement amounting to \$50.7 million during FY1999- FY 2004. In April of 2002, the FY 2002- FY 2003 appropriation of \$49.3 million was transferred, by the State Board of Finance, to the General Fund as part of the Governor's Deficit Management Plan. Subsequently, P.L 192-2002 cancelled the FY 2002- FY 2003 appropriation and instead appropriated \$15 million for FY 2003 and \$15 million for FY 2004 from the General Fund. The \$15 million appropriated for FY 2004 was cancelled and P.L 246-2005 appropriated \$75.0 million for the FY 2005-FY 2006 biennium from the "Tobacco Master Settlement Agreement."
- 9. Digital Television Conversion for Indiana Public Television Stations: P.L. 272-1999 established a \$20 million appropriation for the 2000-2001 biennium to provide digital conversion grants to public television stations. \$4 million of the appropriation was transferred to the General Fund under 2002 Governor's Deficit Management Plan. \$16 Million was distributed between FY 2000 and FY 2003. Subsequently, the budget committee approved \$1.8 million in FY 2004 which was distributed in FY 2004 and FY 2005.

- **10. Indiana University-Proton Therapy:** P.L. 273-1999 appropriated \$10.0 million for the FY 2001- FY 2002 biennium for Indiana University's Proton Therapy Center. The Center provides precise radiation treatment for certain cancers.
- 11. Local Road and Street Account Distribution: P.L. 340-1996 appropriated \$30.0 million in FY 1996 and FY 1997 from the Lottery and Gaming Surplus Account for local roads and streets. It provided for the distribution of the appropriation in the same manner as the regular Motor Vehicle Highway Fund distribution to the Local Road and Street Account.
- 12. Purdue University Nanotechnology: P.L. 291-2001 appropriated \$5.0 million for the FY 2002 FY 2003 biennium for construction of the Purdue University Nanotechnology building. In April of 2002, the \$5.0 million appropriated was transferred, by the State Board of Finance, to the General Fund as part of the Governor's Deficit Management Plan. In FY 2005 the Budget Committee approved the appropriated amount for the program. The program received \$5.0 million in April of 2005 from the Build Indiana Fund.
- 13. Higher Education Technology: P.L. 291-2001 appropriated \$58.0 million for the FY 2002-FY 2003 biennium for higher education technology projects. In April of 2002, \$29.0 million of this appropriation was transferred, by the State Board of Finance, to the General Fund as part of the Governor's Deficit Management Plan. P.L. 178-2002 specified that the remaining \$29.0 million be used in FY 2003 to offset a \$29.0 million reduction in university operating appropriations.
- 14. Property Tax Replacement Fund Transfers: P.L. 291-2001 specified that \$200.0 million be transferred from the Lottery and Gaming Surplus Account to the Property Tax Replacement Fund during FY 2002. In FY 2003 another \$175.0 million was transferred from Lottery and Gaming Surplus Account to the Property Tax Replacement Fund. The Fund also receives excess revenue from riverboat wagering taxes. In FY 2007, \$486.3 million was deposited in the Property Tax Replacement Fund from the riverboat wagering tax revenue. The fund received a total of \$ 2122.1 million in excess riverboat wagering taxes between FY 2003 and FY 2007.
- **15. Unallocated Portions of Approved Funds:** Certain category funds are approved by the Budget Committee prior to their allocation to specific projects or are not attributed to certain counties. These unallocated amounts are shown among the "amounts not yet allocated" at the end of *Table2*.

Riverboat Admissions and Wagering Tax Distributions

Table 3 summarizes the total riverboat admissions and wagering tax distributions for FY 2007 and the cumulative amount since FY 1996. Table 4 and 5 present these distributions as received by specific state and local units. Table 4 shows the distribution of riverboat admissions tax to local units in FY 2007 and cumulative from FY 1996. The \$3 tax is imposed on the patrons of the riverboats. The riverboat license holder collects and remits the tax to the Department of Revenue. The admission tax monies are deposited in the state General Fund and distributed quarterly as follows.

- 1. For riverboats in Dearborn, Harrison, La Porte, Ohio, Switzerland and Vanderburgh Counties:
 - \$1.00 to the "home dock" city or county in which boat is docked
 - \$1.00 to the county in which boat is docked
 - \$0.10 to the county convention and visitor bureau or promotion fund

\$0.15 to the State Fair Commission

\$0.10 to the Division of Mental Health and Addiction

\$0.65 to the Indiana Horse Racing Commission

2. For riverboats in Lake County:

\$1.00 to the "home dock" city or county in which boat is docked

\$1.00 to the county in which boat is docked

\$0.09 to the county convention and visitor bureau or promotion fund (capped at 90% of FY 2002 level)

\$0.10 to the N.W Indiana Law Enforcement Training Center

(capped at 10% of the FY2002 level provided to the Convention Bureau)

\$0.15 to the State Fair Commission

\$0.10 to the Division of Mental Health and Addiction

\$0.65 to the Indiana Horse Racing Commission

P.L. 192-2002(ss) capped the above distributions at the amounts received during FY 2002. Any shortfall in distributions has to be met through distributions from riverboat wagering tax revenues deposited in the Property Tax Replacement Fund. Any distributions made from the Property Tax Replacement Fund are to be made by September 15 of the succeeding fiscal year.

P.L 92-2003 eliminated the Patoka Lake riverboat license and provisions relating to that license and authorized a riverboat in Orange County. The admissions tax distribution cap and guarantee that apply to the other riverboats do not apply to the Orange County casino.

Admissions tax revenues from the Orange County casino were distributed as follows in FY2007:

25% to Orange County

16% divided equally between French Lick and West Baden Springs

9% to the Historic Hotel Preservation Commission

25% to the West Baden Historic Hotel Preservation and Maintenance Fund

25% to the Indiana Economic Development Corporation

P.L 234-2007 changed the Orange County casino admissions tax revenue distribution effective July 1, 2007. *Figure 5* provides the new distribution plan.

Table 5 displays the riverboat wagering tax distributions to local units in FY 2007 and on a cumulative basis since FY 1996. The tax is paid by an organization that holds an owner's license for riverboat gambling operations. Beginning July 1, 2002 the tax is paid on (1) 22.5% of adjusted gross receipts if the riverboat does not implement flexible scheduling; or (2) the riverboat is subject to graduated tax rates presented in the table below if the riverboat implements flexible scheduling.

Taxable AGR Increment	Tax Rate on AGR
Earned July 1 to June 30	Increment
\$25M and under	15%
Over \$25M up to \$50M	20%
Over \$50M up to \$75M	25%
Over \$75M up to \$150M	30%
Over \$ 150M	35%

Effective July 1, 2007, P.L 233-2007 increased the wagering tax rate on AGR above \$600 million to 40% of the incremental AGR. It also authorizes Indiana horse track owners to install up to 2000 slot machines on their premises. These changes did not impact FY 2007 revenues and distributions.

Department of Revenue deposits the riverboat wagering tax revenue into the state Gaming Fund. The funds are first appropriated to the Indiana Gaming Commission for administrative expenses. The first \$33.0 million of the remaining tax revenue is set aside for local revenue sharing. Revenue sharing money is distributed on a per capita basis to local units in counties that do not contain a riverboat casino. After the set aside of revenue sharing, 25% of the tax remitted by a riverboat is distributed as follows:

In counties contiguous to Lake Michigan and counties along the Ohio River in which the riverboat is docked in the largest city in the county, funds are distributed to the city designated as the home dock. In counties along the Ohio River in which the riverboat is not docked in the largest city in the county, the funds are distributed to the county in which the boat is docked.

P.L. 192-2002 (ss) amended the existing riverboat admission and wagering tax structure and established a new system of revenue distribution that requires the amount that exceeds a city or county's FY 2002 distribution to be deposited in the Property Tax Replacement Fund.

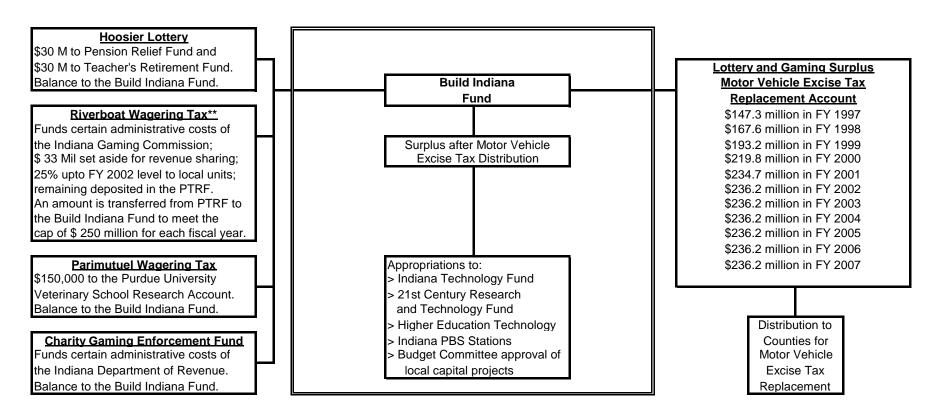
Wagering tax revenue from Orange County casino authorized under P.L. 92-2003 is distributed as follows:

10% to Orange County10% divided equally between French Lick and West Baden Springs5% to the Historic Hotel Preservation Commission37.5% to the West Baden Historic Hotel Preservation and Maintenance Fund37.5% to the Property Tax Replacement Fund

If the balance in the West Baden Historic Hotel Preservation and Maintenance Fund exceeds \$20.0 million, the remaining revenue must be distributed to the Property Tax Replacement Fund. P.L 234-2007 changed the Orange County casino wagering tax revenue distribution effective July 1, 2007. *Figure 5* provides the new distribution plan.

Statutory References: The 1989 Lottery Act is P.L. 341-1989(ss), signed May 9, 1989. The 1989 Budget Act is P.L. 357-1989(ss), signed May 9, 1989. The 1990 Lottery Amendments are P.L. 33-1990, signed March 20, 1990. The 1990 Budget Amendments are P.L. 185-1990, signed March 20, 1990. The 1991 Budget Act is P.L. 240-1991 (ss2), signed June 14, 1991. The 1993 Budget Act is P.L. 277-1993(ss), passed over veto June 30, 1993, and is supplemented by P.L. 278-1993(ss), signed June 30, 1993. P.L. 25-1995, signed May 1, 1995. P.L. 26-1996, signed February 22, 1996. The 1999 Budget Act is P.L. 273-1999, signed May 13, 1999. The 2001 Budget Act is P.L. 291-2001, which passed into law without the Governor's signature. The 2002 special session deficit management and tax-restructuring act is P.L. 192-2002 (ss), which was signed July 1, 2002. The 2003 Budget Act is P.L 224-2003, signed May 8, 2003. The 2005 Budget Act P.L 246-2005, signed May 13, 2005. P.L 91-2006 signed March 20, 2006. P.L 233 & 234-2007 signed May 11, 2007.

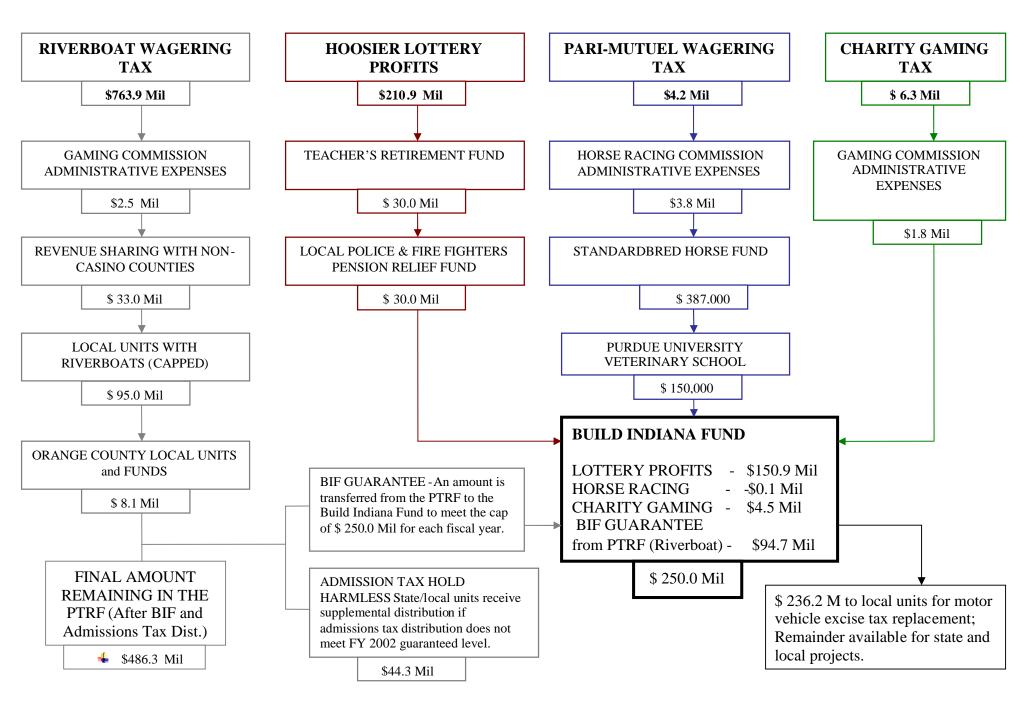
Figure 1
BUILD INDIANA FUND
Sources and Uses *



^{*} Please refer to Figure 2a & 2b for disposition of lottery and gaming revenues.

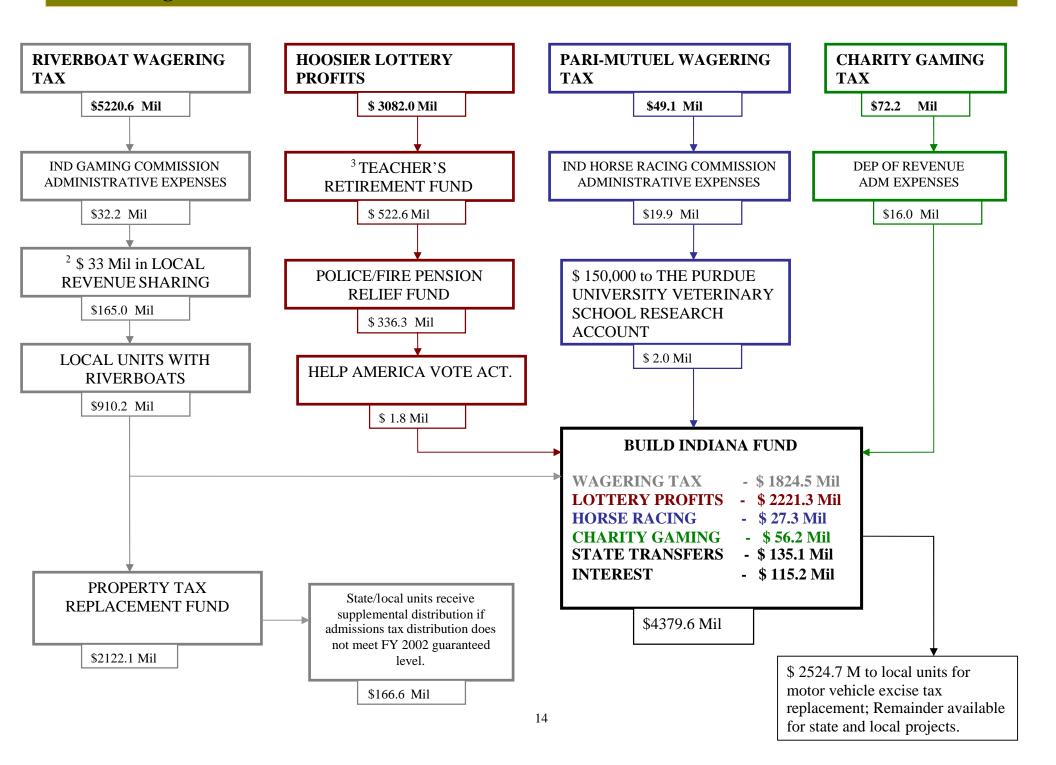
^{**} Please refer to Figure 3 & 4 & 5 for Riverboat Admissions Tax and Riverboat Wagering Tax distribution details.

Fig 2a: FY 2007 DISPOSITION OF LOTTERY AND GAMING REVENUES



⁴ Admission Tax Hold Harmless revenues include \$6.5 Mil withheld from local units receiving admissions tax for homestead income tax credits provided in 2001-03.

¹Fig 2b: DISPOSITION OF LOTTERY AND GAMING REVENUES FY1989-FY2007



Listed below are other gaming taxes.

TAX TYPE	DISTRIBUTION	TOTAL DIST. SINCE START of OPERATIONS
RIVERBOAT ADMISSIONS TAX	\$3 per patron (\$4 for Orange County Casino) collected and remitted by the licensee. The revenue is distributed to local and state units.	\$ 1011.5 Mil*
PARI-MUTUEL ADMISSIONS TAX	\$0.20 per person on paid admission to a horse track or satellite facility. 50% to General Fund and 50% in equal share to city and county in which the facility is located.	\$0.3 Mil
PARIMUTUEL SATELLITE FACILITY TAX	0.5% of total wager made in a satellite facility. 50% to livestock industry promotion and development fund, and 50% to state fair commission.	\$ 6.8 Mil

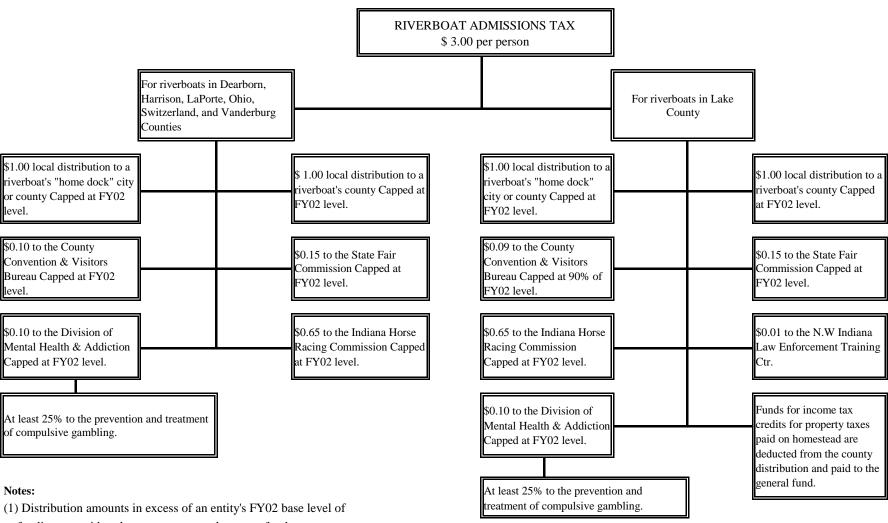
^{*} Riverboat Admissions tax do not include the supplemental distribution made from wagering tax deposited in state PTRF. This amount is included in the wagering tax revenue distribution in the chart.

¹ The chart above illustrates the historical total distribution of lottery and gaming revenues since the inception of each activity. The top most box of each type of activity represents the total revenue distributed through FY 2007. The corresponding flowchart presents the amount of revenue distributed to various accounts. Build Indiana Fund which receives most of the residual lottery and gaming revenues also received state transfers and interest revenues.

² Under P.L 224-2003, the FY 2003 amount of \$33 Mil was not distributed as local revenue sharing but was transferred to the state General Fund on June 30, 2003.

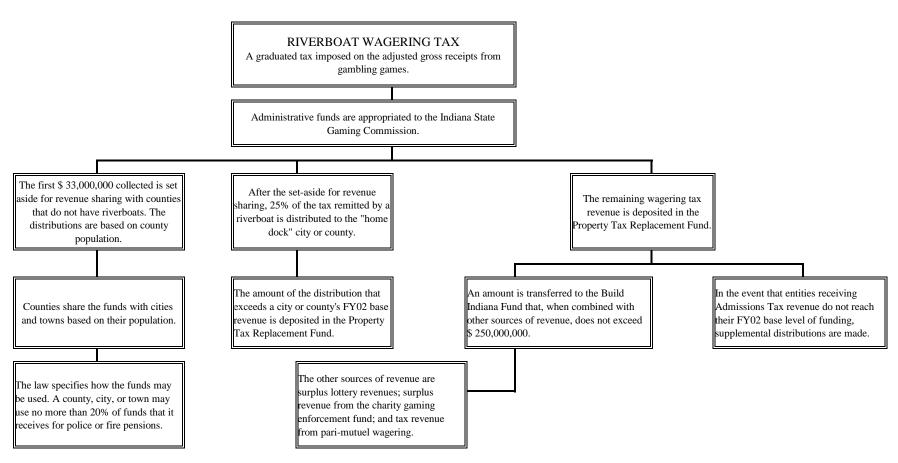
³ P.L. 224-2003 required the FY04 & FY05 \$30.0 mil to TRF to be used to reduce employer contribution of school corporations to TRF.

Figure 3
RIVERBOAT ADMISSIONS TAX DISTRIBUTIONS
Fiscal Year 2007



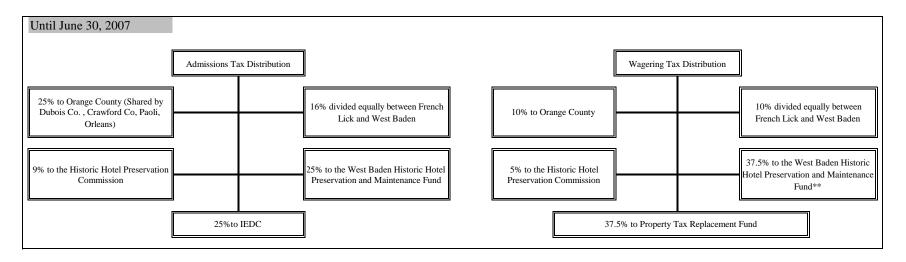
- funding are paid to the property tax replacement fund.
- (2) This chart does not show the distributions established for the Orange County riverboat. Please see figure 5.

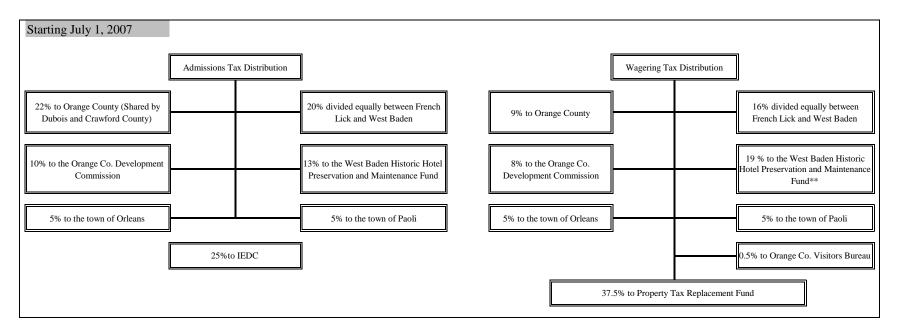
Figure 4
RIVERBOAT WAGERING TAX DISTRIBUTIONS
Fiscal Year 2007



Notes: This chart does not show the distributions established for Orange County riverboat. Please see figure 5.

Figure 5 ORANGE COUNTY CASINO TAX DISTRIBUTIONS*





- * French Lick Resort Casino started operations in Orange County in November 2006.
- ** Once the balance in the fund exceeds \$20 M, this revenue must be distributed to the Property Tax Replacement Fund.

Table 1 Distribution of

Build Indiana Fund

Fiscal Year 2007

and Cumulative: FY 1989 through FY 2007 by Expenditure/Distribution Category

in Dollars	Fiscal Year 2007	Cumulative Total Fiscal Years 1989 - 2007
State Totals by Expenditure/Distribution Category		
Excise Tax Reduction	236,212,440	2,524,785,644
Supplemental Tuition Support		293,207,699
City and Town Police and Fire Pensions	30,000,000	336,332,833
Job Creation and Economic Development		30,000,000
Build Indiana Fund Local Projects	27,034	407,973,367
Local Road and Street Account Distribution		60,000,000
Indiana Technology Fund	4,750,000	182,924,295
Teachers' Retirement Fund pre-1996 Account	30,000,000	462,600,963
Teachers' Retirement Fund 1996 Account		60,000,000
21st Century Research and Techonology Fund		50,699,998
Digital Television Conversion for Indiana PBS Stations		17,879,380
Little Calumet River Basin Commission		3,000,000
Indiana University Proton Therapy		10,000,000
Purdue University-Nonotechnology		5,000,000
Higher Education Technology		29,000,000
Department of Natural Resources State Projects		1,900,000
Indiana Department of Transportation Projects		6,156,833
Stream Pollution Control Grants		22,800,000
Board of Finance Transfer to the General Fund		247,304,622
Property Tax Replacement Fund Transfer		375,000,000
1992-1993 Biennium Appropriations to the Highway Constructions Ac.		72,500,000
Grand Total - Build Indiana Fund Distributions	300,989,474	5,199,065,634

Table 2 Distribution of Build Indiana Fund Fiscal Year 2007 and Cumulative: FY 1989 through FY 2007 by County

Co. No. County Name	Fiscal Year 2007	Cumulative Total Fiscal Years 1989 - 2007
1 Adams	2007	1707 2007
Excise Tax Reduction	885,595	10,275,815
Supplemental Tuition Support	863,373	1,544,370
City and Town Police and Fire Pensions	46,606	562,462
Build Indiana Fund Local Projects	10,000	2,012,831
Local Road and Street Account Distribution		299,509
Indiana Technology Fund	40,092	1,160,482
Total	972,293	15,855,469
2 Allen		
Excise Tax Reduction	12,243,543	137,378,821
Supplemental Tuition Support		13,905,752
City and Town Police and Fire Pensions	1,702,691	20,305,387
Build Indiana Fund Local Projects		17,722,238
Local Road and Street Account Distribution		3,484,576
Indiana Technology Fund	34,227	5,317,715
Total	13,980,461	198,114,488
3 Bartholomew		
Excise Tax Reduction	3,364,172	32,290,873
Supplemental Tuition Support	5,55 1,172	3,277,832
City and Town Police and Fire Pensions	371,538	3,414,909
Job Creation and Economic Development	,	2,266,667
Build Indiana Fund Local Projects		7,324,741
Local Road and Street Account Distribution		755,581
Indiana Technology Fund	25,151	1,609,626
Total	3,760,861	50,940,229
4 Benton		
Excise Tax Reduction	304,358	3,621,682
Supplemental Tuition Support	304,330	606,985
City and Town Police and Fire Pensions		000,703
Build Indiana Fund Local Projects		924,850
Local Road and Street Account Distribution		96,453
Indiana Technology Fund	10,916	515,722
Total	315,275	5,765,692

5 Blackford		
Excise Tax Reduction	433,509	4,844,687
Supplemental Tuition Support		812,813
City and Town Police and Fire Pensions	17,774	296,286
Build Indiana Fund Local Projects		1,998,850
Local Road and Street Account Distribution		148,169
Indiana Technology Fund	10,039	389,524
Total	461,323	8,490,329
6 Boone		
Excise Tax Reduction	2,636,960	25,940,114
Supplemental Tuition Support	2,030,700	2,161,371
City and Town Police and Fire Pensions	40,098	533,336
Build Indiana Fund Local Projects	40,070	2,778,109
Local Road and Street Account Distribution		459,104
Indiana Technology Fund	36,756	1,421,851
Total	2,713,814	33,293,884
10141	2,713,014	33,273,004
7 Brown		
Excise Tax Reduction	593,688	6,507,629
Supplemental Tuition Support		740,722
City and Town Police and Fire Pensions		0
Build Indiana Fund Local Projects		1,159,004
Local Road and Street Account Distribution		156,800
Indiana Technology Fund	9,763	473,827
Total	603,451	9,037,981
8 Carroll		
Excise Tax Reduction	772,171	8,620,496
Supplemental Tuition Support		868,712
City and Town Police and Fire Pensions	3,432	55,049
Build Indiana Fund Local Projects		702,161
Local Road and Street Account Distribution		197,670
Indiana Technology Fund	14,121	587,713
Total	789,724	11,031,801
0. Care		
9 Cass Excise Tax Reduction	1,303,102	15,122,576
Supplemental Tuition Support	1,303,102	2,260,380
City and Town Police and Fire Pensions	146,615	1,936,873
Build Indiana Fund Local Projects	7,112	3,288,510
Local Road and Street Account Distribution	1,112	396,142
Indiana Technology Fund	26,870	1,073,835
Mabash River Heritage	20,870	243,877
Total	1,483,699	24,322,194
Ividi	1,403,099	24,322,194

10 Clark		
Excise Tax Reduction	3,434,074	38,298,685
Supplemental Tuition Support		4,914,248
City and Town Police and Fire Pensions	375,665	3,335,708
Build Indiana Fund Local Projects		9,374,127
Local Road and Street Account Distribution		949,229
Indiana Technology Fund	62,138	2,137,805
Total	3,871,878	59,009,803
11 Clay		
Excise Tax Reduction	921,971	9,736,946
Supplemental Tuition Support		1,515,188
City and Town Police and Fire Pensions	49,869	463,448
Build Indiana Fund Local Projects		1,697,778
Local Road and Street Account Distribution		256,535
Indiana Technology Fund	12,700	757,939
Total	984,540	14,427,834
40.000		
12 Clinton	1 126 224	12.020.270
Excise Tax Reduction	1,136,224	12,829,278
Supplemental Tuition Support	160 657	1,993,146
City and Town Police and Fire Pensions	169,657	1,962,372
Build Indiana Fund Local Projects		1,730,231
Local Road and Street Account Distribution Indiana Technology Fund	32,197	325,726 1,187,647
Total	1,338,078	20,028,400
Total	1,336,076	20,028,400
13 Crawford		
Excise Tax Reduction	288,833	3,052,933
Supplemental Tuition Support		617,386
City and Town Police and Fire Pensions		0
Build Indiana Fund Local Projects		1,415,324
Local Road and Street Account Distribution		100,059
Indiana Technology Fund	12,449	577,301
Total	301,282	5,763,003
14 Daviess		
Excise Tax Reduction	987,322	9,703,293
Supplemental Tuition Support	701,322	1,350,582
City and Town Police and Fire Pensions	45,145	540,822
Build Indiana Fund Local Projects	,	1,939,070
Local Road and Street Account Distribution		244,935
Indiana Technology Fund	24,394	785,062
Total	1,056,861	14,563,764

15 Dearborn		
Excise Tax Reduction	1,881,726	19,498,853
Supplemental Tuition Support		2,562,385
City and Town Police and Fire Pensions	19,264	318,077
Build Indiana Fund Local Projects		1,422,109
Local Road and Street Account Distribution		451,055
Indiana Technology Fund	39,657	1,698,485
Total	1,940,648	25,950,964
16 Decatur		
Excise Tax Reduction	886,238	9,742,890
Supplemental Tuition Support	333,253	1,414,236
City and Town Police and Fire Pensions	36,989	525,288
Build Indiana Fund Local Projects		2,326,311
Local Road and Street Account Distribution		236,036
Indiana Technology Fund	20,297	780,043
Total	943,524	15,024,804
17 De_Kalb		
Excise Tax Reduction	1,460,091	15,815,900
Supplemental Tuition Support	1,400,091	2,151,930
City and Town Police and Fire Pensions	17,600	226,209
Build Indiana Fund Local Projects	17,000	1,744,815
Local Road and Street Account Distribution		411,037
Indiana Technology Fund	45,424	1,535,715
Total	1,523,114	21,885,605
18 Delaware		
Excise Tax Reduction	3,781,362	42,539,800
Supplemental Tuition Support	6 4 T T T T T T T T T T T T T T T T T T	6,006,536
City and Town Police and Fire Pensions	667,529	6,722,132
Build Indiana Fund Local Projects		6,054,088
Local Road and Street Account Distribution	64,815	1,188,054 2,723,587
Indiana Technology Fund Total	4,513,706	65,234,198
10141	4,313,700	03,234,170
19 Dubois		
Excise Tax Reduction	1,761,484	18,243,058
Supplemental Tuition Support		1,955,731
City and Town Police and Fire Pensions	25,175	274,018
Build Indiana Fund Local Projects		6,293,236
Local Road and Street Account Distribution		368,240
Indiana Technology Fund	44,356	1,267,828
Total	1,831,014	28,402,111

20 Elkhart		
Excise Tax Reduction	6,286,363	67,675,116
Supplemental Tuition Support	, ,	7,963,125
City and Town Police and Fire Pensions	729,570	7,361,195
Build Indiana Fund Local Projects		8,694,986
Local Road and Street Account Distribution		1,747,760
Indiana Technology Fund	90,459	4,483,683
Total	7,106,392	97,925,864
21 F4-		
21 Favette Excise Tax Reduction	751,269	9,370,430
Supplemental Tuition Support	731,209	1,546,130
City and Town Police and Fire Pensions	247,735	2,485,776
Build Indiana Fund Local Projects	17,465	2,435,628
Local Road and Street Account Distribution	17,405	270,661
Indiana Technology Fund	24,949	610,272
Total	1,041,418	16,718,897
22 Floyd		
Excise Tax Reduction	2,693,773	29,905,115
Supplemental Tuition Support		3,413,799
City and Town Police and Fire Pensions	843,130	5,572,157
Build Indiana Fund Local Projects		4,141,661
Local Road and Street Account Distribution		704,153
Indiana Technology Fund	24,564	1,381,510
Total	3,561,468	45,118,396
23 Fountain		
Excise Tax Reduction	608,493	6,616,879
Supplemental Tuition Support	000,193	1,035,238
City and Town Police and Fire Pensions	8,978	91,061
Build Indiana Fund Local Projects	-7	1,145,353
Local Road and Street Account Distribution		174,038
Indiana Technology Fund	14,846	546,578
Total	632,318	9,609,147
24 Eventsin		
24 Franklin	204 564	0.200.072
Excise Tax Reduction Supplemental Tuition Support	804,564	8,389,072 988,045
City and Town Police and Fire Pensions		988,043
Build Indiana Fund Local Projects		1,330,000
Local Road and Street Account Distribution		205,143
Indiana Technology Fund	16,447	583,965
Total	821,010	11,496,225
		, . > 3,225

25 Fulton		
Excise Tax Reduction	763,641	8,140,953
Supplemental Tuition Support		857,778
City and Town Police and Fire Pensions	15,034	133,949
Build Indiana Fund Local Projects		1,377,539
Local Road and Street Account Distribution		201,599
Indiana Technology Fund	23,385	689,053
Total	802,061	11,400,871
26 Gibson		
Excise Tax Reduction	1,295,093	13,597,525
Supplemental Tuition Support		1,588,280
City and Town Police and Fire Pensions	65,281	539,683
Build Indiana Fund Local Projects		2,437,421
Local Road and Street Account Distribution		314,453
Indiana Technology Fund	55,855	1,008,998
Total	1,416,229	19,486,360
27 Grant		
Excise Tax Reduction	2,241,076	27,112,533
Supplemental Tuition Support	2,211,070	4,577,783
City and Town Police and Fire Pensions	297,628	4,234,472
Build Indiana Fund Local Projects	277,020	6,509,831
Local Road and Street Account Distribution		775,967
Indiana Technology Fund	65,427	1,950,361
Total	2,604,131	45,160,947
20 G		
28 Greene	1.057.650	11 41 6 60 6
Excise Tax Reduction	1,057,658	11,416,606
Supplemental Tuition Support	22 471	1,961,863 386,283
City and Town Police and Fire Pensions Build Indiana Fund Local Projects	22,471	1,563,302
Local Road and Street Account Distribution		306,033
Indiana Technology Fund	39,674	1,679,822
Total	1,119,802	17,313,909
20.77		
29 Hamilton	11051105	101 151 111
Excise Tax Reduction	14,951,137	131,471,444
Supplemental Tuition Support	154 001	6,261,205
City and Town Police and Fire Pensions	154,081	1,719,795
Build Indiana Fund Local Projects Local Road and Street Account Distribution		2,565,285
	70.754	1,625,835 4,026,135
Indiana Technology Fund Total	79,754 15,184,972	147,669,699
Tual	13,104,972	147,009,099

30 Hancock		
Excise Tax Reduction	3,308,639	32,061,503
Supplemental Tuition Support		2,809,927
City and Town Police and Fire Pensions	34,407	400,164
Build Indiana Fund Local Projects		2,910,064
Local Road and Street Account Distribution		575,438
Indiana Technology Fund	35,303	1,501,965
Total	3,378,348	40,259,061
31 Harrison		
Excise Tax Reduction	1,405,961	14,413,808
Supplemental Tuition Support		1,934,236
Build Indiana Fund Local Projects		1,381,596
Local Road and Street Account Distribution	27.005	345,851
Indiana Technology Fund	37,095	1,345,347
Total	1,443,055	19,420,837
32 Hendricks		
Excise Tax Reduction	6,413,640	58,922,339
Supplemental Tuition Support	0,113,010	4,619,002
City and Town Police and Fire Pensions	64,939	468,485
Job Creation and Economic Development	0.,,,,	3,930,485
Build Indiana Fund Local Projects		3,667,655
Local Road and Street Account Distribution		952,947
Indiana Technology Fund	59,519	2,740,106
Total	6,538,098	75,301,019
33 Henry	1.040.255	24 424 225
Excise Tax Reduction	1,849,375	21,424,325
Supplemental Tuition Support	212.766	2,919,814
City and Town Police and Fire Pensions Build Indiana Fund Local Projects	213,766	2,302,295
Local Road and Street Account Distribution		5,336,639 540,849
	45 292	
Indiana Technology Fund Total	45,382 2,108,523	1,582,877 34,106,799
Totai	2,108,323	34,100,799
34 Howard		
Excise Tax Reduction	3,903,423	44,487,648
Supplemental Tuition Support		4,270,066
City and Town Police and Fire Pensions	722,727	8,922,134
Job Creation and Economic Development		1,800,000
Build Indiana Fund Local Projects		4,338,583
Local Road and Street Account Distribution		915,100
Indiana Technology Fund	53,105	2,076,102
Total	4,679,255	66,809,633

35 Huntington		
Excise Tax Reduction	1,310,818	14,620,144
Supplemental Tuition Support		2,100,520
City and Town Police and Fire Pensions	191,028	2,143,133
Build Indiana Fund Local Projects		2,166,236
Local Road and Street Account Distribution		373,281
Indiana Technology Fund	23,500	996,660
Total	1,525,345	22,399,974
36 Jackson		
Excise Tax Reduction	1,526,219	15,720,944
Supplemental Tuition Support	, ,	2,021,485
City and Town Police and Fire Pensions	102,009	1,065,337
Build Indiana Fund Local Projects		2,381,097
Local Road and Street Account Distribution		397,801
Indiana Technology Fund	34,926	1,306,734
Total	1,663,153	22,893,398
37 Jasper		
Excise Tax Reduction	1,346,076	13,234,173
Supplemental Tuition Support		1,166,268
City and Town Police and Fire Pensions		2,830
Build Indiana Fund Local Projects		2,584,771
Local Road and Street Account Distribution	21.240	287,833
Indiana Technology Fund	21,240	869,579
Total	1,367,316	18,145,453
38 Jay		
Excise Tax Reduction	612,039	6,684,315
Supplemental Tuition Support		1,310,482
City and Town Police and Fire Pensions	24,282	323,202
Build Indiana Fund Local Projects		3,337,620
Local Road and Street Account Distribution		221,516
Indiana Technology Fund	7,908	650,807
Total	644,228	12,527,942
39 Jefferson		
Excise Tax Reduction	1,059,167	11,326,239
Supplemental Tuition Support	, , -	1,548,854
City and Town Police and Fire Pensions	42,486	419,600
Build Indiana Fund Local Projects	•	1,426,048
Local Road and Street Account Distribution		290,948
Indiana Technology Fund	16,031	903,650
Total	1,117,684	15,915,339

40 Jennings		
Excise Tax Reduction	836,943	8,701,491
Supplemental Tuition Support		1,448,874
City and Town Police and Fire Pensions	10,070	154,599
Build Indiana Fund Local Projects		1,668,570
Local Road and Street Account Distribution		237,856
Indiana Technology Fund	16,907	1,124,735
Total	863,920	13,336,125
41 Johnson		
41 Johnson Excise Tax Reduction	6,047,142	58,782,203
Supplemental Tuition Support	0,047,142	5,282,940
City and Town Police and Fire Pensions	127,620	1,078,180
Build Indiana Fund Local Projects	127,020	5,658,191
Local Road and Street Account Distribution		1,075,057
Indiana Technology Fund	83,477	2,776,706
Total	6,258,238	74,653,277
		· · ·
42 <u>Knox</u>	4.200.025	10.054.400
Excise Tax Reduction	1,298,837	13,856,628
Supplemental Tuition Support	140.127	2,024,017
City and Town Police and Fire Pensions	140,127	1,301,079
Build Indiana Fund Local Projects		2,018,755
Local Road and Street Account Distribution Indiana Technology Fund	25,768	371,615 1,268,228
Wabash River Heritage	23,700	295,391
Total	1,464,732	21,135,713
Tour	1,404,732	21,133,713
43 Kosciusko		
Excise Tax Reduction	2,760,273	29,609,661
Supplemental Tuition Support		3,491,066
City and Town Police and Fire Pensions	69,943	655,430
Build Indiana Fund Local Projects		9,791,504
Local Road and Street Account Distribution	44.052	742,974
Indiana Technology Fund	44,953	2,285,896
Total	2,875,169	46,576,531
44 Lagrange		
Excise Tax Reduction	901,444	9,696,323
Supplemental Tuition Support	3,2,1	1,256,041
City and Town Police and Fire Pensions	460,745	1,136,250
Build Indiana Fund Local Projects	,	7,352,372
Local Road and Street Account Distribution		240,204
Indiana Technology Fund	26,078	776,365
Total	1,388,268	20,457,555

45 Lake		
Excise Tax Reduction	17,332,853	183,620,210
Supplemental Tuition Support		29,080,529
City and Town Police and Fire Pensions	4,318,191	45,698,746
Build Indiana Fund Local Projects		36,653,316
Local Road and Street Account Distribution		4,694,735
Indiana Technology Fund	144,664	15,908,289
Total	21,795,707	315,655,825
46 La Porte		
Excise Tax Reduction	4,155,881	45,218,915
Supplemental Tuition Support		5,737,825
City and Town Police and Fire Pensions	141,561	5,489,571
Build Indiana Fund Local Projects		13,576,449
Local Road and Street Account Distribution		1,165,245
Indiana Technology Fund	51,470	2,642,367
Total	4,348,912	73,830,372
47 Lawrence		
Excise Tax Reduction	1,685,897	16,407,318
Supplemental Tuition Support		4,154,805
City and Town Police and Fire Pensions	994,727	2,485,711
Build Indiana Fund Local Projects		2,141,709
Local Road and Street Account Distribution		437,640
Indiana Technology Fund	23,240	1,876,018
Total	2,703,864	27,503,200
48 Madison		
Excise Tax Reduction	4,988,813	58,613,696
Supplemental Tuition Support	1,5 00,010	7,182,410
City and Town Police and Fire Pensions		9,626,516
Build Indiana Fund Local Projects		6,950,539
Local Road and Street Account Distribution		1,400,432
Indiana Technology Fund	84,557	3,486,106
Total	5,073,370	87,259,699
49 Marion		
Excise Tax Reduction	31,349,131	365,252,252
Supplemental Tuition Support		36,075,483
City and Town Police and Fire Pensions	8,919,415	73,261,694
Job Creation and Economic Development		20,200,000
Build Indiana Fund Local Projects		43,929,486
Local Road and Street Account Distribution		9,015,621
Indiana Technology Fund	142,900	14,082,185
Total	40,411,446	561,816,721

50 Marshall		
Excise Tax Reduction	1,685,180	17,491,738
Supplemental Tuition Support		2,728,044
City and Town Police and Fire Pensions	35,368	403,620
Build Indiana Fund Local Projects		3,605,357
Local Road and Street Account Distribution		437,700
Indiana Technology Fund	39,916	1,260,317
Total	1,760,463	25,926,775
51 Martin		
Excise Tax Reduction	351,711	3,572,595
Supplemental Tuition Support	331,711	667,838
City and Town Police and Fire Pensions	2,314	80,104
Build Indiana Fund Local Projects	- ,5 : .	1,457,910
Local Road and Street Account Distribution		99,810
Indiana Technology Fund	17,352	613,874
Total	371,378	6,492,131
52 Miami		
Excise Tax Reduction	1,240,331	13,887,446
Supplemental Tuition Support		2,341,833
City and Town Police and Fire Pensions	149,386	1,646,834
Build Indiana Fund Local Projects		1,171,780
Local Road and Street Account Distribution		352,708
Indiana Technology Fund	27,621	1,606,039
Total	1,417,338	21,006,640
53 Monroe		
Excise Tax Reduction	3,711,646	39,390,510
Supplemental Tuition Support	3,711,010	3,711,526
City and Town Police and Fire Pensions	425,198	3,763,578
Build Indiana Fund Local Projects	,	5,421,195
Local Road and Street Account Distribution		1,006,252
Indiana Technology Fund	17,476	1,570,077
Total	4,154,320	54,863,138
54 Montgomowy		
54 Montgomery Excise Tax Reduction	1 219 721	14,137,012
Excise Tax Reduction Supplemental Tuition Support	1,318,721	14,137,012
City and Town Police and Fire Pensions	110,797	1,305,859
Build Indiana Fund Local Projects	110,797	2,499,023
Local Road and Street Account Distribution		359,012
Indiana Technology Fund	24,711	1,076,765
Total	1,454,229	21,143,469
		==,1 .5, .5)

55 Morgan		
Excise Tax Reduction	2,860,815	29,606,367
Supplemental Tuition Support		3,493,479
City and Town Police and Fire Pensions	37,815	542,256
Build Indiana Fund Local Projects		2,618,383
Local Road and Street Account Distribution		630,692
Indiana Technology Fund	27,936	1,729,345
Total	2,926,566	38,620,521
56 Newton		
Excise Tax Reduction	590,326	6,084,217
Supplemental Tuition Support	,	878,432
City and Town Police and Fire Pensions		0
Build Indiana Fund Local Projects		2,492,988
Local Road and Street Account Distribution		150,822
Indiana Technology Fund	19,124	657,676
Total	609,450	10,264,135
57 Noble		
Excise Tax Reduction	1,497,423	16,180,996
Supplemental Tuition Support		2,324,521
City and Town Police and Fire Pensions	16,200	249,775
Build Indiana Fund Local Projects		3,366,326
Local Road and Street Account Distribution		410,072
Indiana Technology Fund	28,667	1,259,477
Total		23,791,168
58 Ohio		
Excise Tax Reduction	218,626	2,265,549
Supplemental Tuition Support	,	345,335
City and Town Police and Fire Pensions		0
Build Indiana Fund Local Projects		325,067
Local Road and Street Account Distribution		54,612
Indiana Technology Fund	9,270	350,089
Total	227,896	3,340,652
59 Orange		
Excise Tax Reduction	650,114	6,664,778
Supplemental Tuition Support	,	1,105,941
City and Town Police and Fire Pensions		0
Build Indiana Fund Local Projects		1,075,568
Local Road and Street Account Distribution		173,183
Indiana Technology Fund	26,902	897,385
Total	677,016	9,916,855

Excise Tax Reduction	<u>60</u> <u>Owen</u>		
City and Town Police and Fire Pensions 0 Build Indiana Fund Local Projects 1,138,709 Local Road and Street Account Distribution 11,224 815,943 Total 691,398 10,159,208 61 Parke Excise Tax Reduction 556,542 6,054,446 Supplemental Tuition Support 823,801 0 City and Town Police and Fire Pensions 0 895,100 City and Town Police and Fire Pensions 147,344 147,344 147,344 147,344 147,344 147,344 147,344 147,344 148,385 3,661,574 62 Perry Excise Tax Reduction 604,311 6,529,479 3,884 Supplemental Tuition Support 604,311 6,529,479 3,984 124,926 Build Indiana Fund Local Projects 9,984 124,926 3,009,321 3,009,321 3,009,321 3,009,321 3,009,321 3,009,321 3,009,321 3,009,321 3,009,321 3,009,321 3,009,321 3,009,321 3,009,321 3,009,321 3,009,321 3,009,321 3,009,321 3,009,321 3,009,321 </th <th>Excise Tax Reduction</th> <th>680,174</th> <th>7,005,117</th>	Excise Tax Reduction	680,174	7,005,117
Build Indiana Fund Local Projects 1,138,709 Local Road and Street Account Distribution 11,224 815,943 Total 691,398 10,159,208	**		1,012,737
Decay Road and Street Account Distribution Ridiana Technology Fund Ridiana Fund Local Projects Ridiana Fund Local Ridiana Fund Local Projects Ridiana Fund Local Ridiana Fund	•		
Indiana Technology Fund 11,224 815,943 Total 691,398 10,159,208 61 Parke Contract Contract Excise Tax Reduction 556,542 6,054,446 Supplemental Tuition Support 823,801 0 Build Indiana Fund Local Projects 895,100 147,344 Local Road and Street Account Distribution 17,847 740,884 Indiana Technology Fund 17,847 740,884 Total 574,388 8,661,574 Excise Tax Reduction 604,311 6,529,479 Supplemental Tuition Support 9,984 124,926 City and Town Police and Fire Pensions 9,984 124,926 Build Indiana Fund Local Projects 300,9321 12,988 Indiana Technology Fund 22,464 892,085 Total 363,759 11,910,604 Excise Tax Reduction 445,588 4,658,488 Supplemental Tuition Support 929 17,922 Build Indiana Fund Local Projects 929 17,922 City and Town Police and Fire Pensions	· ·		
Total 691,398 10,159,208 61 Parks Excise Tax Reduction 556,542 6,054,446 Supplemental Tuition Support 823,801 City and Town Police and Fire Pensions 0 Build Indiana Fund Local Projects 895,100 Local Road and Street Account Distribution 117,847 740,884 Total 574,388 8,661,574 62 Perry Excise Tax Reduction 604,311 6,529,479 Supplemental Tuition Support 9,984 124,926 Build Indiana Fund Local Projects 9,984 124,926 Build Indiana Fund Local Projects 3,009,321 Local Road and Street Account Distribution 172,988 Indiana Technology Fund 22,464 892,085 892,085 Total 445,588 4,658,488 8 Supplemental Tuition Support 9,99 11,910,604 63 Pike Excise Tax Reduction 445,588 4,658,488 Supplemental Tuition Support 9,99 11,910,604 64 Porter Excise Tax Reduction 7,039,588 72,076,496 Excise Tax Reduction		11.004	
61 Parke Excise Tax Reduction 556,542 6,054,446 Supplemental Tuition Support 823,801 0 Build Indiana Fund Local Projects 895,100 Local Road and Street Account Distribution 17,847 740,884 Total 574,388 8,661,574 62 Perry Excise Tax Reduction 604,311 6,529,479 Supplemental Tuition Support 604,311 6,529,479 Supplemental Tuition Support 1,181,805 3,009,321 City and Town Police and Fire Pensions 9,984 124,926 Build Indiana Fund Local Projects 3,009,321 1,296 Local Road and Street Account Distribution 172,988 Indiana Technology Fund 22,464 892,085 Total 636,759 11,910,604 63 Pike Excise Tax Reduction 445,588 4,658,488 Supplemental Tuition Support 505,836 6 City and Town Police and Fire Pensions 929 17,922 Build Indiana Fund Local Projects 1,466,943 Local Road and Str			
Excise Tax Reduction 556,542 6,054,446 Supplemental Tuition Support 823,801 City and Town Police and Fire Pensions 0 Build Indiana Fund Local Projects 895,100 Local Road and Street Account Distribution 17,847 740,884 Total 574,388 8,661,574 Excise Tax Reduction 604,311 6,529,479 Supplemental Tuition Support 1,181,805 City and Town Police and Fire Pensions 9,984 124,926 Build Indiana Fund Local Projects 3,009,321 Local Road and Street Account Distribution 172,988 Indiana Technology Fund 22,464 892,085 Total 636,759 11,910,604 Excise Tax Reduction 445,588 4,658,488 Supplemental Tuition Support 929 17,922 Build Indiana Fund Local Projects 1,446,943 Local Road and Street Account Distribution 10,657 358,414 Total 457,174 7,110,073 Excise Tax Reduction 7,039,588 72,076,496 <t< th=""><th>Total</th><th></th><th>10,139,208</th></t<>	Total		10,139,208
Excise Tax Reduction 556,542 6,054,446 Supplemental Tuition Support 823,801 City and Town Police and Fire Pensions 0 Build Indiana Fund Local Projects 895,100 Local Road and Street Account Distribution 17,847 740,884 Total 574,388 8,661,574 Excise Tax Reduction 604,311 6,529,479 Supplemental Tuition Support 1,181,805 City and Town Police and Fire Pensions 9,984 124,926 Build Indiana Fund Local Projects 3,009,321 Local Road and Street Account Distribution 172,988 Indiana Technology Fund 22,464 892,085 Total 636,759 11,910,604 Excise Tax Reduction 445,588 4,658,488 Supplemental Tuition Support 929 17,922 Build Indiana Fund Local Projects 1,446,943 Local Road and Street Account Distribution 10,657 358,414 Total 457,174 7,110,073 Excise Tax Reduction 7,039,588 72,076,496 <t< td=""><td>61 Parke</td><td></td><td></td></t<>	61 Parke		
City and Town Police and Fire Pensions 0 Build Indiana Fund Local Projects 895,100 Local Road and Street Account Distribution 147,344 Indiana Technology Fund 17,847 740,884 Total 574,388 8,661,574 Excise Tax Reduction 604,311 6,529,479 Supplemental Tuition Support 1,181,805 604,311 6,529,479 Supplemental Tuition Support 9,984 124,926 80,009,321 124,926 80,009,321 124,926 80,009,321 124,926 80,009,321 124,926 80,009,321 124,926 80,009,321 124,926 80,009,321 124,926 80,009,321 124,926 80,009,321 124,926 80,009,321 124,926 80,009,321 124,926 80,009,321 124,926 80,009,321 124,926 80,009,321 124,926 80,009,321 124,926 80,009,321 124,926 80,009,321 124,026 80,009,321 124,024 80,009,321 124,024 80,009,321 124,024 80,009,335 124,049 124,049 124,049 124,049		556,542	6,054,446
Build Indiana Fund Local Projects 895,100 Local Road and Street Account Distribution 147,344 Indiana Technology Fund 17,847 740,884 Total 574,388 8661,574 Excise Tax 604,311 6,529,479 Supplemental Tuition Support 604,311 6,529,479 Supplemental Tuition Support 9,984 124,926 Build Indiana Fund Local Projects 9,984 124,926 Build Indiana Fund Local Projects 3,009,321 Local Road and Street Account Distribution 172,988 Indiana Technology Fund 22,464 892,085 Total 636,759 11,910,604 Excise Tax Reduction 445,588 4,658,488 Supplemental Tuition Support 445,588 4,658,488 Supplemental Tuition Support 929 17,922 Build Indiana Fund Local Projects 929 17,922 Indiana Technology Fund 10,657 358,414 Total 457,174 7,110,073 64 Porter Excise Tax Reduction 7,039,588 72,076,496 <th>Supplemental Tuition Support</th> <th></th> <th>823,801</th>	Supplemental Tuition Support		823,801
Local Road and Street Account Distribution Indiana Technology Fund 147,344 17,847 740,884 740,884 761 17,847 740,884 740,884 761 740,884 740,884 761 740,884 740,884 761 740,884 740,884 740,884 751,388 8,661,574 62 Perry Excise Tax Reduction 604,311 6,529,479 1,181,805 604,311 6,529,479 1,181,805 604,311 6,529,479 1,181,805 604,311 6,529,479 1,181,805 604,311 6,529,479 1,181,805 604,311 6,529,479 1,181,805 604,311 6,529,479 1,181,805 604,311 6,529,479 1,181,805 604,311 6,529,479 1,181,805 604,311 6,529,479 1,181,805 604,311 6,529,479 1,181,805 604,311 6,529,479 1,181,805 604,311 6,529,479 1,181,805 604,311 6,529,479 1,181,805 604,311 6,529,479 1,181,805 604,311 6,529,479 1,324,805 604,311 6,529,479 1,324,805 604,311 6,529,479 1,324,805 604,311 6,529,479 1,324,805 604,311 6,529,479 1,324,805 604,311 6,529,479 1,324,805 604,311 6,529,479 1,324,805 604,311 6,529,479 1,324,805 604,311 6,529,479 1,324,805 604,311 6,529,479 1,324,805 604,311 6,529,479 1,324,805 604,311 6,529,479 1,324,805 604,524,479 1,324,805 604,524,479 1,324,805 604,524,479 1,324,805 604,524,479 1,324,805 604,524,479 1,324,805 604,524,479 1,324,805 604,524,479 1,324,805 604,524,479 1,324,805 604,524,479 1,324,805 604,524,479 1,324,805	City and Town Police and Fire Pensions		0
Indiana Technology Fund 17,847 740,884 Total 574,388 8,661,574 62 Perry Excise Tax Reduction 604,311 6,529,479 Supplemental Tuition Support 1,181,805 City and Town Police and Fire Pensions 9,984 124,926 Build Indiana Fund Local Projects 3,009,321 1 Local Road and Street Account Distribution 22,464 892,085 Indiana Technology Fund 22,464 892,085 Total 636,759 11,910,604 65 Pike Excise Tax Reduction 445,588 4,658,488 Supplemental Tuition Support 929 17,922 Build Indiana Fund Local Projects 929 17,922 Build Indiana Fund Local Projects 1,446,943 1,0657 358,414 Total 10,657 358,414 7 Total 457,174 7,110,073 Excise Tax Reduction 7,039,588 72,076,496 Supplemental Tuition Support 7,039,588 72,076,496 Supplemental Tuition Support 7,357,227	Build Indiana Fund Local Projects		895,100
Total 574,388 8,661,574 62 Perry Excise Tax Reduction 604,311 6,529,479 Supplemental Tuition Support 1,181,805 City and Town Police and Fire Pensions 9,984 124,926 Build Indiana Fund Local Projects 3,009,321 Local Road and Street Account Distribution 172,988 Indiana Technology Fund 22,464 892,085 Total 445,588 4,658,488 Supplemental Tuition Support 445,588 4,658,488 Supplemental Tuition Support 929 17,922 Build Indiana Fund Local Projects 929 17,922 Build Indiana Fund Local Projects 1,446,943 Local Road and Street Account Distribution 10,657 358,414 Total 457,174 7,110,073 64 Porter Excise Tax Reduction 7,039,588 72,076,496 Supplemental Tuition Support 7,357,227 7,357,227 7,357,227 7,357,227 7,357,227 7,357,227 7,375,227 7,375,227 7,375,227 7,375,227 7,375,227 7,375,227 7,375,227 <th></th> <th></th> <th></th>			
62 Perry Excise Tax Reduction 604,311 6,529,479 Supplemental Tuition Support 1,181,805 1,181,805 City and Town Police and Fire Pensions 9,984 124,926 Build Indiana Fund Local Projects 3,009,321 Local Road and Street Account Distribution 172,988 Indiana Technology Fund 22,464 892,085 Total 636,759 11,910,604 Excise Tax Reduction 445,588 4,658,488 Supplemental Tuition Support 505,836 City and Town Police and Fire Pensions 929 17,922 Build Indiana Fund Local Projects 1,446,943 Local Road and Street Account Distribution 122,469 Indiana Technology Fund 10,657 358,414 Total 457,174 7,110,073 64 Porter Excise Tax Reduction 7,039,588 72,076,496 Supplemental Tuition Support 7,039,588 72,076,496 Supplemental Tuition Support 7,357,227 City and Town Police and Fire Pensions 260,015 2,740,631 Build Indiana Fund Local Projects 14,	••		
Excise Tax Reduction 604,311 6,529,479 Supplemental Tuition Support 1,181,805 City and Town Police and Fire Pensions 9,984 124,926 Build Indiana Fund Local Projects 3,009,321 Local Road and Street Account Distribution 172,988 Indiana Technology Fund 22,464 892,085 Total 636,759 11,910,604 63 Pike Excise Tax Reduction 445,588 4,658,488 Supplemental Tuition Support 929 17,922 Build Indiana Fund Local Projects 1,446,943 Local Road and Street Account Distribution 122,469 Indiana Technology Fund 10,657 358,414 Total 457,174 7,110,073 64 Porter Excise Tax Reduction 7,039,588 72,076,496 Supplemental Tuition Support 7,039,588 72,076,496 Supplemental Tuition Support 260,015 2,740,631 Build Indiana Fund Local Projects 14,525,888 Local Road and Street Account Distribution 1,461,558 Local Road and Street Account Distribution 1,461,	Total	<u>574,388</u>	8,661,574
Excise Tax Reduction 604,311 6,529,479 Supplemental Tuition Support 1,181,805 City and Town Police and Fire Pensions 9,984 124,926 Build Indiana Fund Local Projects 3,009,321 Local Road and Street Account Distribution 172,988 Indiana Technology Fund 22,464 892,085 Total 636,759 11,910,604 63 Pike Excise Tax Reduction 445,588 4,658,488 Supplemental Tuition Support 929 17,922 Build Indiana Fund Local Projects 1,446,943 Local Road and Street Account Distribution 122,469 Indiana Technology Fund 10,657 358,414 Total 457,174 7,110,073 64 Porter Excise Tax Reduction 7,039,588 72,076,496 Supplemental Tuition Support 7,039,588 72,076,496 Supplemental Tuition Support 260,015 2,740,631 Build Indiana Fund Local Projects 14,525,888 Local Road and Street Account Distribution 1,461,558 Local Road and Street Account Distribution 1,461,	62 Parrer		
Supplemental Tuition Support 1,181,805 City and Town Police and Fire Pensions 9,984 124,926 Build Indiana Fund Local Projects 3,009,321 Local Road and Street Account Distribution 172,988 Indiana Technology Fund 22,464 892,085 Total 636,759 11,910,604 Excise Tax Reduction 445,588 4,658,488 Supplemental Tuition Support 505,836 City and Town Police and Fire Pensions 929 17,922 Build Indiana Fund Local Projects 1,446,943 Local Road and Street Account Distribution 122,469 Indiana Technology Fund 10,657 358,414 Total 457,174 7,110,073 Excise Tax Reduction 7,039,588 72,076,496 Supplemental Tuition Support 7,039,588 72,076,496 Supplemental Tuition Support 7,357,227 270,6496 Supplemental Tuition Support 260,015 2,740,631 Build Indiana Fund Local Projects 14,525,888 Local Road and Street Account Distribution 14,51,558 <t< th=""><th></th><th>604 311</th><th>6 529 479</th></t<>		604 311	6 529 479
City and Town Police and Fire Pensions 9,984 124,926 Build Indiana Fund Local Projects 3,009,321 Local Road and Street Account Distribution 172,988 Indiana Technology Fund 22,464 892,085 Total 636,759 11,910,604 Excise Tax Reduction 445,588 4,658,488 Supplemental Tuition Support 505,836 City and Town Police and Fire Pensions 929 17,922 Build Indiana Fund Local Projects 1,446,943 Local Road and Street Account Distribution 122,469 Indiana Technology Fund 10,657 358,414 Total 457,174 7,110,073 64 Porter Excise Tax Reduction 7,039,588 72,076,496 Supplemental Tuition Support 7,357,227 City and Town Police and Fire Pensions 260,015 2,740,631 Build Indiana Fund Local Projects 14,525,888 Local Road and Street Account Distribution 14,51,558 Indiana Technology Fund 87,970 3,523,713		004,311	
Build Indiana Fund Local Projects 3,009,321 Local Road and Street Account Distribution 172,988 Indiana Technology Fund 22,464 892,085 Total 636,759 11,910,604 Excise Tax Reduction 445,588 4,658,488 Supplemental Tuition Support 505,836 City and Town Police and Fire Pensions 929 17,922 Build Indiana Fund Local Projects 1,446,943 Local Road and Street Account Distribution 122,469 Indiana Technology Fund 10,657 358,414 Total 457,174 7,110,073 Excise Tax Reduction 7,039,588 72,076,496 Supplemental Tuition Support 7,039,588 72,076,496 Supplemental Tuition Support 7,357,227 7,377,227 City and Town Police and Fire Pensions 260,015 2,740,631 Build Indiana Fund Local Projects 14,525,888 Local Road and Street Account Distribution 1,461,558 Indiana Technology Fund 87,970 3,523,713	**	9 984	
Local Road and Street Account Distribution 172,988 Indiana Technology Fund 22,464 892,085 Total 636,759 11,910,604 63 Pike Excise Tax Reduction 445,588 4,658,488 Supplemental Tuition Support 505,836 City and Town Police and Fire Pensions 929 17,922 Build Indiana Fund Local Projects 929 17,922 Build Indiana Fund Local Projects 10,657 358,414 Total 457,174 7,110,073 64 Porter Excise Tax Reduction 7,039,588 72,076,496 Supplemental Tuition Support 7,039,588 72,076,496 Supplemental Tuition Support 260,015 2,740,631 Build Indiana Fund Local Projects 260,015 2,740,631 Build Indiana Fund Local Projects 14,525,888 Local Road and Street Account Distribution 1,461,558 Indiana Technology Fund 87,970 3,523,713	· · · · · · · · · · · · · · · · · · ·	7,701	
Indiana Technology Fund 22,464 892,085 Total 636,759 11,910,604 63 Pike Excise Tax Reduction 445,588 4,658,488 Supplemental Tuition Support 505,836 City and Town Police and Fire Pensions 929 17,922 Build Indiana Fund Local Projects 1,446,943 Local Road and Street Account Distribution 122,469 Indiana Technology Fund 10,657 358,414 Total 457,174 7,110,073 64 Porter Excise Tax Reduction 7,039,588 72,076,496 Supplemental Tuition Support 7,357,227 7,357,227 227 240,631 240,015 2,740,631 Build Indiana Fund Local Projects 14,525,888 14,525,888 14,61,558 Indiana Technology Fund 87,970 3,523,713	· · · · · · · · · · · · · · · · · · ·		
Total 636,759 11,910,604 63 Pike Excise Tax Reduction 445,588 4,658,488 Supplemental Tuition Support 505,836 City and Town Police and Fire Pensions 929 17,922 Build Indiana Fund Local Projects 1,446,943 Local Road and Street Account Distribution 10,657 358,414 Total 457,174 7,110,073 64 Porter Excise Tax Reduction 7,039,588 72,076,496 Supplemental Tuition Support 7,357,227 7,357,227 7,357,227 2740,631 260,015 2,740,631 Build Indiana Fund Local Projects 14,525,888 Local Road and Street Account Distribution 1,461,558 Indiana Technology Fund 87,970 3,523,713		22,464	
Excise Tax Reduction 445,588 4,658,488 Supplemental Tuition Support 505,836 City and Town Police and Fire Pensions 929 17,922 Build Indiana Fund Local Projects 1,446,943 Local Road and Street Account Distribution 122,469 Indiana Technology Fund 10,657 358,414 Total 457,174 7,110,073 64 Porter Excise Tax Reduction 7,039,588 72,076,496 Supplemental Tuition Support 7,357,227 7,357,227 2740,631 260,015 2,740,631 Build Indiana Fund Local Projects 14,525,888 10,21,558 14,525,888 14,525,888 Local Road and Street Account Distribution 1,461,558 14,525,888 14,525,888 Indiana Technology Fund 87,970 3,523,713		636,759	11,910,604
Excise Tax Reduction 445,588 4,658,488 Supplemental Tuition Support 505,836 City and Town Police and Fire Pensions 929 17,922 Build Indiana Fund Local Projects 1,446,943 Local Road and Street Account Distribution 122,469 Indiana Technology Fund 10,657 358,414 Total 457,174 7,110,073 64 Porter Excise Tax Reduction 7,039,588 72,076,496 Supplemental Tuition Support 7,357,227 7,357,227 2740,631 260,015 2,740,631 Build Indiana Fund Local Projects 14,525,888 10,21,558 14,525,888 14,525,888 Local Road and Street Account Distribution 1,461,558 14,525,888 14,525,888 Indiana Technology Fund 87,970 3,523,713			
Supplemental Tuition Support 505,836 City and Town Police and Fire Pensions 929 17,922 Build Indiana Fund Local Projects 1,446,943 Local Road and Street Account Distribution 122,469 Indiana Technology Fund 10,657 358,414 Total 457,174 7,110,073 64 Porter 2 7,039,588 72,076,496 Supplemental Tuition Support 7,357,227 7,357,227 7,357,227 7,40,631 2,740,631 Build Indiana Fund Local Projects 14,525,888 14,525,888 Local Road and Street Account Distribution 1,461,558 Indiana Technology Fund 87,970 3,523,713			
City and Town Police and Fire Pensions 929 17,922 Build Indiana Fund Local Projects 1,446,943 Local Road and Street Account Distribution 122,469 Indiana Technology Fund 10,657 358,414 Total 457,174 7,110,073 64 Porter Excise Tax Reduction 7,039,588 72,076,496 Supplemental Tuition Support 7,357,227 7,357,227 2740,631 Build Indiana Fund Local Projects 14,525,888 Local Road and Street Account Distribution 1,461,558 Indiana Technology Fund 87,970 3,523,713		445,588	
Build Indiana Fund Local Projects 1,446,943 Local Road and Street Account Distribution 122,469 Indiana Technology Fund 10,657 358,414 Total 457,174 7,110,073 Excise Tax Reduction 7,039,588 72,076,496 Supplemental Tuition Support 7,357,227 City and Town Police and Fire Pensions 260,015 2,740,631 Build Indiana Fund Local Projects 14,525,888 Local Road and Street Account Distribution 1,461,558 Indiana Technology Fund 87,970 3,523,713	**	020	
Local Road and Street Account Distribution 122,469 Indiana Technology Fund 10,657 358,414 Total 457,174 7,110,073 64 Porter Excise Tax Reduction 7,039,588 72,076,496 Supplemental Tuition Support 7,357,227 7,357,227 City and Town Police and Fire Pensions 260,015 2,740,631 Build Indiana Fund Local Projects 14,525,888 Local Road and Street Account Distribution 1,461,558 Indiana Technology Fund 87,970 3,523,713	•	929	
Indiana Technology Fund 10,657 358,414 Total 457,174 7,110,073 64 Porter Excise Tax Reduction 7,039,588 72,076,496 Supplemental Tuition Support 7,357,227 7,357,227 2740,631 Build Indiana Fund Local Projects 260,015 2,740,631 Build Indiana Fund Local Projects 14,525,888 10,200 14,525,888 Local Road and Street Account Distribution 1,461,558 11,461,558 Indiana Technology Fund 87,970 3,523,713	· ·		
Total 457,174 7,110,073 64 Porter Excise Tax Reduction 7,039,588 72,076,496 Supplemental Tuition Support 7,357,227 7,357,227 2740,631 260,015 2,740,631 Build Indiana Fund Local Projects 14,525,888 10,201 Road and Street Account Distribution 1,461,558 Indiana Technology Fund 87,970 3,523,713		10.657	
Excise Tax Reduction7,039,58872,076,496Supplemental Tuition Support7,357,227City and Town Police and Fire Pensions260,0152,740,631Build Indiana Fund Local Projects14,525,888Local Road and Street Account Distribution1,461,558Indiana Technology Fund87,9703,523,713		· · · · · · · · · · · · · · · · · · ·	-
Excise Tax Reduction7,039,58872,076,496Supplemental Tuition Support7,357,227City and Town Police and Fire Pensions260,0152,740,631Build Indiana Fund Local Projects14,525,888Local Road and Street Account Distribution1,461,558Indiana Technology Fund87,9703,523,713			
Supplemental Tuition Support7,357,227City and Town Police and Fire Pensions260,0152,740,631Build Indiana Fund Local Projects14,525,888Local Road and Street Account Distribution1,461,558Indiana Technology Fund87,9703,523,713		7,020,500	72.076.406
City and Town Police and Fire Pensions260,0152,740,631Build Indiana Fund Local Projects14,525,888Local Road and Street Account Distribution1,461,558Indiana Technology Fund87,9703,523,713		/,039,388	
Build Indiana Fund Local Projects14,525,888Local Road and Street Account Distribution1,461,558Indiana Technology Fund87,9703,523,713		260.015	
Local Road and Street Account Distribution1,461,558Indiana Technology Fund87,9703,523,713	•	200,013	
Indiana Technology Fund 87,970 3,523,713	· ·		
		87 970	

65 Posey		
Excise Tax Reduction	1,122,717	11,859,297
Supplemental Tuition Support		1,078,029
City and Town Police and Fire Pensions	23,109	298,578
Build Indiana Fund Local Projects		3,836,183
Local Road and Street Account Distribution		255,932
Indiana Technology Fund	32,718	893,631
Total	1,178,545	18,221,649
66 Pulaski		
Excise Tax Reduction	510,193	5,322,616
Supplemental Tuition Support		728,182
City and Town Police and Fire Pensions		0
Build Indiana Fund Local Projects		765,154
Local Road and Street Account Distribution		131,620
Indiana Technology Fund	16,236	585,043
Total	526,429	7,532,616
67 Putnam		
Excise Tax Reduction	1,286,895	13,351,470
Supplemental Tuition Support		1,906,393
City and Town Police and Fire Pensions	23,046	343,970
Build Indiana Fund Local Projects		1,008,802
Local Road and Street Account Distribution		301,888
Indiana Technology Fund	47,917	1,209,714
Total	1,357,857	18,122,237
68 Randolph		
Excise Tax Reduction	834,710	9,000,622
Supplemental Tuition Support	031,710	1,668,326
City and Town Police and Fire Pensions	135,469	1,050,953
Build Indiana Fund Local Projects	,	2,661,659
Local Road and Street Account Distribution		284,140
Indiana Technology Fund	38,591	1,036,086
Total	1,008,770	15,701,786
69 Ripley		
Excise Tax Reduction	988,908	10,728,665
Supplemental Tuition Support		1,578,663
City and Town Police and Fire Pensions	6,275	68,457
Build Indiana Fund Local Projects		1,844,623
Local Road and Street Account Distribution		271,557
Indiana Technology Fund	36,012	1,187,289
Total	1,031,195	15,679,254

70 Rush		
Excise Tax Reduction	632,649	6,858,063
Supplemental Tuition Support		875,492
City and Town Police and Fire Pensions	42,001	490,097
Build Indiana Fund Local Projects		2,178,572
Local Road and Street Account Distribution		176,896
Indiana Technology Fund	9,816	405,223
Total	684,466	10,984,343
71 St Joseph		
Excise Tax Reduction	8,654,018	101,734,007
Supplemental Tuition Support	- 44 - 4-0	11,357,557
City and Town Police and Fire Pensions	2,115,670	18,706,362
Job Creation and Economic Development		1,802,848
Build Indiana Fund Local Projects	2,457	17,129,849
Local Road and Street Account Distribution	0.1.22	2,752,812
Indiana Technology Fund	86,221	3,400,502
Total	10,858,366	156,883,937
72 Scott		
Excise Tax Reduction	708,353	7,513,728
Supplemental Tuition Support	700,333	1,391,995
City and Town Police and Fire Pensions	32,627	389,784
Build Indiana Fund Local Projects	32,027	1,609,145
Local Road and Street Account Distribution		224,154
Indiana Technology Fund	26,016	1,110,837
Total	766,995	12,239,642
73 Shelby		
Excise Tax Reduction	1,644,320	17,901,651
Supplemental Tuition Support		2,330,442
City and Town Police and Fire Pensions	120,555	1,451,827
Build Indiana Fund Local Projects		2,393,104
Local Road and Street Account Distribution		437,052
Indiana Technology Fund	48,821	1,314,243
Total	1,813,696	25,828,319
74 Spangar		
74 Spencer Excise Tax Reduction	827,434	0 420 102
Excise Tax Reduction Supplemental Tuition Support	827,434	8,420,183
**		976,669
City and Town Police and Fire Pensions Build Indiana Fund Local Projects		0 1,101,606
Local Road and Street Account Distribution		
	27,623	191,145 2,622,171
Indiana Technology Fund Total	855,057	13,311,774
1 Viai	055,057	13,311,774

75 Starke		
Excise Tax Reduction	787,286	8,129,063
Supplemental Tuition Support		1,470,095
City and Town Police and Fire Pensions	4,117	64,862
Build Indiana Fund Local Projects		906,622
Local Road and Street Account Distribution		229,963
Indiana Technology Fund	25,046	1,192,426
Total	816,450	11,993,032
- 6.0. .		
76 Steuben	1 221 004	10.460.506
Excise Tax Reduction	1,221,084	13,463,506
Supplemental Tuition Support	22.106	1,783,827
City and Town Police and Fire Pensions	23,106	212,017
Build Indiana Fund Local Projects		2,130,945
Local Road and Street Account Distribution	26.017	324,721
Indiana Technology Fund	26,917	865,977
Total	1,271,107	18,780,992
77 Sullivan		
Excise Tax Reduction	739,927	7,476,924
Supplemental Tuition Support		1,007,727
City and Town Police and Fire Pensions	30,970	395,628
Build Indiana Fund Local Projects	20,5 . 0	4,511,937
Local Road and Street Account Distribution		188,783
Indiana Technology Fund	18,339	614,672
Total	789,236	14,195,672
78 Switzerland		
Excise Tax Reduction	313,019	3,088,006
Supplemental Tuition Support		507,129
City and Town Police and Fire Pensions		0
Build Indiana Fund Local Projects		657,500
Local Road and Street Account Distribution		71,077
Indiana Technology Fund	8,198	549,142
Total	321,217	4,872,854
79 Tippecanoe		
Excise Tax Reduction	5,560,263	56,591,809
Supplemental Tuition Support	3,300,203	4,744,209
City and Town Police and Fire Pensions	616,677	6,642,143
Build Indiana Fund Local Projects	010,077	6,730,858
Local Road and Street Account Distribution		1,259,151
Indiana Technology Fund	17,921	2,081,710
Mahana Technology Funa Wabash River Heritage	17,921	387,816
Total	6,194,861	78,437,696
TUAL	0,194,001	10,431,090

80 Tipton		
Excise Tax Reduction	798,165	8,956,074
Supplemental Tuition Support		942,435
City and Town Police and Fire Pensions	23,143	345,674
Build Indiana Fund Local Projects		826,990
Local Road and Street Account Distribution		178,910
Indiana Technology Fund	18,480	615,276
Total	839,788	11,865,358
81 Union		
Excise Tax Reduction	249,822	2,633,838
Supplemental Tuition Support	219,022	476,805
City and Town Police and Fire Pensions		0
Build Indiana Fund Local Projects		634,969
Local Road and Street Account Distribution		71,595
Indiana Technology Fund	12,997	389,696
Total	262,818	4,206,904
82 Vanderburgh		
Excise Tax Reduction	6,472,359	72,028,134
Supplemental Tuition Support		6,736,476
City and Town Police and Fire Pensions	1,590,983	14,765,709
Build Indiana Fund Local Projects		14,149,632
Local Road and Street Account Distribution	22.114	1,753,660
Indiana Technology Fund Total	32,114	2,639,179
1 Otai	8,095,456	112,072,790
83 Vermillion		
Excise Tax Reduction	603,210	6,427,568
Supplemental Tuition Support		821,648
City and Town Police and Fire Pensions	16,012	193,618
Build Indiana Fund Local Projects		2,358,659
Local Road and Street Account Distribution		172,774
Indiana Technology Fund	23,531	703,107
Total	642,753	10,677,374
84 Vigo		
Excise Tax Reduction	3,250,788	36,928,755
Supplemental Tuition Support	-,,	5,189,654
City and Town Police and Fire Pensions	609,749	6,133,445
Build Indiana Fund Local Projects		6,502,648
Local Road and Street Account Distribution		1,037,591
Indiana Technology Fund	27,402	1,891,622
Wabash River Heritage	<u>-</u>	314,989
Total	3,887,938	57,998,704

85 Wabash		
Excise Tax Reduction	1,154,078	13,144,098
Supplemental Tuition Support	, - ,	2,093,298
City and Town Police and Fire Pensions	135,450	1,522,998
Build Indiana Fund Local Projects		1,062,538
Local Road and Street Account Distribution		352,648
Indiana Technology Fund	30,744	1,110,101
Wabash River Heritage	<u> </u>	190,967
Total	1,320,272	19,476,649
86 Warren		
Excise Tax Reduction	354,167	3,611,058
Supplemental Tuition Support		393,816
City and Town Police and Fire Pensions		0
Build Indiana Fund Local Projects		1,094,839
Local Road and Street Account Distribution		84,747
Indiana Technology Fund	13,030	322,496
Wabash River Heritage		243,742
Total	367,197	5,750,698
87 Warrick		
Excise Tax Reduction	2,497,536	25,066,757
Supplemental Tuition Support	_, , ,,,,,,,,,,,,,,,,,,,,,,,,,,,,,,,,,,	2,332,781
City and Town Police and Fire Pensions	45,042	341,290
Build Indiana Fund Local Projects	,	2,456,742
Local Road and Street Account Distribution		506,942
Indiana Technology Fund	24,640	1,280,679
Total	2,567,218	31,985,190
88 Washington		
Excise Tax Reduction	892,282	9,119,953
Supplemental Tuition Support		1,495,951
City and Town Police and Fire Pensions	19,811	237,473
Build Indiana Fund Local Projects	,	1,442,079
Local Road and Street Account Distribution		244,659
Indiana Technology Fund	19,462	1,036,868
Total	931,554	13,576,982
89 Wayne		
Excise Tax Reduction	2,152,121	23,173,403
Supplemental Tuition Support	2,132,121	4,069,959
City and Town Police and Fire Pensions	570,218	5,615,552
Build Indiana Fund Local Projects	370,210	9,665,453
Local Road and Street Account Distribution		749,923
Indiana Technology Fund	43,034	2,206,151
Total	2,765,373	45,480,441
= v -va=	2,700,070	.2,100,111

90 Wells		
Excise Tax Reduction	945,559	10,445,409
Supplemental Tuition Support		1,605,390
City and Town Police and Fire Pensions	21,450	255,497
Build Indiana Fund Local Projects		2,716,190
Local Road and Street Account Distribution		279,153
Indiana Technology Fund	25,202	827,499
Wabash River Heritage		62,976
Total	992,211	16,192,114
91 White		
Excise Tax Reduction	967,435	10,321,473
Supplemental Tuition Support		1,520,307
City and Town Police and Fire Pensions	27,926	278,965
Build Indiana Fund Local Projects		1,509,660
Local Road and Street Account Distribution		262,157
Indiana Technology Fund	31,260	1,084,394
Total	1,026,621	14,976,957
92 Whitley		
Excise Tax Reduction	1,222,737	13,016,094
Supplemental Tuition Support		2,298,835
City and Town Police and Fire Pensions	20,991	312,433
Build Indiana Fund Local Projects		4,062,612
Local Road and Street Account Distribution		304,925
Indiana Technology Fund	28,246	1,128,680
Total	1,271,974	21,123,579
State Subtotal - Distributions to Counties	268,657,632	3,762,109,341

	Fiscal Year 2007	Fiscal Years 1989 - 2007
tributions not allocated to specific counties		
Teachers' Retirement Fund pre-1996 Account	30,000,000	462,600,963
Teachers' Retirement Fund 1996 Account		60,000,000
Build Indiana Fund Local Projects		2,395,610
Local Police Fire not Specifically Allocated		43,606,413
Indiana Technology Fund	1,584,588	27,951,439
Higher Education Technology		29,000,000
21st Century Research and Techonology Fund		50,699,998
Digital Television Conversion for Indiana PBS Stations		17,879,380
Little Calumet River Basin Commission		3,000,000
Indiana University Proton Therapy		10,000,000
Purdue University-Nonotechnology		5,000,000
Department of Natural Resources State Projects		313,78
Indiana Department of Transportation Projects		6,156,833
Stream Pollution Control Grants		22,800,000
Board of Finance Transfer to the General Fund		247,304,622
Property Tax Replacement Fund Transfer		375,000,000
1992-1993 Biennium Appropriations to the Highway Constructions Ac.		72,500,000
Excise Cut Replacement Account	747,254	747,254
Total	32,331,842	1,436,956,293
nd Total - Build Indiana Fund Distributions	300,989,474	5,199,065,63

Table 3 Distribution of Riverboat Admissions Tax and Wagering Tax Fiscal Year 2007 and Cumulative: FY 1996 through FY 2007

	Fiscal Year 2007	Cumulative Total Fiscal Years 1996-2007
Rivberboat Admissions Tax		
Distribution to State/Local Units*	\$127,189,850	\$1,178,023,866
Riverboat Wagering Tax		
Distribution to Property Tax Replacement Fund	\$486,274,698	\$2,122,061,160
Local Revenue Sharing **	\$33,000,000	\$165,000,000
Distribution to Lottery and Gaming Surplus Account	\$94,748,685	\$1,824,513,882
Distribution to Local Units	\$103,101,538	\$910,234,575
Grand Total	\$844,314,772	\$6,199,833,482

^{*} In FY 2007 \$625,314,369 in wagering tax revenues were deposited in the property tax replacement fund (PTRF). In Sep 2006, \$44,290,985 was transferred from PTRF to the local units to address the admissions tax distribution shortfall for the previous fiscal year. In June 2007 \$94,748,685 was transferred from PTRF to the Build Indiana Fund (BIF) to meet the statutory requirement.

^{**} P.L 224-2003 required the \$33 million set aside for local revenue sharing for FY 2003 to be deposited in the state General Fund. In FY 2004, FY 2005, FY 2006 and FY 2007 \$33 million was distributed to the local units in counties which do not have any riverboat casino.

Table 4
Distribution of Riverboat Admissions Tax to Local and State Units
Fiscal Year 2007

and Cumulative: FY 1996 through FY 2007

and Cumulative: FY 1996	and Cumulative: FY 1996 through FY 2007 Fiscal Year	
	2007*	Fiscal Years 1996-2007*
Dearborn County	\$7,669,319	\$67,986,811
Dearborn County Convention and Visitor's Bureau	\$766,925	\$6,798,619
East Chicago**	\$5,901,310	\$54,055,775
Evansville	\$2,095,286	\$23,426,500
Gary**	\$5,912,139	\$66,463,582
Hammond**	\$5,045,187	\$56,829,984
Harrison County	\$11,234,301	\$85,161,604
Harrison County Convention and Visitor's Bureau	\$561,710	\$4,258,042
Indiana Horse Racing Commission	\$27,006,150	\$254,682,770
Lake County**	\$16,858,636	\$177,349,340
Lake County Convention and Visitor's Bureau	\$1,517,263	\$16,923,675
LaPorte County	\$4,300,221	\$36,032,985
LaPorte County Convention's and Visitor's Bureau	\$430,018	\$3,603,267
Lawrenceburg	\$7,669,319	\$67,986,811
Mental Health, Division of	\$4,154,725	\$39,182,409
Michigan City	\$4,300,221	\$36,032,985
North West Indiana Law Enforcement Training Center	\$168,585	\$811,098
Ohio County	\$2,617,283	\$29,608,875
Ohio County Convention and Visitor's Bureau	\$261,726	\$2,960,861
Rising Sun	\$2,617,283	\$29,608,875
State Fair Commission	\$6,232,150	\$58,774,200
Switzerland County	\$4,779,460	\$29,684,601
Switzerland County Convention & Vistitor's Bureau	\$238,971	\$1,484,217
Vanderburgh County	\$2,095,286	\$23,426,500
Vanderburgh County Convention and Visitor's Bureau	\$209,527	\$2,342,629
Orange County	\$636,712	\$636,712
French Lick	\$203,748	\$203,748
West Baden Springs	\$203,748	\$203,748
Historic Hotel Preservation Commission	\$229,216	\$229,216
West Baden Hotel Preservation & Maintenance Fund	\$636,712	\$636,712
Indiana Economic Development Corporation	\$636,712	\$636,712
Grand Total	\$127,189,850	\$1,178,023,865

^{*} The distributions include \$44,290,985 distributed from PTRF in Sep 2006 to meet the FY 2006 guaranteed level. FY 2007 supplemental distribution of \$45,210,060 made from PTRF in Sep 2007 is not included in this total.

^{*** \$14.8} million shown to Lake county units for FY 2007 were reimburesed to state general fund for property tax credit provided during tax year 2001, 2002, 2003 and 2004. In total \$28.0 million has been reimburesed to state between 2005 and 2007.

Table 5
Distribution of Riverboat Wagering Tax to Local Units
Fiscal Year 2007
and Cumulative: FY 1996 through FY 2007

	Fiscal Year 2007	Cumulative Total Fiscal Years 1996-2007
East Chicago	\$13,549,654	\$123,650,755
Evansville	\$4,760,340	\$56,411,623
Gary	\$12,269,626	\$133,114,813
Hammond	\$13,749,023	\$137,141,799
Harrison County	\$11,767,667	\$92,561,981
Lawrenceburg	\$17,686,963	\$165,359,794
Michigan City	\$9,556,783	\$86,797,353
Rising Sun	\$6,595,316	\$73,841,406
Switzerland County	\$5,111,269	\$33,300,154
Orange County	\$644,392	\$644,392
French Lick	\$644,392	\$644,392
West Baden Springs	\$644,392	\$644,392
WB Springs Historic Hotel Preservation Commission	\$1,288,784	\$1,288,784
WB Hotel Preservation & Maintenance Fund	\$4,832,938	\$4,832,938
Grand Total	\$103,101,538	\$910,234,574

*This table represents the distribution of riverboat wagering tax revenues upto FY 2002 level to the dock city/county. For casinos other than Orange County casino, the first \$33 M is set aside for revenue sharing among counties that do not have a casino and the remaining after above distribution is deposited in the Property Tax Replacement Fund. An amount is transferred from the Property Tax Replecement Fund to the Build Indiana Fund to meet the cap of \$250 M for each fiscal year. Orange County casino distribution is illustrated in figure 5.

TABLE 6
DISTRIBUTION OF FY 2007 RIVERBOAT WAGERING TAX REVENUE SHARING BY COUNTY

COUNTY	AMOUNT	COUNTY	AMOUNT
ADAMS COUNTY TOTAL	211,596	MADISON COUNTY TOTAL	839,196
ALLEN COUNTY TOTAL	2,088,260	MARION COUNTY TOTAL	5,414,667
BARTHOLOMEW COUNTY TOTA	449,526	MARSHALL COUNTY TOTAL	283,982
BENTON COUNTY TOTAL	59,285	MARTIN COUNTY TOTAL	65,250
BLACKFORD COUNTY TOTAL	88,401	MIAMI COUNTY TOTAL	227,057
BOONE COUNTY TOTAL	290,142	MONROE COUNTY TOTAL	758,679
BROWN COUNTY TOTAL	94,121	MONTGOMERY COUNTY TOTA	236,792
CARROLL COUNTY TOTAL	126,894	STEUBEN COUNTY TOTAL	209,009
CASS COUNTY TOTAL	257,564	SULLIVAN COUNTY TOTAL	136,875
CLARK COUNTY TOTAL	607,079	SWITZERLAND COUNTY	
CLAY COUNTY TOTAL	167,112	TIPPECANOE COUNTY TOTAL	937,344
CLINTON COUNTY TOTAL	213,112	TIPTON COUNTY TOTAL	104,316
CRAWFORD COUNTY TOTAL	67,604	UNION COUNTY TOTAL	46,246
DAVIESS COUNTY TOTAL	187,651	VANDERBURGH COUNTY	
DEARBORN COUNTY TOTAL		MORGAN COUNTY TOTAL	419,661
DECATUR COUNTY TOTAL	154,520	NEWTON COUNTY TOTAL	91,661
DEKALB COUNTY TOTAL	253,506	NOBLE COUNTY TOTAL	291,199
DELAWARE COUNTY TOTAL	747,390	OHIO COUNTY TOTAL	
DUBOIS COUNTY TOTAL	249,661	ORANGE COUNTY TOTAL	121,489
ELKHART COUNTY TOTAL	1,150,268	OWEN COUNTY TOTAL	137,095
FAYETTE COUNTY TOTAL	161,020	PARKE COUNTY TOTAL	108,494
FLOYD COUNTY TOTAL	445,675	PERRY COUNTY TOTAL	118,928
FOUNTAIN COUNTY TOTAL	112,981	PIKE COUNTY TOTAL	80,781
FRANKLIN COUNTY TOTAL	139,392	PORTER COUNTY TOTAL	923,771
FULTON COUNTY TOTAL	129,072	POSEY COUNTY TOTAL	170,290
GIBSON COUNTY TOTAL	204,516	VERMILLION COUNTY TOTAL	105,644
GRANT COUNTY TOTAL	461,911	VIGO COUNTY TOTAL	666,081
GREENE COUNTY TOTAL	208,650	WABASH COUNTY TOTAL	219,996
HAMILTON COUNTY TOTAL	1,309,249	WARREN COUNTY TOTAL	52,979
HANCOCK COUNTY TOTAL	348,565	WARRICK COUNTY TOTAL	329,636
HARRISON COUNTY TOTAL		WASHINGTON COUNTY TOTA	171,309
HENDRICKS COUNTY TOTAL	655,037	PULASKI COUNTY TOTAL	86,558
HENRY COUNTY TOTAL	305,251	PUTNAM COUNTY TOTAL	226,660
HOWARD COUNTY TOTAL	534,662	RANDOLPH COUNTY TOTAL	172,429
HUNTINGTON COUNTY TOTAL	239,598	RIPLEY COUNTY TOTAL	166,904
JACKSON COUNTY TOTAL	260,113	RUSH COUNTY TOTAL	114,913
JASPER COUNTY TOTAL	189,055	SCOTT COUNTY TOTAL	144,483
JAY COUNTY TOTAL	137,221	SHELBY COUNTY TOTAL	273,391
JEFFERSON COUNTY TOTAL	199,513	SPENCER COUNTY TOTAL	128,317
JENNINGS COUNTY TOTAL	173,392	ST JOSEPH COUNTY TOTAL	1,671,110
JOHNSON COUNTY TOTAL	724,988	STARKE COUNTY TOTAL	148,233
KNOX COUNTY TOTAL	247,030	WAYNE COUNTY TOTAL	447,399
KOSCIUSKO COUNTY TOTAL	466,026	WELLS COUNTY TOTAL	173,681
LAGRANGE COUNTY TOTAL	219,675	WHITE COUNTY TOTAL	159,000
LAKE COUNTY TOTAL		WHITELY COUNTY TOTAL	193,233
LAPORTE COUNTY			*** *** ***
LAWRENCE COUNTY TOTAL	288,978	TOTAL	\$33,000,000.00

Note: County Auditor's distribute county total to cities and towns in the county according to the ratio the city's or town's population bears to the total county population. The amount remaining after the distributions to the cities and towns is the county's share.

43