## DISTRIBUTION OF BUILD INDIANA FUND AND LOTTERY AND GAMING REVENUES

Fiscal Year Ending June 30, 2010

Prepared by the Indiana State Budget Agency

## Table of Contents Distribution of Build Indiana Fund And Lottery and Gaming Revenues

## Narrative:

	Overview.		. 2
	Historical	Expenditure Detail	6
Distrik	oution Tab	les:	
	Figure 1:	Sources and Uses: Build Indiana Fund FY 2010	13
	Figure 2a:	Disposition of Lottery and Gaming Revenues: FY 2010	14
	Figure 2b:	Disposition of Lottery and Gaming Revenues: Cumulative	15
	Figure 3:	Flowchart of Riverboat Admissions Tax Distribution	17
	Figure 4:	Flowchart of Riverboat Wagering Tax Distribution	18
	Figure 5:	Flowchart of Orange County Casino Tax Distribution	19
	Figure 6:	Flowchart of Slot Machine Wagering Tax from Racetracks	20
	Figure 7:	Flowchart of Distribution of 15% AGR to Horse Racing Industry	21
	Table 1:	Distribution of Build Indiana Fund by Expenditure Category: FY 2010 and Cumulative FY 1989 through FY 2010	22
	Table 2:	Distribution of Build Indiana Fund: FY 2010 and Cumulative FY 1989 through FY 2010	23
	Table 3:	Distribution of Admissions and Wagering Tax: FY 2010 and Cumulative FY 1996 through FY 2010	43
	Table 4:	Distribution of Riverboat Admissions Tax to Local and State Units: FY 2010 and Cumulative FY 1996 through FY 2010	44
	Table 5:	Distribution of Riverboat Wagering Tax to Local Units: FY 2010 and Cumulative FY 1996 through FY 2010	45

## Distribution of Build Indiana Fund and Lottery and Gaming Revenues

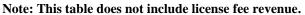
### Overview

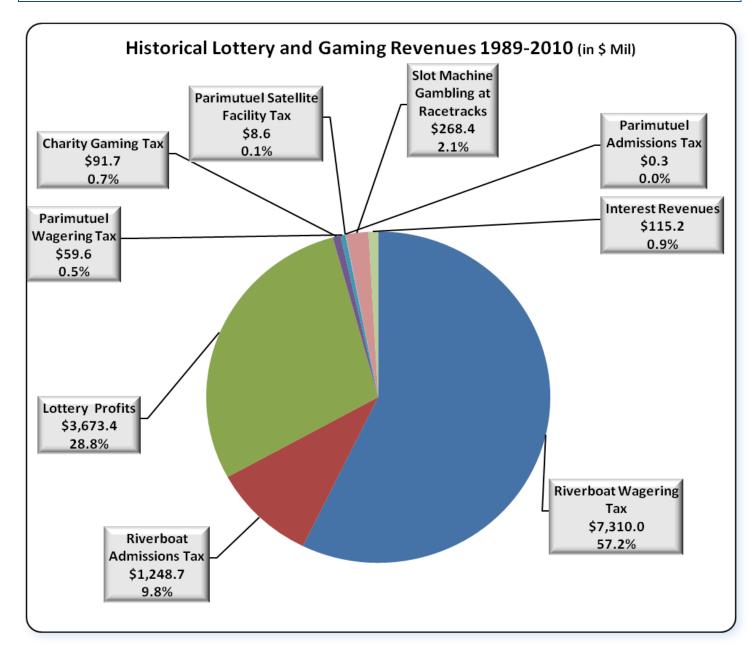
This report presents total state distributions of lottery and gaming revenues. It also presents the distribution of Build Indiana Fund revenues by county for the fiscal year ending June 30, 2010, as well as cumulative state distributions since the General Assembly first enacted the law governing the use and distribution of lottery revenues in 1989. In 1995, the General Assembly created the Lottery and Gaming Surplus Account and State and Local Capital Projects Account within the existing Build Indiana Fund, which was established by the 1989 Lottery Act. P.L. 25-1995, required that revenues from the Hoosier Lottery (after retirement and pension distributions), the riverboat gaming wagering tax, the horse racing parimutuel wagering tax, and charity gaming taxes and license fees be deposited in the Lottery and Gaming Surplus Account revenues and provided for distribution priorities should the revenue from the various gaming sources fall short of appropriations. P.L. 186-2002 eliminated statutory references to the Lottery and Gaming Surplus Account and the State and Local Projects Account and replaced them with references to the Build Indiana Fund.

Through P.L. 186-2002 and P.L.192-2002(ss), the General Assembly made certain changes to the appropriations, transfers, and distributions of lottery and gaming revenues. P.L. 192-2002(ss) provided that after sufficient funds are distributed to the Indiana Gaming Commission for administrative costs, \$33.0 million of riverboat wagering taxes collected in a state fiscal year is set aside for revenue sharing among cities, towns and counties where riverboats are not located. The funds are distributed based on population. After the set aside for revenue sharing, 25% of the remaining riverboat wagering tax revenue up to the amounts received in FY 2002 is distributed as required by IC 4-33-13-5 to the local units in which a riverboat is operating. The remainder of the wagering tax revenue is deposited in the state General Fund.

After \$60.0 million of lottery profits are transferred from the Lottery Administrative Trust Fund to the Pension Relief Fund and the Teachers' Retirement Fund, the remaining lottery profits are transferred to the Build Indiana Fund. In addition, the Build Indiana Fund receives interest income, horse racing pari-mutuel wagering tax revenue (except for the first \$150,000 which is transferred to the Veterinary School Research Account), and charity gaming excise tax and license fee revenue. Finally, the fund receives a statutory transfer from the riverboat wagering tax revenue remitted to the state General Fund. The transfer amount is such that the total lottery and gaming revenue deposited in the Build Indiana Fund equals \$250.0 million in a fiscal year. Interest revenue deposited in the fund does not count against the \$250.0 million cap. P.L. 186-2002 changed the definition of eligible recipients and required recipients to follow certain guidelines in order to receive state and local project grants. *Figure 1* illustrates the sources of revenue and the "hierarchy" of distributions within the Build Indiana Fund.

L&G REVENUES AVAILABLE FOR DISTRIBUTION TO STATE AND LOCAL FUNDS:						
in \$ mil	<u>Up to</u>					
	<u>2007</u>	<u>2008</u>	<u>2009</u>	<u>2010</u>	TOTAL	
<u>Source</u>						
Riverboat Wagering Tax	\$5,220.4	\$729.8	\$690.4	\$669.3	\$7,310.0	
Riverboat Admissions Tax	\$1,011.6	\$81.2	\$75.2	\$80.9	\$1,248.7	
Lottery Profits	\$3,082.0	\$224.0	\$183.4	\$183.9	\$3,673.4	
Charity Gaming Tax	\$72.2	\$6.2	\$7.4	\$5.9	\$91.7	
Parimutuel Wagering Tax	\$49.1	\$3.7	\$3.6	\$3.1	\$59.6	
Parimutuel Admissions Tax	\$0.3	\$0.0	\$0.0	\$0.0	\$0.3	
Parimutuel Satellite Facility Tax	\$6.8	\$0.6	\$0.6	\$0.5	\$8.6	
Slot Machine Gambling at Racetracks	\$0.0	\$5.0	\$122.4	\$141.0	\$268.4	
Interest Revenues	\$115.2	\$0.0	\$0.0	\$0.0	\$115.2	
TOTAL					\$12,776.1	



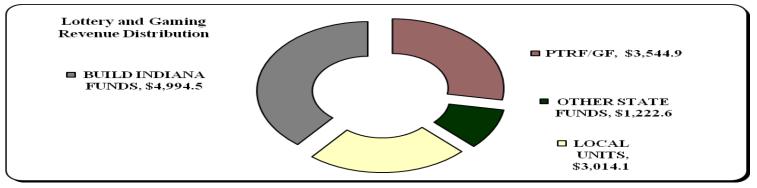


DISTRIBUTIONS OF LOTTERY & GAMING REVENUES:						
		Up to				
In \$ mil		<u>2007</u>	<u>2008</u>	<u>2009</u>	<u>2010</u>	TOTAL
<u>Source</u>	<u>Receiving Fund</u>					
Lottery Profits	Build Indiana Fund	\$2,221.3	\$164.0	\$123.4	\$123.9	\$2,632.7
Riverboat Wagering Tax	Build Indiana Fund	\$1,824.5	\$80.4	\$121.4	\$121.8	\$2,148.1
PariMutuel Wagering Tax	Build Indiana Fund	\$27.3	\$1.5	\$1.2	\$1.3	\$31.3
Charity Gaming Tax	Build Indiana Fund	\$56.2	\$4.0	\$4.0	\$3.0	\$67.2
BIF Fund Interest	Build Indiana Fund	\$115.2	\$0.0	\$0.0	\$0.0	\$115.2
BUILD INDIANA FUND TOTAL						\$4,994.5
Riverboat Wagering Tax	Property Tax Rep Fund	\$2,122.1	\$457.3	\$185.3	\$0.0	\$2,764.6
Riverboat Wagering Tax	General Fund	\$33.0	\$0.0	\$188.6	\$372.0	\$593.6
Racetrack Slots Wagering Tax	General Fund	\$0.0	\$0.0	\$62.8	\$120.8	\$183.6
Racetrack Share of 15% of AGR	General Fund	\$0.0	\$0.0	\$0.0	\$3.0	\$3.0
PTRF/GF TOTAL						\$3,544.9
Lottery Profits	Teachers' Retirement Fund	\$522.6	\$30.0	\$30.0	\$30.0	\$612.6
Lottery Profits	Help America Vote Fund	\$1.8	\$0.0	\$0.0	\$0.0	\$1.8
Riverboat Wagering Tax	Gaming Commission Adm.	\$32.2	\$3.8	\$2.3	\$1.8	\$40.2
Riverboat Wagering Tax	Adm Tax Hold Harmless	50.2	13.6	15.1	4.3	\$83.2
Parimutuel Wagering Tax	Horse Racing Comm. Adm.	\$19.9	\$2.0	\$2.3	\$1.7	\$25.9
Parimutuel Wagering Tax	Purdue Veterinary School	\$2.0	\$0.2	\$0.2	\$0.2	\$2.4
Charity Gaming Tax	DOR/IGC Adm.	\$16.0	\$2.2	\$3.4	\$2.9	\$24.5
Riverboat Admissions Tax	State Units	\$303.9	\$24.1	\$20.8	\$25.3	\$374.0
Parimutuel Admissions Tax	General Fund	\$0.2	\$0.0	\$0.0	\$0.0	\$0.2
Parimutuel Satellite Facility Tax	Livestock Ind Promotion Fund	\$3.4	\$0.3	\$0.3	\$0.3	\$4.3
Parimutuel Satellite Facility Tax	State Fair Commission	\$3.4	\$0.3	\$0.3	\$0.3	\$4.3
Racetrack Slots Wagering Tax	Property Tax Trust Fund	\$0.0	\$5.0	\$44.3	\$0.0	\$49.3
OTHER STATE FUNDS TOTAL	1					\$1,222.6
		<b>\$225.2</b>	<b>620.0</b>	<b>\$20.0</b>	¢20.0	<b>* 10 &lt; 0</b>
Lottery Profits	Local Police/Fire Pension	\$336.3	\$30.0	\$30.0	\$30.0	\$426.3
Riverboat Wagering Tax	Local Sharing (Non Casino Co.)	\$132.0	\$33.0	\$33.0	\$33.0	\$231.0
Riverboat Wagering Tax	Local Distribution (with Casino)	\$910.2	\$110.1	\$109.6	\$99.8	\$1,229.8
Riverboat Wagering Tax	Adm Hold Harmless To Locals	\$116.4	\$31.6	\$35.1	\$36.5	\$219.6
Riverboat Admissions Tax	Local Units	\$707.6	\$57.1	\$54.4	\$55.6	\$874.7
Parimutuel Admissions Tax	Local Units with Horse Tracks	\$0.2	\$0.0	\$0.0	\$0.0	\$0.2
County Slots Wagering Tax	Local Units with Horse Tracks	\$0.0	\$0.0	\$11.5	\$12.9	\$24.4
Supplemental Slots 1% Tax	Orange County Casino Owner	\$0.0	\$0.0	\$3.8	\$4.3	\$8.1
LOCAL DISTRIBUTION TOTAL						\$3,014.1

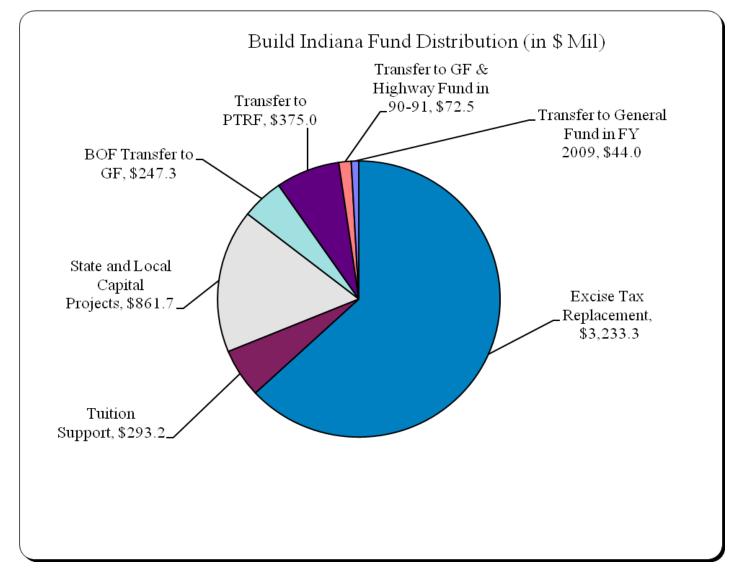
## TOTAL LOTTERY AND GAMING REVENUES TO STATE & LOCAL UNITS

Local units also receive money deposited in the Build Indiana Fund through motor vehicle excise tax replacement and other local capital projects. The Build Indiana Fund also received a transfer of \$135.1 million from the Property Tax Replacement Fund in FY 2003 to meet motor vehicle excise tax replacement obligations. From 1989 through June 2010, the <u>Build Indiana Fund has received \$5.13 billion in lottery and gaming revenues and transfers</u>.

\$12,776.1



DETAIL OF DISTRIBUTIONS FROM BUILD INDIANA FUND:					
Distributions from Build Indiana Fund for FY 2010 and cumulative	since FY 19	89			
in \$ mil	Up to				
Build Indiana Fund Distributions	<u>2007</u>	<u>2008</u>	<u>2009</u>	2010	TOTAL
<u>Fund</u>					
Excise Tax Replacement Distribution	\$2,524.7	\$236.2	\$236.2	\$236.2	\$3,233.3
Supplemental Tuition Support	\$293.2				\$293.2
Build Indiana Fund State & Local Projects	\$832.5	\$5.9	\$8.0	\$15.3	\$861.7
Board of Finance Transfer to the General Fund	\$247.3				\$247.3
Property Tax Replacement Fund Transfer	\$375.0				\$375.0
Transfer to General Fund & Highway Fund During 90-91 Recession	\$72.5				\$72.5
Transfer to General Fund in FY 2009			\$44.0		\$44.0
TOTAL BUILD INDIANA FUND DISTRIBUTION					\$5,127.0



The highest priority from Build Indiana Fund distribution is for motor vehicle excise tax replacement. IC 4-30-17-3.5 as amended by P.L.186-2002 requires annual transfers from the Build Indiana Fund to the Motor Vehicle Excise Tax Replacement Account in the amount of \$236.2 Million for allocation to the counties based on each county's share of motor vehicle registrations. P.L. 260-1997 guarantees that if funds in the Build Indiana Fund are insufficient to make the distributions to the Motor Vehicle Excise Tax Replacement Account, the General Fund will make up the shortfall. Any surplus remaining in the Build

Indiana Fund after the distributions to the Motor Vehicle Excise Tax Replacement Account may be distributed for state and local capital projects and other appropriations specified by the General Assembly.

For FY 2010, the funds remaining after the distribution for motor vehicle excise tax replacement were appropriated to the Indiana Technology Fund, Indiana Finance Authority and other local and state projects. Of the total \$5.130 billion in lottery and gaming revenues and transfers received by the Build Indiana Fund since 1989, \$5.127 billion has been distributed as described in this report. The other lottery and gaming revenues received by the state were deposited in state funds as illustrated above.

*Figures 2a & 2b* (pages 14 through 16) illustrate the disposition of lottery and gaming revenues in FY 2010 and cumulative since 1989. *Figures 3, 4, & 5* (pages 17 through 19) illustrate the riverboat admissions and wagering tax distribution plan. *Figures 6 & 7* (pages 20 & 21) illustrate the distribution of revenues from gambling games on racetracks. *Table 1* (page 22) summarizes the distribution of funds from the Build Indiana Fund for all purposes for FY 2010 and shows cumulative distributions since FY 1989. *Table 2* (pages 23 through 42) details certain FY 2010 distributions on a county-by-county basis and shows cumulative distributions since FY 1989. *Tables 3, 4, 5, & 6* (pages 43 through 46) provide the detail of state and local distributions of the riverboat admissions and wagering taxes.

### **Historical Expenditure Detail**

1. Excise Tax Relief: The 1990 Lottery Act amendments reduced automobile excise taxes effective January 1, 1991. The 1991 Budget Act, however, suspended the excise tax cut program effective December 31, 1991, after being in effect for one year. The replacement mechanism was instead used to calculate the amount that would be used for tuition support (see following note on Tuition Support). Four years later, P.L. 25-1995 reduced automobile excise tax rates by a maximum of 50% over six years. Funding to replace most, but not all, of the lost revenue was appropriated from the Lottery and Gaming Surplus Account.

P.L. 26-1996 accelerated the automobile excise tax rate reduction, thereby implementing the entire rate cut (50% maximum) in CY 1996. The revenue required to fund this acceleration was appropriated from the State General Fund.

P.L. 260-1997 increased the amount of funding from the Lottery and Gaming Surplus Account to replace most, but not all, of the revenue lost due to the rate reduction implemented in CY 1996. The total amount of funding from this account equals: \$139.5 million for CY 1996, \$155 million for CY 1997, \$180 million for CY 1998, \$206 million for CY 1999, \$233 million for CY 2000, and \$236.2 million for CY 2001 and each year thereafter. P.L. 186-2002 eliminated the Lottery and Gaming Surplus Account within the Build Indiana Fund and required the \$236.2 million distribution for each calendar year to continue from the Build Indiana Fund.

2. Tuition Support: The 1991 Budget Act suspended the motor vehicle excise tax relief program enacted in 1990 and instead dedicated the same amount of Hoosier Lottery profits that would have been utilized for excise tax relief to provide financial support for local schools. The 1991 Budget Act provided that these funds would be used to provide supplemental grants to each school corporation in the State in CY 1992 and CY 1993. The 1993 Budget Act provided these funds would be distributed as a part of the regular tuition support distribution in CY 1994 and CY 1995. The use of lottery revenue for tuition support was discontinued on June 30, 1995. For purposes of the county-by-county detail in *Table 2*, if a school corporation serves residents in more than one county, the amount of tuition support is shown only for the county of budget review.

**3. Teachers' Retirement Fund:** The 1989 Lottery Act provided for annual appropriations of Hoosier Lottery profits to help reduce the unfunded liability in the Indiana Teachers' Retirement Fund. The 1991 and 1993 Budget Acts redirected these appropriations to pay current teacher pensions in fiscal years 1992 through 1995. Beginning in FY 1996, the state deposits a portion of lottery revenue into the Pension Stabilization Fund. The Pension Stabilization Fund is designed to address unfunded liabilities in the Teachers' Retirement Fund pre-1996 account. Because teacher pension payments are an obligation of the state and not local school corporations, it is not possible to allocate these lottery revenues by county. However, residents of each county benefit from this distribution. Current law requires a quarterly transfer from lottery profits to the Pension Stabilization Fund of \$7.5 million, resulting in a \$30.0 million transfer each fiscal year. The transfer occurs before surplus lottery profits are transferred to the Build Indiana Fund. P.L 224-2003 required the FY 2004 and FY 2005 appropriations to be used to reduce the employer contribution rate that school corporations would otherwise pay to the Teachers' Retirement Fund for teachers covered by the 1996 account. The Teachers' Retirement Pension Stabilization Fund pre-1996 account continued to receive the appropriation in FY 2006 and thereafter.

4. Police and Fire Pensions: The 1989 Lottery Act provided that annually, \$10.0 million of Hoosier lottery profits would be used to offset the police and fire pension liabilities of cities and towns in Indiana. P.L. 273-1999 increased the transfer to police and fire pensions to \$30.0 million annually. The funds are distributed to individual communities each year in accordance with actuarial principles. Until December 31, 2008, police and fire pension payments were the responsibility of cities and towns. Beginning on January 1, 2009, the State of Indiana assumed responsibility for payments from the Old Plans, and repealed the formula used to calculate the amount of relief distributed to municipalities from the Pension Relief Fund. Payments to municipalities continue from the Pension Relief Fund which also receives \$30.0 million of lottery revenues. The amount of police and fire pension relief, if any, shown in *Table 2* is the amount distributed from the Pension Relief Fund to the police and fire retirement accounts of communities in each county listed through June 30, 2010. As with the transfer to the Teachers' Retirement Fund, the transfer occurs before surplus lottery profits are transferred to the Build Indiana Fund.

5. Economic Development Grants: The 1990 Lottery Act amendments established the Job Creation and Economic Development (JCED) Account within the Build Indiana Fund for the purpose of supporting certain major economic development projects. A total of \$30.0 million of Hoosier Lottery profits was transferred to the JCED Account for this purpose, all of which has been distributed or obligated. The amount of economic development grants, if any, shown in *Table 2* is the amount of Hoosier Lottery profits committed by the state with respect to a specific project from the JCED Account and reviewed by the State Budget Committee.

6. Other State & Local Projects: The 1989 Lottery Act established the Build Indiana Fund, and the 1989 Budget Act appropriated \$86.2 million from the Build Indiana Fund for specific capital and construction projects. In 1990, the State and Local Projects Account was established within the Build Indiana Fund and an additional \$5.7 million was appropriated from this account for additional capital and construction projects. Further capital and construction project appropriations were made in 1991 (\$99.5 million), 1995 (\$46.3 million), 1997 (\$57.7 million), 1999 (\$99 million), and 2001 (\$87.6 million). In addition to being appropriated, funding of state and local capital projects must be approved by the State Budget Committee. On March 20, 2002 the Governor officially froze all state and local projects, which had previously not been approved. \$63.8 million of Build Indiana Fund local project shown on *Table 2* represents amounts that have been previously approved and were disbursed in FY 2010. P.L. 186-2002 eliminated the State and Local Projects Account within the Build Indiana Fund and required the distribution

for the approved project to be made from the Build Indiana Fund. P.L. 182-2009(ss) appropriated a total of \$22.0 M from the Build Indiana Fund for the FY 2010-11 biennium for several state projects.

7. Indiana Technology Fund: P.L 340-1995 created the Indiana Technology Fund and appropriated \$20.0 million in FY 1996 and \$20.0 million in FY 1997 from the Lottery and Gaming Surplus Account to the Indiana Technology Fund. These funds helped schools and local libraries connect to the Internet and expand their technology capabilities. P.L. 260-1997(ss) appropriated \$44.0 million for the FY 1998-1999 biennium, P.L. 273-1999 appropriated \$76.0 million for the FY 2000-2001 biennium, and P.L. 291-2001 appropriated \$52.5 million for the FY 2002-2003 biennium. The FY 2002-2003 appropriation provided for the following:

- \$6.0 million to the State Library and historical board for library technology projects including the INSPIRE project;
- \$4.0 million to the Intelenet Commission to provide school corporations with Internet connections and related equipment;
- \$40.0 million for technology plan grants for school corporations;
- \$2.5 million to teach school children about technical scientific instruments.

In April of 2002, the State Board of Finance transferred \$47.5 million of the \$52.5 million appropriation to the General Fund as part of the Governor's Deficit Management Plan. For the FY 2004-2005 biennium, P.L. 224-2003 appropriated \$7.0 million for School and Library Internet Connection and \$2.5 million for the INSPIRE project. P.L. 246-2005 appropriated \$4.75 million for FY 2006 and \$4.75 million for FY 2007 for these projects. P.L. 234-2007 appropriated \$5.0 million for FY 2008 and \$5.0 million for FY 2009 for these projects. P.L. 182-2009(ss) appropriated \$4.3 million for FY 2010 and \$4.3 million for FY 2011 towards the technology fund projects. Actual distributions to the local entities in FY 2010 are reflected in *Table 1 and Table 2*. Disbursements to schools and school corporations are shown based on the county in which the school or school corporation's central office is located.

21<sup>st</sup> Century Research and Technology Fund: P.L. 273-1999 and P.L. 190-1999 established 8. the Indiana 21<sup>st</sup> Century Research and Technology Fund, which provides grants and loans to support economic development. These projects include increasing the capacity of Indiana institutions of higher education, Indiana businesses, and Indiana nonprofit corporations to compete successfully for federal and private research funding. They also are intended to stimulate the transfer of research and technology into marketable products and to assist in diversifying Indiana's economy by focusing investment in biomedical research and biotechnology, information technology, and other high technology industry. The General Assembly appropriated \$50.0 million for the FY 2000-2001 biennium and \$50.0 million for the FY 2002-2003 biennium. During FY 2002, the Budget Committee completed the approval for the \$50.0 million appropriated for the FY 2000-2001 biennium. In FY 2002, administrative costs up to \$700,000 were approved and distributed from the FY 2001 appropriation. In total, the 21<sup>st</sup> Century Research and Technology Fund has received disbursements amounting to \$50.7 million during FY1999-2004. In April of 2002, the FY 2002-2003 appropriation of \$49.3 million was transferred by the State Board of Finance, to the General Fund as part of the Governor's Deficit Management Plan. Subsequently, P.L 192-2002 cancelled the FY 2002-2003 appropriation and instead appropriated \$15.0 million for FY 2003 and FY 2004 from the General Fund. The \$15.0 million appropriated for FY 2004 was cancelled and P.L 246-2005 appropriated \$75.0 million for the FY 2005-2006 biennium from the "Tobacco Master Settlement Agreement."

**9. Digital Television Conversion for Indiana Public Television Stations:** P.L. 272-1999 established a \$20.0 million appropriation for the FY 2000-2001 biennium to provide digital conversion

grants to public television stations. \$4.0 million of the appropriation was transferred to the General Fund under the Governor's Deficit Management Plan. \$16.0 million was distributed between FY 2000 and FY 2003. Subsequently, the Budget Committee approved \$1.8 million in FY 2004 which was distributed in FY 2004 and FY 2005.

**10. Indiana University-Proton Therapy:** P.L. 273-1999 appropriated \$10.0 million for the FY 2001-2002 biennium for Indiana University's Proton Therapy Center. The Center provides precise radiation treatment for certain cancers.

**11.** Local Road and Street Account Distribution: P.L. 340-1996 appropriated \$30.0 million in FY 1996 and FY 1997 from the Lottery and Gaming Surplus Account for local roads and streets. It provided for the distribution of the appropriation in the same manner as the regular Motor Vehicle Highway Fund distribution to the Local Road and Street Account.

**12. Purdue University - Nanotechnology:** P.L. 291-2001 appropriated \$5.0 million for the FY 2002-2003 biennium for construction of the Purdue University Nanotechnology building. In April of 2002, the \$5.0 million appropriated was transferred by the State Board of Finance to the General Fund as part of the Governor's Deficit Management Plan. In FY 2005, the Budget Committee approved the appropriated amount for the program. The program received \$5.0 million in April of 2005 from the Build Indiana Fund.

**13. Higher Education Technology:** P.L. 291-2001 appropriated \$58.0 million for the FY 2002-2003 biennium for higher education technology projects. In April of 2002, \$29.0 million of this appropriation was transferred by the State Board of Finance to the General Fund as part of the Governor's Deficit Management Plan. P.L. 178-2002 specified that the remaining \$29.0 million be used in FY 2003 to offset a \$29.0 million reduction in university operating appropriations.

14. Property Tax Replacement Fund & General Fund Transfers: P.L. 291-2001 specified that \$200.0 million be transferred from the Lottery and Gaming Surplus Account to the Property Tax Replacement Fund during FY 2002. In FY 2003, another \$175.0 million was transferred from the Lottery and Gaming Surplus Account to the Property Tax Replacement Fund. The Fund also received revenue from riverboat wagering taxes until December 2008. Starting January 2009, the wagering tax revenue is deposited in the state General Fund. The PTRF/GF received a total of \$3,325.2 million in excess riverboat wagering taxes between FY 2003 and FY 2010. The General Fund also received \$186.6 million in slot machine wagering tax from the two Indiana racetracks. Under P.L. 224-2003, the FY 2003 amount of \$33.0 million was not distributed as local revenue sharing but was transferred to the state General Fund on June 30, 2003.

**15. Unallocated Portions of Approved Funds:** Certain category funds are approved by the Budget Committee prior to their allocation to specific projects or are not attributed to certain counties. These unallocated amounts are shown among the "amounts not yet allocated" at the end of *Table 2*.

## **Riverboat Admissions and Wagering Tax Distributions**

*Table 3* summarizes the total riverboat admissions and wagering tax distributions for FY 2010 and the cumulative amount since FY 1996. *Tables 4 and 5* present these distributions as received by specific state and local units.

*Table 4* shows the distribution of riverboat admissions tax to local units in FY 2010 and cumulative from FY 1996. The tax is imposed on the patrons of the riverboats. The riverboat license holder collects and

remits the tax to the Department of Revenue. The admission tax monies are deposited in the state General Fund and distributed quarterly as follows:

1. For riverboats in Dearborn, Harrison, LaPorte, Ohio, Switzerland and Vanderburgh Counties:

\$1.00 to the "home dock" city or county in which boat is docked

\$1.00 to the county in which boat is docked

\$0.10 to the county convention and visitor bureau or promotion fund

\$0.15 to the State Fair Commission

\$0.10 to the Division of Mental Health and Addiction

\$0.65 to the Indiana Horse Racing Commission

2. For riverboats in Lake County:

\$1.00 to the "home dock" city or county in which boat is docked
\$1.00 to the county in which boat is docked
\$0.09 to the county convention and visitor bureau or promotion fund
(capped at 90% of FY 2002 level)
\$0.10 to the N.W Indiana Law Enforcement Training Center
(capped at 10% of the FY 2002 level provided to the Convention Bureau)
\$0.15 to the State Fair Commission
\$0.10 to the Division of Mental Health and Addiction
\$0.65 to the Indiana Horse Racing Commission

P.L. 192-2002(ss) capped the above distributions at the amounts received during FY 2002. Any shortfall in distributions has to be met through distributions from riverboat wagering tax revenues deposited in the General Fund. Any distributions made from the General Fund are to be made by September 15 of the succeeding fiscal year. P.L. 233-2007 specifies that beginning with the first year in which slot machine wagering is allowed at horse racing facilities, the Riverboat Admissions Tax revenue otherwise distributed to the Indiana Horse Racing Commission (IHRC) is reduced each state fiscal year by the money that is dedicated to purses, breed development, and horsemen's associations. In FY 2010, the slot machines adjusted gross revenue deposited towards the purses, breed development, and horsemen's associations tax was deposited in the state General Fund.

P.L. 92-2003 eliminated the Patoka Lake riverboat license and provisions relating to that license and authorized a riverboat in Orange County. The admissions tax distribution cap and guarantee that apply to the other riverboats do not apply to the Orange County casino.

Admissions tax revenues from the Orange County casino were distributed as follows in FY2010:

22% to Orange County
20% divided equally between French Lick and West Baden Springs
10% to the Orange County Development Commission
13% to the West Baden Historic Hotel Preservation and Maintenance Fund
5% to the town of Orleans
5% to the town of Paoli
25% to the Indiana Economic Development Corporation

P.L 234-2007 changed the Orange County casino admissions tax revenue distribution effective July 1, 2007. *Figure 5* provides the old and the new distribution plan. Distributions of admissions tax collected after June 30, 2010 were changed by P.L 96-2010. Those changes will be illustrated in the FY 2011 report.

*Table 5* displays the riverboat wagering tax distributions to local units in FY 2010 and on a cumulative basis since FY 1996. The tax is paid by an organization that holds an owner's license for riverboat gambling operations. Beginning July 1, 2002, the tax is paid on (1) 22.5% of adjusted gross receipts if the riverboat does not implement flexible scheduling; or (2) the riverboat is subject to graduated tax rates presented in the table below if the riverboat implements flexible scheduling.

Taxable AGR Increment	Tax Rate on AGR
Earned July 1 to June 30	Increment
\$25M and under	15%
Over \$25M up to \$50M	20%
Over \$50M up to \$75M	25%
Over \$75M up to \$150M	30%
Over \$150M up to \$600 M	35%
Over \$600 M	40%

Effective July 1, 2007, P.L 233-2007 increased the wagering tax rate on AGR above \$600.0 million from 35% to 40% of the incremental AGR.

The Department of Revenue deposits the riverboat wagering tax revenue into the state Gaming Fund. The funds are first appropriated to the Indiana Gaming Commission for administrative expenses. The first \$33.0 million of the remaining tax revenue is set aside for local revenue sharing. Revenue sharing money is distributed on a per capita basis to local units in counties that do not contain a riverboat casino. After the set aside for revenue sharing, 25% of the tax remitted by a riverboat is distributed as follows:

In counties contiguous to Lake Michigan and counties along the Ohio River in which the riverboat is docked in the largest city in the county, funds are distributed to the city designated as the home dock. In counties along the Ohio River in which the riverboat is not docked in the largest city in the county, the funds are distributed to the county in which the boat is docked.

P.L. 192-2002(ss) amended the existing riverboat admission and wagering tax structure and established a new system of revenue distribution that requires the amount that exceeds a city or county's FY 2002 distribution to be deposited in the state General Fund.

Wagering tax revenues from the Orange County casino were distributed as follows in FY 2010:

9% to Orange County
16% divided equally between French Lick and West Baden Springs
19% to the West Baden Historic Hotel Preservation and Maintenance Fund
8% to the Orange County Development Commission
5% to the town of Orleans
5% to the town of Paoli
0.5% to the Orange County Visitors Bureau
37.5% to the General Fund

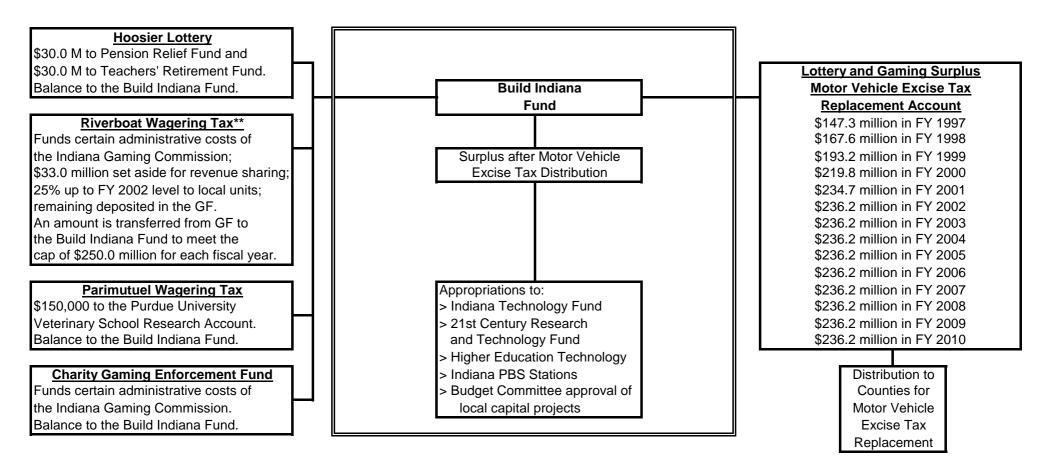
If the balance in the West Baden Historic Hotel Preservation and Maintenance Fund exceeds \$20.0 million, the remaining revenue must be distributed to the General Fund. P.L. 234-2007 changed the Orange County casino wagering tax revenue distribution effective July 1, 2007. *Figure 5* provides the old and the new distribution plan. Distributions of wagering tax collected after June 30, 2010 were changed by P.L 96-2010. Those changes will be illustrated in the FY 2011 report.

P.L. 233-2007 authorized Indiana horse track owners to install up to 2,000 slot machines on their premises. Hoosier Park in Anderson and Indiana Downs in Shelbyville started operating gambling games facilities in June 2008. *Figures 6 and 7* illustrate the distribution of revenues received by state and local units from these facilities. P.L. 233-2007 required each licensee to pay an initial licensing fee of \$250.0 million payable in two annual installments. It also required the Indiana Gaming Commission to deposit the initial licensing fees into the Property Tax Reduction Trust Fund (PTRTF). The fund also receives Slot Machine Wagering Taxes. In FY 2008, \$305.0 million was deposited in the fund. The money in the fund was used for property tax rebates to Indiana residents. Effective January 1, 2009, P.L. 146-2008 changed all references to the Property Tax Relief Fund and the Property Tax Reduction Trust Fund in Indiana law to the State General Fund.

P.L. 95-2008 allowed pull tab, punchboard, tip board, winner takes all, and raffles in a tavern. It provided the Indiana Alcohol & Tobacco Commission (ATC) the authority to issue endorsements or licenses for retailing, distributing, and manufacturing Type II gambling games in Indiana. It sets an annual endorsement fee for a retailer at \$250 in the first year and an annual renewal fee based on the preceding year's adjusted gross revenue. The Act provided for a graduated fee for annual renewals of the retailer's endorsement. It specified 11 brackets based on the adjusted gross revenue received by the retailer. The fee ranges from \$50 for the lowest tier to \$26,000 for the highest tier. Any retailer with adjusted gross revenue of at least \$3 million is required to pay a renewal fee of \$26,000. The annual license fee is \$1,000 for a distributor and \$1,500 for a manufacturer. This law was effective starting FY 2009.

Statutory References: The 1989 Lottery Act is P.L. 341-1989(ss), signed May 9, 1989. The 1989 Budget Act is P.L. 357-1989(ss), signed May 9, 1989. The 1990 Lottery Amendments are P.L. 33-1990, signed March 20, 1990. The 1990 Budget Amendments are P.L. 185-1990, signed March 20, 1990. The 1991 Budget Act is P.L. 240-1991(ss2), signed June 14, 1991. The 1993 Budget Act is P.L. 277-1993(ss), passed over veto June 30, 1993, and is supplemented by P.L. 278-1993(ss), signed June 30, 1993. P.L. 25-1995, signed May 1, 1995. P.L. 26-1996, signed February 22, 1996. The 1999 Budget Act is P.L. 273-1999, signed May 13, 1999. The 2001 Budget Act is P.L. 291-2001, which passed into law without the Governor's signature. The 2002 special session deficit management and tax-restructuring act is P.L. 192-2002(ss), which was signed July 1, 2002. The 2003 Budget Act is P.L. 224-2003, signed May 8, 2003. The 2005 Budget Act is P.L. 246-2005, signed May 13, 2005. P.L. 91-2006 signed March 20, 2006. P.L. 233 & 234-2007 signed May 11, 2007. P.L. 146 & P.L 95-2008 signed March 19, 2008, P.L. 142-2009(ss) signed May 12, 2009 and P.L. 182-2009(ss) signed June 30, 2009.

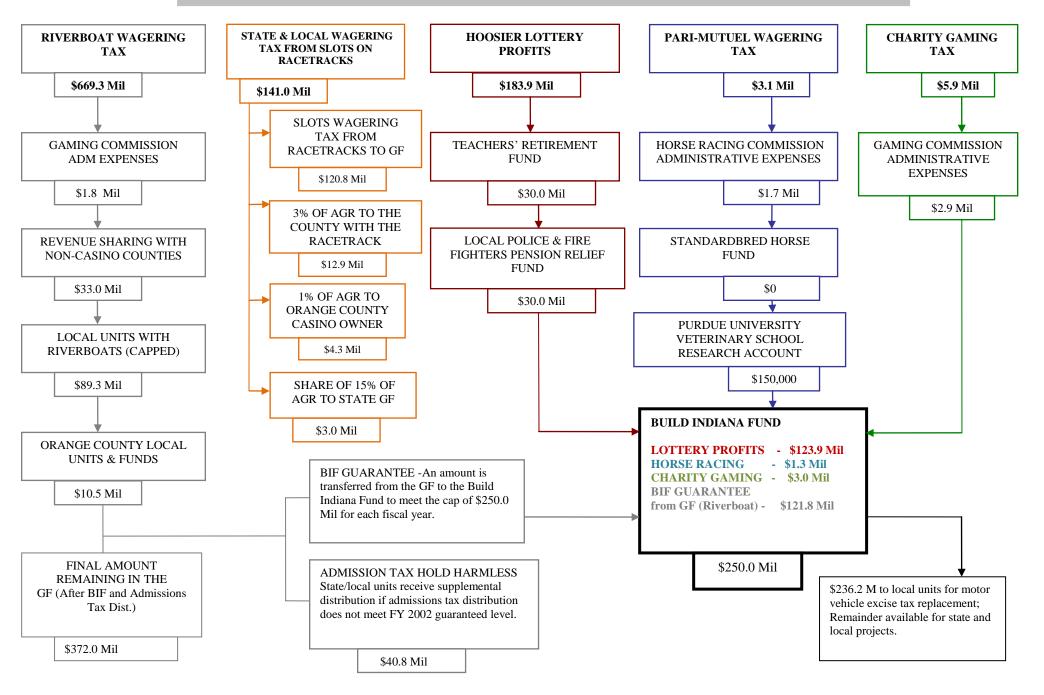
## Figure 1 BUILD INDIANA FUND Sources and Uses \*



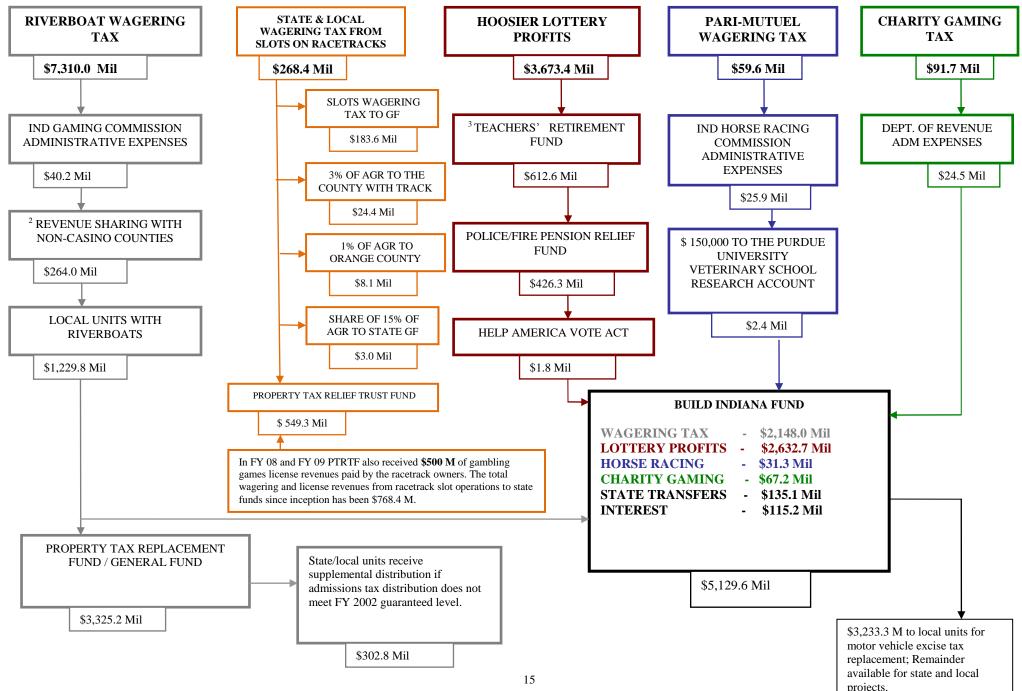
\* Please refer to Figures 2a & 2b for disposition of lottery and gaming revenues.

\*\* Please refer to Figures 3, 4 & 5 for Riverboat Admissions Tax and Riverboat Wagering Tax distribution details.

Fig 2a: FY 2010 DISPOSITION OF LOTTERY AND GAMING REVENUES



## <sup>1</sup>Fig 2b: DISPOSITION OF LOTTERY AND GAMING REVENUES FY1989-FY2010



<sup>1</sup> The chart above illustrates the historical total distribution of lottery and gaming revenues since the inception of each activity. The top most box of each type of activity represents the total revenue distributed through FY 2010. The corresponding flowchart presents the amount of revenue distributed to various accounts. The Build Indiana Fund, which receives most of the residual lottery and gaming revenues, also receives state transfers and interest revenues.

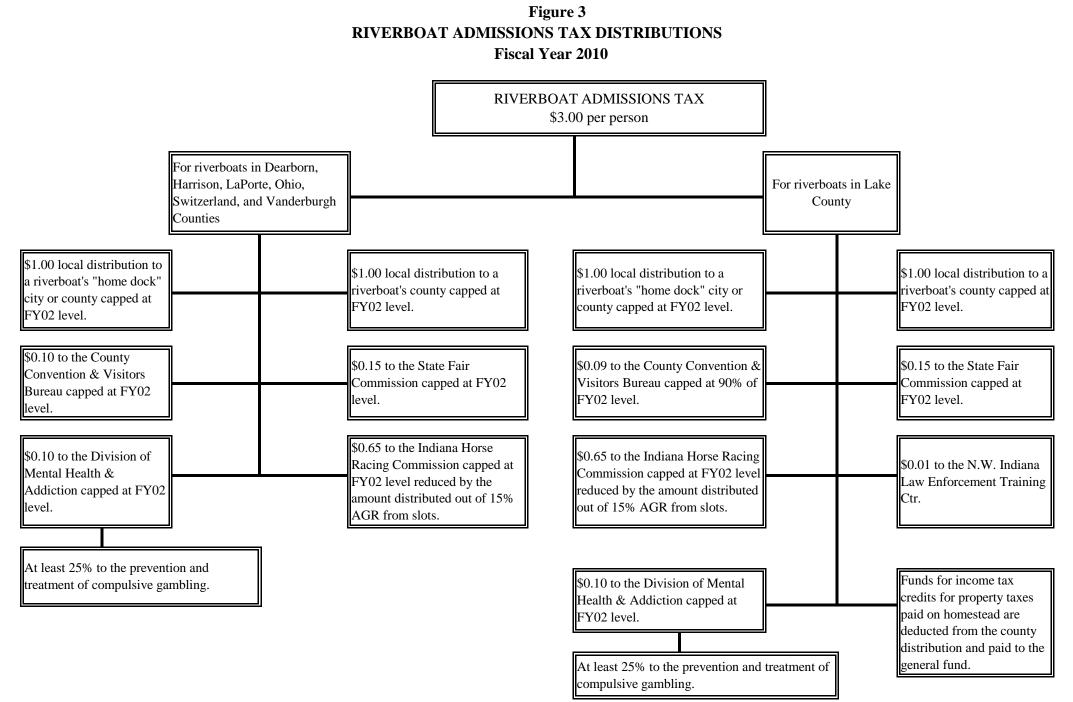
<sup>2</sup> Under P.L. 224-2003, the FY 2003 amount of \$33.0 M was not distributed as local revenue sharing but was transferred to the state General Fund on June 30, 2003.

<sup>3</sup> P.L. 224-2003 required the FY 04 & FY 05 \$30.0 M to TRF to be used to reduce the employer contribution of school corporations to TRF.

Listed below are other gaming taxes.

TAX TYPE	DISTRIBUTION	TOTAL DIST. SINCE START OF OPERATIONS
RIVERBOAT ADMISSIONS TAX	\$3 per patron collected and remitted by the licensee. The revenue is distributed to local and state units.	\$1,248.7 Mil*
PARI-MUTUEL ADMISSIONS TAX	\$0.20 per person on paid admission to a horse track or satellite facility. 50% to General Fund and 50% in equal share to city and county in which the facility is located.	\$0.3 Mil
PARI-MUTUEL SATELLITE FACILITY TAX	0.5% of total wager made in a satellite facility. 50% to livestock industry promotion and development fund, and 50% to state fair commission.	\$8.6 Mil

\* Riverboat Admissions tax do not include the supplemental distribution made from wagering tax deposited in state GF. This amount is included in the wagering tax revenue distribution in the chart.



## Notes:

(1) Distribution amounts in excess of an entity's FY02 base level of funding are paid to the State General Fund.

(2) This chart does not show the distributions established for the Orange County riverboat. Please see figure 5.

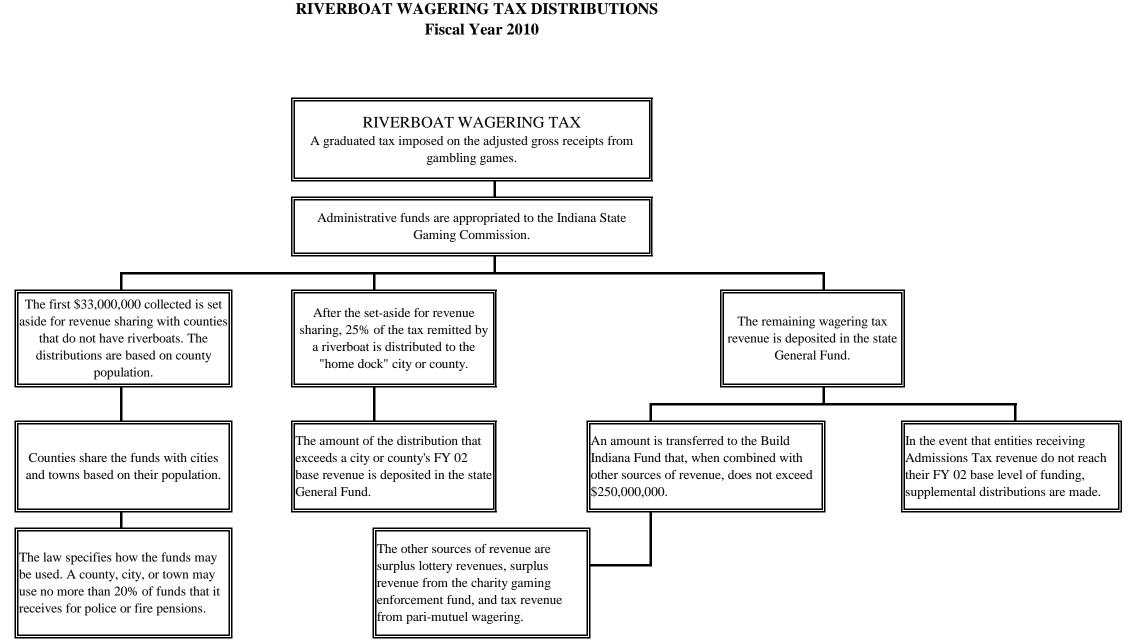
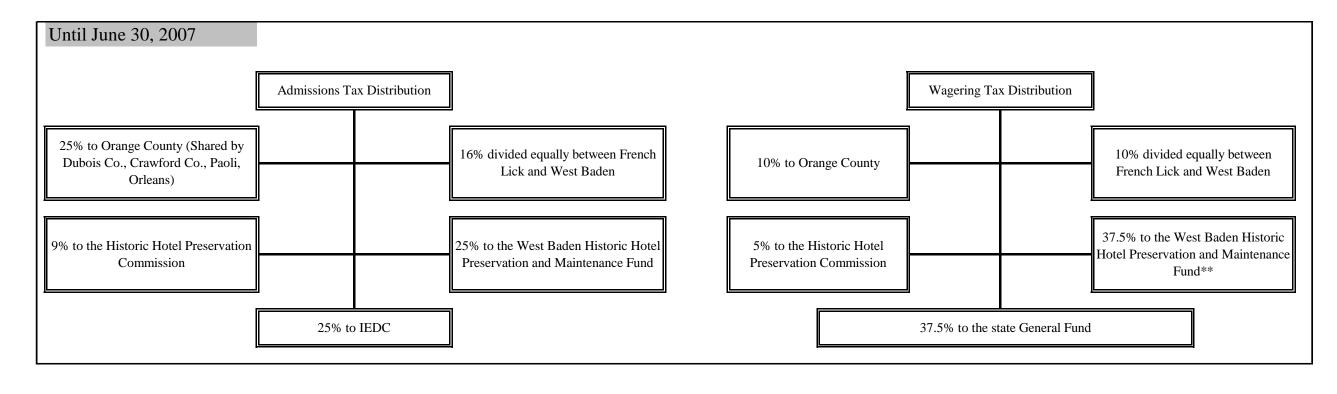
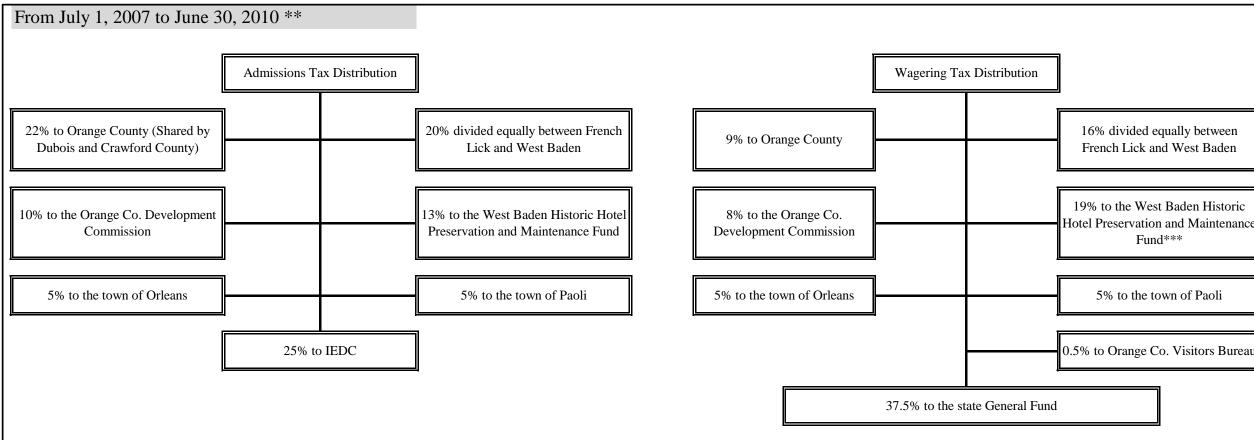


Figure 4

Notes: This chart does not show the distributions established for the Orange County riverboat. Please see figure 5.

Figure 5 **ORANGE COUNTY CASINO TAX DISTRIBUTIONS\*** 

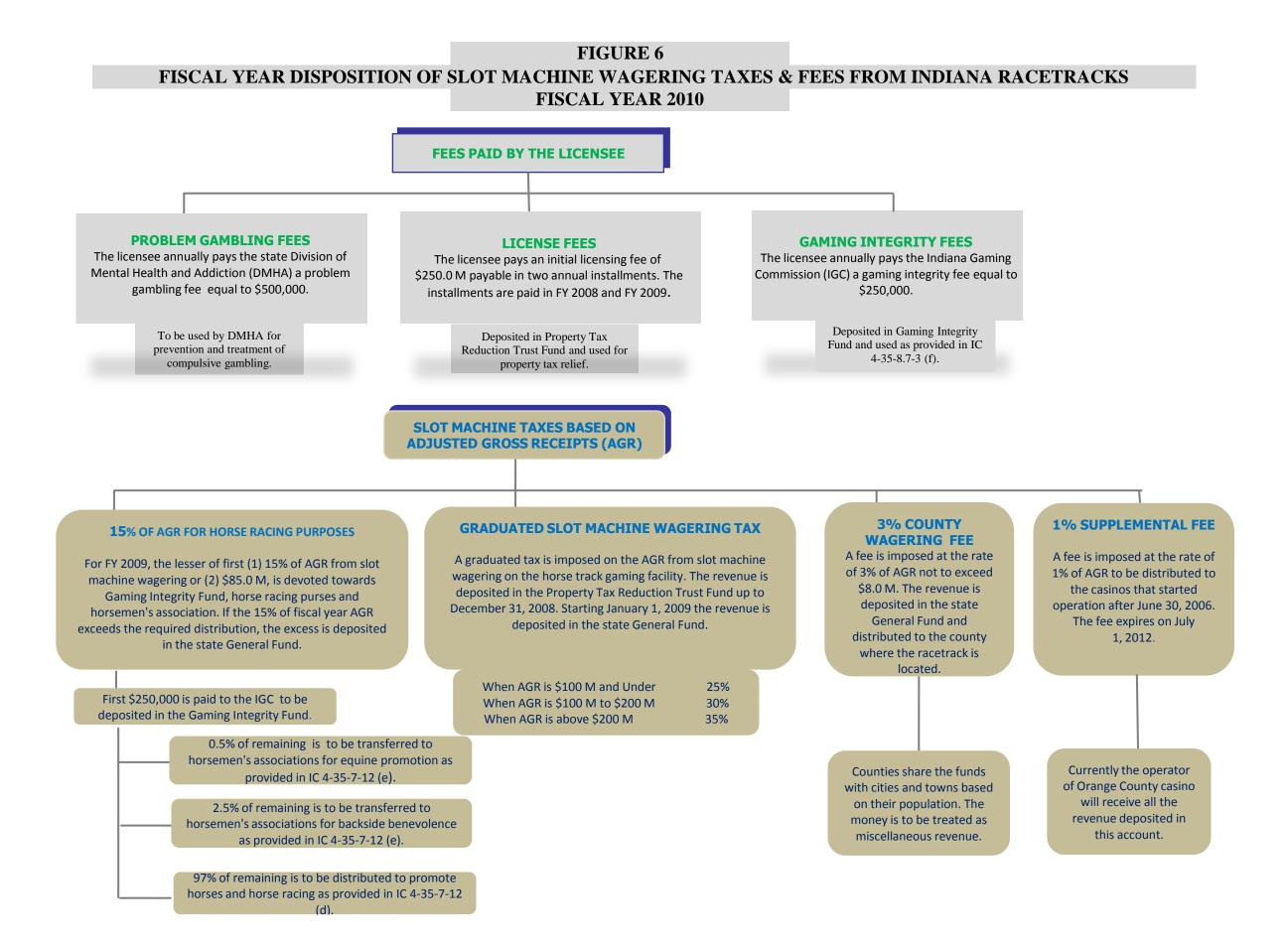


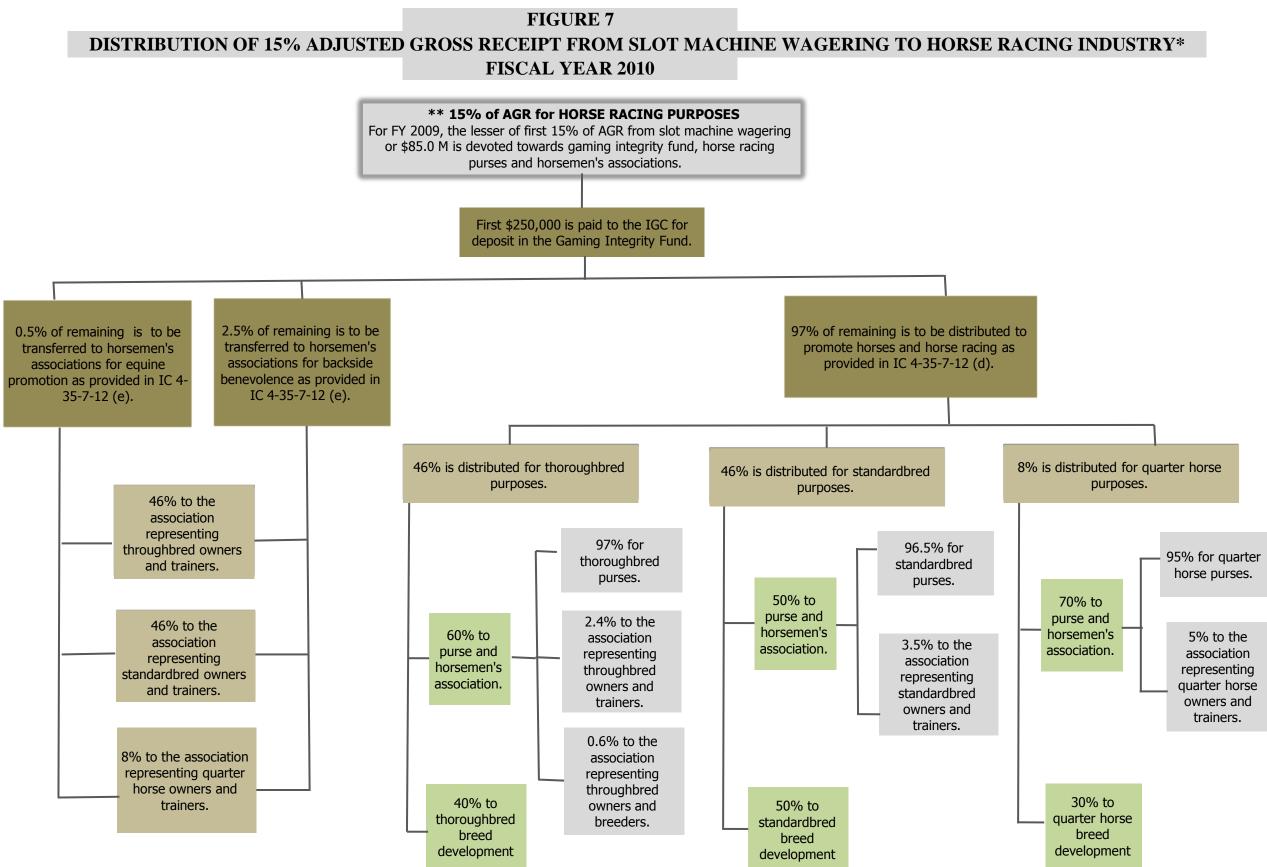


\* French Lick Resort Casino started operations in Orange County in November 2006.

\*\* Distributions of Admissions Tax collected after June 30, 2010 were changed by P.L. 96-2010. Those changes will be illustrated in FY 2011 report.

\*\*\* Once the balance in the fund exceeds \$20.0 M, this revenue must be distributed to the state General Fund.





Notes:

\* Indiana Horse Racing Commission reports that \$57,474,641 was distributed in FY 2009 for the purposes listed in this figure.

\*\* Starting FY 2010 and thereafter, IC 4-35-7-12 sets a different method of calculation for the distributions under this provision.

# Table 1Distribution ofBuild Indiana FundFiscal Year 2010and Cumulative: FY 1989 through FY 2010by Expenditure/Distribution Category

in Dollars	Fiscal Year 2010	Cumulative Total Fiscal Years 1989 - 2010
State Totals by Expenditure/Distribution Category		
Excise Tax Reduction	236,212,488	3,233,423,016
Supplemental Tuition Support		293,207,699
City and Town Police and Fire Pensions	30,000,000	426,332,833
Job Creation and Economic Development		30,000,000
Build Indiana Fund Local Projects		408,023,074
Local Road and Street Account Distribution		60,000,000
Indiana Technology Fund	4,300,000	197,224,295
Teachers' Retirement Fund pre-1996 Account	30,000,000	552,600,963
Teachers' Retirement Fund 1996 Account		60,000,000
21st Century Research and Technology Fund		50,699,998
Digital Television Conversion for Indiana PBS Stations		17,879,380
Little Calumet River Basin Commission		3,000,000
Indiana University Proton Therapy		10,000,000
Purdue University-Nonotechnology		5,000,000
Higher Education Technology		29,000,000
Department of Natural Resources State Projects		2,750,000
Indiana Department of Transportation Projects		6,156,833
Stream Pollution Control Grants		22,800,000
Other State & Local Distributions	11,011,369	19,271,622
Transfer to the General Fund		291,304,622
Property Tax Replacement Fund Transfer		375,000,000
1992-1993 Biennium Appropriations to the Highway Constructions Ac.		72,500,000
Grand Total - Build Indiana Fund Distributions	311,523,857	6,166,174,335

## NOTE:

This table illustrates the distributions from the Build Indiana Fund for FY 2010 and cumulative since 1989. As stated earlier in this report, \$5,127 M was distributed from the Build Indiana Fund between FY 1989 and FY 2010. It also includes the distributions of lottery profits deposited in the Teachers' Retirement Fund (TRF) and Public Employee Retirement Fund (PERF). \$616.6 M of lottery profits have been distributed from TRF. \$426.3 M in lottery profits have been distributed from PERF.

# Table 2Distribution of Build Indiana FundFiscal Year 2010and Cumulative: FY 1989 through FY 2010by County

o. o. County Name	Fiscal Year 2010	Cumulative Total Fiscal Years 1989 - 2010
Adams		
Excise Tax Reduction	850,152	12,935,197
Supplemental Tuition Support		1,544,370
City and Town Police and Fire Pensions	61,797	759,481
Build Indiana Fund Local Projects		2,012,831
Local Road and Street Account Distribution		299,509
Indiana Technology Fund	26,357	1,262,46
Total	938,306	18,813,855
Allen		
Excise Tax Reduction	12,283,200	174,404,086
Supplemental Tuition Support		13,905,752
City and Town Police and Fire Pensions	2,088,129	26,260,970
Build Indiana Fund Local Projects		17,722,238
Local Road and Street Account Distribution		3,484,570
Indiana Technology Fund	20,957	5,420,54
Total	14,392,286	241,198,16
Bartholomew		
Excise Tax Reduction	3,022,821	41,543,414
Supplemental Tuition Support	5,022,021	3,277,832
City and Town Police and Fire Pensions	368,144	4,520,070
Job Creation and Economic Development	500,144	2,266,66
Build Indiana Fund Local Projects		7,324,74
Local Road and Street Account Distribution		755,58
Indiana Technology Fund	15,955	1,664,502
Total	3,406,920	61,352,80
Benton		
Excise Tax Reduction	322,635	4,573,237
Supplemental Tuition Support	522,055	606,985
City and Town Police and Fire Pensions		(
Build Indiana Fund Local Projects		924,850
Local Road and Street Account Distribution		96,453
Indiana Technology Fund	10,454	550,903
Total	333,089	6,752,428

5 Blackford		
Excise Tax Reduction	405,228	6,111,143
Supplemental Tuition Support		812,813
City and Town Police and Fire Pensions	20,819	361,105
Build Indiana Fund Local Projects		1,998,850
Local Road and Street Account Distribution		148,169
Indiana Technology Fund	6,491	410,702
Total	432,538	9,842,782
6 Boone		
Excise Tax Reduction	2,876,220	34,380,896
Supplemental Tuition Support		2,161,371
City and Town Police and Fire Pensions	73,429	732,347
Build Indiana Fund Local Projects		2,778,109
Local Road and Street Account Distribution		459,104
Indiana Technology Fund	40,783	1,544,449
Total	2,990,432	42,056,275
7 Brown		
Excise Tax Reduction	573,486	8,223,681
Supplemental Tuition Support		740,722
City and Town Police and Fire Pensions		0
Build Indiana Fund Local Projects		1,169,221
Local Road and Street Account Distribution		156,800
Indiana Technology Fund	11,603	500,900
Total	585,089	10,791,323
8 <u>Carroll</u>		
Excise Tax Reduction	763,157	10,941,733
Supplemental Tuition Support		868,712
City and Town Police and Fire Pensions	4,495	67,479
Build Indiana Fund Local Projects		702,161
Local Road and Street Account Distribution		197,670
Indiana Technology Fund	13,709	630,984
Total	781,361	13,408,739
<u>9</u> <u>Cass</u>		
Excise Tax Reduction	1,213,540	18,880,413
Supplemental Tuition Support		2,260,380
City and Town Police and Fire Pensions	198,382	2,473,345
Build Indiana Fund Local Projects		3,288,510
Local Road and Street Account Distribution		396,142
Indiana Technology Fund	8,400	1,127,054
Wabash River Heritage		243,877
Total	1,420,322	28,669,722

<u>10</u> <u>Clark</u>		
Excise Tax Reduction	3,651,432	49,159,736
Supplemental Tuition Support		4,914,248
City and Town Police and Fire Pensions	377,786	4,516,468
Build Indiana Fund Local Projects		9,374,127
Local Road and Street Account Distribution		949,229
Indiana Technology Fund	54,024	2,289,384
Total	4,083,242	71,203,193
<u>11</u> <u>Clay</u>		
Excise Tax Reduction	902,852	12,470,499
Supplemental Tuition Support		1,515,188
City and Town Police and Fire Pensions	36,587	579,877
Build Indiana Fund Local Projects		1,697,778
Local Road and Street Account Distribution		256,535
Indiana Technology Fund	11,774	790,493
Total	951,213	17,310,370
12 Clinton		
<u>12</u> <u>Clinton</u> Excise Tax Reduction	1,090,128	16,119,926
Supplemental Tuition Support	1,090,128	1,993,146
City and Town Police and Fire Pensions	161,946	2,477,339
Build Indiana Fund Local Projects	101,940	1,730,231
Local Road and Street Account Distribution		325,726
Indiana Technology Fund	25,122	1,273,746
Total	1,277,196	23,920,114
12 Crowford		
13 <u>Crawford</u> Excise Tax Reduction	261,036	3,846,549
Supplemental Tuition Support	201,050	617,386
City and Town Police and Fire Pensions		017,500
Build Indiana Fund Local Projects		1,415,324
Local Road and Street Account Distribution		100,059
Indiana Technology Fund	11,760	607,960
Total	272,796	6,587,278
14 Devies		
14 Daviess Excise Tax Reduction	988,628	12,600,216
Supplemental Tuition Support	200,020	1,350,582
City and Town Police and Fire Pensions	43,089	676,959
Build Indiana Fund Local Projects	73,007	1,939,070
Local Road and Street Account Distribution		244,935
Indiana Technology Fund	16,070	856,793
Total	1,047,787	17,668,555
_ • • • • •		17,000,000

## 

15 Dearborn		
Excise Tax Reduction	1,915,412	25,163,602
Supplemental Tuition Support		2,562,385
City and Town Police and Fire Pensions	32,841	398,842
Build Indiana Fund Local Projects		1,422,109
Local Road and Street Account Distribution		451,055
Indiana Technology Fund	24,390	1,807,215
Total	1,972,643	31,805,208
<u>16 Decatur</u>		10 405 050
Excise Tax Reduction	876,710	12,495,853
Supplemental Tuition Support	17 1 60	1,414,236
City and Town Police and Fire Pensions	47,469	664,764
Build Indiana Fund Local Projects		2,326,311
Local Road and Street Account Distribution	14.252	236,036
Indiana Technology Fund	14,353	819,612
Total	938,532	17,956,812
<u>17</u> <u>DeKalb</u>		
Excise Tax Reduction	1,378,781	20,053,851
Supplemental Tuition Support		2,151,930
City and Town Police and Fire Pensions	21,989	278,792
Build Indiana Fund Local Projects		1,744,815
Local Road and Street Account Distribution		411,037
Indiana Technology Fund	30,035	1,651,821
Total	1,430,805	26,292,245
18 Delaware		
Excise Tax Reduction	3,637,460	53,528,709
Supplemental Tuition Support	-,,	6,006,536
City and Town Police and Fire Pensions	760,896	8,941,059
Build Indiana Fund Local Projects	· <b>,</b>	6,054,088
Local Road and Street Account Distribution		1,188,054
Indiana Technology Fund	33,282	2,872,804
Total	4,431,638	78,591,251
<u>19</u> <u>Dubois</u>		
Excise Tax Reduction	1,709,649	23,337,107
Supplemental Tuition Support		1,955,731
City and Town Police and Fire Pensions	30,351	365,761
Build Indiana Fund Local Projects		6,293,236
Local Road and Street Account Distribution		368,240
Indiana Technology Fund	19,667	1,378,083
Total	1,759,667	33,698,158

20 Elkhart		
Excise Tax Reduction	5,608,948	85,211,707
Supplemental Tuition Support		7,963,125
City and Town Police and Fire Pensions	821,588	9,740,239
Build Indiana Fund Local Projects		8,694,986
Local Road and Street Account Distribution		1,747,760
Indiana Technology Fund	46,976	4,683,974
Total	6,477,512	118,041,790
<u>21</u> <u>Fayette</u>		11 400 605
Excise Tax Reduction	662,650	11,428,685
Supplemental Tuition Support	226.006	1,546,130
City and Town Police and Fire Pensions	236,996	3,230,155
Build Indiana Fund Local Projects		2,435,628
Local Road and Street Account Distribution	0.250	270,661
Indiana Technology Fund	8,359	644,132
Total	908,005	19,555,391
<u>22</u> <u>Floyd</u>		
Excise Tax Reduction	2,798,343	38,283,314
Supplemental Tuition Support		3,413,799
City and Town Police and Fire Pensions	568,223	7,197,849
Build Indiana Fund Local Projects		4,141,661
Local Road and Street Account Distribution		704,153
Indiana Technology Fund	14,161	1,441,862
Total	3,380,727	55,182,639
23 Fountain		
<i>Excise Tax Reduction</i>	612,553	8,447,240
Supplemental Tuition Support	012,555	1,035,238
City and Town Police and Fire Pensions	14,143	127,256
Build Indiana Fund Local Projects	14,145	1,145,353
Local Road and Street Account Distribution		174,038
Indiana Technology Fund	9,266	590,207
Total	635,962	11,519,332
Total		11,517,552
24 <u>Franklin</u>		
Excise Tax Reduction	778,536	10,767,228
Supplemental Tuition Support		988,045
City and Town Police and Fire Pensions		0
Build Indiana Fund Local Projects		1,330,000
Local Road and Street Account Distribution		205,143
Indiana Technology Fund	7,333	609,135
Total	785,869	13,899,551

25 Fulton		
Excise Tax Reduction	717,209	10,356,822
Supplemental Tuition Support		857,778
City and Town Police and Fire Pensions	14,281	180,009
Build Indiana Fund Local Projects		1,377,539
Local Road and Street Account Distribution		201,599
Indiana Technology Fund	26,374	781,621
Total	757,864	13,755,368
<u>26 Gibson</u>	1 204 504	17 40 4 000
Excise Tax Reduction	1,306,506	17,486,008
Supplemental Tuition Support	50.210	1,588,280
City and Town Police and Fire Pensions	59,219	746,770
Build Indiana Fund Local Projects		2,437,421
Local Road and Street Account Distribution	20.754	314,453
Indiana Technology Fund	30,754	1,125,221
Total	1,396,479	23,698,153
<u>27</u> <u>Grant</u>		
Excise Tax Reduction	2,177,995	33,703,347
Supplemental Tuition Support		4,577,783
City and Town Police and Fire Pensions	348,646	5,081,005
Build Indiana Fund Local Projects		6,509,831
Local Road and Street Account Distribution		775,967
Indiana Technology Fund	20,124	2,046,241
Total	2,546,765	52,694,174
28 Greene		
Excise Tax Reduction	1,124,602	14,733,807
Supplemental Tuition Support	y y	1,961,863
City and Town Police and Fire Pensions	26,719	466,700
Build Indiana Fund Local Projects		1,563,302
Local Road and Street Account Distribution		306,033
Indiana Technology Fund	21,101	1,762,786
Total	1,172,422	20,794,491
<u>29 Hamilton</u>	10 550 245	
Excise Tax Reduction	18,750,345	182,571,307
Supplemental Tuition Support	000 000	6,261,205
City and Town Police and Fire Pensions	228,373	2,345,643
Build Indiana Fund Local Projects		2,565,285
Local Road and Street Account Distribution	10.051	1,625,835
Indiana Technology Fund	49,254	4,239,379
Total	19,027,972	199,608,654

## 

<u>30 Hancock</u>		
Excise Tax Reduction	3,256,414	41,834,872
Supplemental Tuition Support		2,809,927
City and Town Police and Fire Pensions	42,715	521,819
Build Indiana Fund Local Projects		2,910,064
Local Road and Street Account Distribution		575,438
Indiana Technology Fund	5,400	1,579,103
Total	3,304,529	50,231,223
31 Harrison		
Excise Tax Reduction	1,308,857	18,395,921
Supplemental Tuition Support		1,934,236
Build Indiana Fund Local Projects		1,381,596
Local Road and Street Account Distribution		345,851
Indiana Technology Fund	19,476	1,427,945
Total	1,328,333	23,485,548
<u>32</u> <u>Hendricks</u>	6711 255	70 715 610
Excise Tax Reduction	6,711,255	78,715,618 4,619,002
Supplemental Tuition Support	66,714	4,019,002 658,090
City and Town Police and Fire Pensions	00,714	3,930,485
Job Creation and Economic Development		
Build Indiana Fund Local Projects Local Road and Street Account Distribution		3,667,655
	61,110	952,947
Indiana Technology Fund Total	6,839,079	2,946,526
10tai	0,839,079	95,490,323
33 Henry		
Excise Tax Reduction	1,689,459	26,693,730
Supplemental Tuition Support		2,919,814
City and Town Police and Fire Pensions	171,270	2,890,708
Build Indiana Fund Local Projects		5,336,639
Local Road and Street Account Distribution		540,849
Indiana Technology Fund	19,164	1,668,721
Total	1,879,893	40,050,461
34 Howard		
Excise Tax Reduction	3,593,038	55,890,390
Supplemental Tuition Support		4,270,066
City and Town Police and Fire Pensions	910,866	11,521,603
Job Creation and Economic Development		1,800,000
Build Indiana Fund Local Projects		4,338,583
Local Road and Street Account Distribution		915,100
Indiana Technology Fund	15,163	2,185,633
Total	4,519,067	80,921,375

35 Huntington		
Excise Tax Reduction	1,259,197	18,406,658
Supplemental Tuition Support		2,100,520
City and Town Police and Fire Pensions	238,603	2,805,476
Build Indiana Fund Local Projects		2,166,236
Local Road and Street Account Distribution		373,281
Indiana Technology Fund	17,447	1,057,034
Total	1,515,247	26,909,205
36 Jackson		
Excise Tax Reduction	1,403,434	20,046,271
Supplemental Tuition Support		2,021,485
City and Town Police and Fire Pensions	133,666	1,447,066
Build Indiana Fund Local Projects		2,381,097
Local Road and Street Account Distribution		397,801
Indiana Technology Fund	15,883	1,373,354
Total	1,552,983	27,667,074
		<u>·</u>
37 Jasper		
Excise Tax Reduction	1,350,675	17,353,427
Supplemental Tuition Support	_,,	1,166,268
City and Town Police and Fire Pensions		2,830
Build Indiana Fund Local Projects		2,584,771
Local Road and Street Account Distribution		287,833
Indiana Technology Fund	15,420	937,320
Total	1,366,095	22,332,448
<u>38</u> <u>Jay</u>		
Excise Tax Reduction	577,405	8,456,771
Supplemental Tuition Support		1,310,482
City and Town Police and Fire Pensions	29,592	414,497
Build Indiana Fund Local Projects		3,337,620
Local Road and Street Account Distribution		221,516
Indiana Technology Fund	5,400	673,721
Total	612,397	14,414,607
<u>39</u> <u>Jefferson</u> Excise Tax Reduction	995,127	14,360,988
Supplemental Tuition Support	//J,121	1,548,854
City and Town Police and Fire Pensions	61,088	588,616
Build Indiana Fund Local Projects	01,000	1,426,048
Local Road and Street Account Distribution		290,948
Indiana Technology Fund	3,360	928,986
Total	1,059,575	19,144,440
	1,057,575	17,177,770

40 Jennings		
Excise Tax Reduction	752,991	11,055,243
Supplemental Tuition Support		1,448,874
City and Town Police and Fire Pensions	12,731	189,897
Build Indiana Fund Local Projects		1,668,570
Local Road and Street Account Distribution		237,856
Indiana Technology Fund	7,200	1,155,933
Total	772,922	15,756,373
41 Johnson		
Excise Tax Reduction	5,885,612	76,591,319
Supplemental Tuition Support		5,282,940
City and Town Police and Fire Pensions	146,563	1,515,334
Build Indiana Fund Local Projects		5,658,191
Local Road and Street Account Distribution		1,075,057
Indiana Technology Fund	101,080	3,085,054
Total	6,133,255	93,207,895
<u>42</u> <u>Knox</u>	1 000 070	17 772 026
Excise Tax Reduction	1,323,272	17,772,036
Supplemental Tuition Support		2,024,017
City and Town Police and Fire Pensions	122,340	1,700,610
Build Indiana Fund Local Projects		2,018,755
Local Road and Street Account Distribution		371,615
Indiana Technology Fund	15,761	1,330,565
Wabash River Heritage		295,391
Total	1,461,373	25,512,989
43 Kosciusko		
Excise Tax Reduction	2,672,798	37,695,286
Supplemental Tuition Support	2,072,790	3,491,066
City and Town Police and Fire Pensions	80,888	908,060
Build Indiana Fund Local Projects	00,000	9,791,504
Local Road and Street Account Distribution		742,974
Indiana Technology Fund	27,349	2,381,935
Total	2,781,035	55,010,825
44 Lagrange		
Excise Tax Reduction	789,377	12,180,756
Supplemental Tuition Support		1,256,041
City and Town Police and Fire Pensions		1,136,250
Build Indiana Fund Local Projects		7,352,372
Local Road and Street Account Distribution		240,204
Indiana Technology Fund	14,351	838,818
Total	803,728	23,004,441

45 Lake		
Excise Tax Reduction	17,957,762	237,250,286
Supplemental Tuition Support	1,,,,,,,,,	29,080,529
City and Town Police and Fire Pensions	4,414,253	58,812,668
Build Indiana Fund Local Projects	.,,	36,653,316
Local Road and Street Account Distribution		4,694,735
Indiana Technology Fund	55,907	16,213,222
Total	22,427,922	382,704,756
<u>46</u> <u>LaPorte</u>		
Excise Tax Reduction	4,007,764	57,361,990
Supplemental Tuition Support		5,737,825
City and Town Police and Fire Pensions	654,995	7,439,936
Build Indiana Fund Local Projects		13,576,449
Local Road and Street Account Distribution		1,165,245
Indiana Technology Fund	21,330	2,776,958
Total	4,684,089	88,058,403
47 Lawrence		
Excise Tax Reduction	1,550,924	21,128,410
Supplemental Tuition Support		4,154,805
City and Town Police and Fire Pensions	168,497	2,952,953
Build Indiana Fund Local Projects		2,141,709
Local Road and Street Account Distribution		437,640
Indiana Technology Fund	16,506	1,935,153
Total	1,735,927	32,750,669
48 Madison		
Excise Tax Reduction	4,592,308	72,810,775
Supplemental Tuition Support	,,,,,,,,,,,,,,,,,,,,,,,,,,,,,,,,,,,,,,,	7,182,410
City and Town Police and Fire Pensions	958,966	12,622,105
Build Indiana Fund Local Projects		6,950,539
Local Road and Street Account Distribution		1,400,432
Indiana Technology Fund	48,695	3,648,565
Total	5,599,969	104,614,826
49 Marion		
Excise Tax Reduction	30,843,325	458,555,287
Supplemental Tuition Support		36,075,483
City and Town Police and Fire Pensions	8,078,031	97,874,728
Job Creation and Economic Development		20,200,000
Build Indiana Fund Local Projects		43,929,486
Local Road and Street Account Distribution		9,015,621
Indiana Technology Fund	900,136	15,226,053
Total	39,821,492	680,876,658

Excise Tax Reduction         1.553.154         22.266.726           Supplemental Tuition Support         2.728.044         2.728.044           City and Town Police and Fire Pensions         46.796         555.658           Build Indiana Fund Local Projects         3.605.357         1.553.154         22.266.726           Total         44.827         1.398.275         1.644.777         30.971.759           51 Martin         2xiese Tax Reduction         336.618         4.573.707           Supplemental Tuition Support         667.838         2.119         90.633           Ruid Indiana Fund Local Projects         1.457.910         9.810           Local Road and Street Account Distribution         9.9810         6.300         653.873           Total         345.037         7.543.771         3.241.833         7.543.771           52 Mannet         1.156,943         17.526.234         8.2037         7.543.771           53 Mannet         1.156,943         17.526.234         8.2037         7.543.771           54 Manna Technology Fund         1.156,943         1.7526.234         8.201.90.203           55 Mannet         1.335.689         25.190.203         5.32.708           56 Mannee         1.800         1.656.997         1.335.689	50 Marshall		
City and Town Police and Fire Pensions $46,796$ $535,658$ Build Indiana Fund Local Projects $3,605,257$ Local Road and Street Account Distribution $44,827$ Indiana Technology Fund $44,827$ Total $1.644,777$ Sigplemental Tuition Support $667,338$ City and Town Police and Fire Pensions $2,119$ 9,0633Build Indiana Fund Local ProjectsLocal Road and Street Account Distribution $633,037$ Indiana Technology Fund $633,037$ Total $633,037$ 22 Miami $6,300$ Excise Tax Reduction $5,300$ Sigplemental Tuition Support $2,341,833$ City and Town Police and Fire Pensions $1,156,943$ Sigplemental Tuition Support $2,341,833$ City and Town Police and Fire Pensions $1,156,943$ 176,946 $2,141,551$ Build Indiana Fund Local Projects $1,171,780$ Local Road and Street Account Distribution $322,708$ Indiana Technology Fund $1,800$ 1,566,997 $3,933,429$ South Coll Robie Coll $5,251,90,203$ S3 Monroe $3,933,429$ Sa Monroe $5,421,195$ Local Road and Street Account Distribution $1,257,232$ Indiana Technology Fund $1,614,471$ Total $4,373,653$ S4 Montgomery $1,257,232$ Indiana Technology Fund $1,614,471$ Total $4,373,653$ S4 Montgomery $1,257,232$ Indiana Technology Fund $1,614,471$ Total $4,373,653$	Excise Tax Reduction	1,553,154	22,266,726
Build Indiana Fund Local Projects       3,605,357         Local Road and Street Account Distribution       437,700         Indiana Technology Fund       1,644,777         Total       1,644,777         S1 Martin       51         Excise Tax Reduction       336,618         Styptemental Tuition Support       667,838         City and Town Police and Fire Pensions       2,119         Build Indiana Fund Local Projects       1,457,910         Local Road and Street Account Distribution       99,810         Indiana Technology Fund       6,300         Total       345,037         S2 Mianti       1,156,943         Excise Tax Reduction       1,156,943         Street Account Distribution       1,234,833         City and Town Police and Fire Pensions       1,644,771         Build Indiane Fund Local Projects       1,171,780         Local Road and Street Account Distribution       1,232,639         Indiana Technology Fund       1,335,689       25,190,203         S3 Monrue       3,933,429       50,843,909         Supplemental Tuition Support       3,711,526       5,421,905         Supplemental Tuition Support       1,335,689       25,190,203         S4       Monrue       5,421,905	Supplemental Tuition Support		2,728,044
Local Road and Street Account Distribution437,700Indiana Technology Fund $44.827$ $1.398,275$ Total $1.644,777$ $30.971,759$ <b>51 Martin</b> $336.618$ $4.573,707$ Excise Tax Reduction $336.618$ $4.573,707$ Supplemental Tuition Support $667,838$ $2,119$ City and Town Police and Fire Pensions $2,119$ $90,633$ Build Indiana Tund Local Projects $1.457,910$ $99,810$ Local Road and Street Account Distribution $99,810$ $99,800$ Indiana Technology Fund $6.300$ $653.873$ Total $1.156,943$ $17,526,234$ Supplemental Tuition Support $2,341,833$ City and Town Police and Fire Pensions $176,946$ Indiana Fund Local Projects $1,171,780$ Local Road and Street Account Distribution $333,429$ Indiana Technology Fund $1.335,689$ 25,190,203 $393,429$ <b>53 Monce</b> $3,933,429$ Supplemental Tuition Support $1.614,4711$ Total $4,373,653$ <b>54 Monteonery</b> $5,421,195$ Excise Tax Reduction $1,257,232$ Indiana Technology Fund $1.614,4711$ Total $4,373,653$ <b>54 Monteonery</b> $5,421,195$ Local Road and Street Account Distribution $1,614,4711$ Total $4$	City and Town Police and Fire Pensions	46,796	535,658
Indiana Technology Fund $44,827$ $1,398,275$ Total $1,644,777$ $30,971,759$ 51 Martin $8xcise Tax Reduction$ $336,618$ $4,573,707$ Supplemental Tuition Support $667,838$ $2,119$ $90,633$ Build Indiana Fund Local Projects $1,457,910$ $99,810$ Local Road and Street Account Distribution $99,810$ $63,300$ $653,873$ Indiana Technology Fund $6,300$ $653,873$ $345,037$ $7,543,771$ 52 Minni $1,156,943$ $17,526,234$ $1,17,526,234$ Supplemental Tuition Support $2,341,833$ $176,946$ $2,141,551$ Build Indiana Fund Local Projects $1,17,780$ $3,52,708$ $1,17,786$ Local Road and Street Account Distribution $1,800$ $1,656,097$ $1,335,689$ $25,190,203$ 53 Monroe $2,93,429$ $50,843,909$ $3,933,429$ $50,843,909$ $5,921,90,203$ 54 Monteenery $44,274$ $5,057,071$ $1,006,252$ $1,002,353$ 54 Monteenery $44,274$ $5,057,071$ $1,006,252$ $1,002,353$ 54 Monteenery $4,373,653$ $67,554,424$ 54 Monteenery $1,257,232$ $17,952,770$ 54 Monteenery $1,257,232$ $17,952,770$ 55 Monteenery $1,257,232$ $17,952,770$ 56 Monteenery $1,257,232$ $17,952,770$ 57,770Supplemental Tuition Support $1,257,232$ $17,952,770$ 58,91012 $1,264,814$ $2,49,023$ $2,49,023$ 59,012 $1,261,234$ $3,9012$ <	Build Indiana Fund Local Projects		3,605,357
Total         1,644,777         30,971,759           51 Martin Excise Tax Reduction         336,618         4,573,707           Supplemental Tuition Support         667,838           City and Town Police and Fire Pensions         2,119         90,633           Build Indiana Fund Local Projects         1,457,910           Local Road and Street Account Distribution         99,810           Indiana Technology Fund         6,300         653,873           Total         345,037         7,543,771           52 Miani         1,156,943         17,526,234           Supplemental Tuition Support         2,341,833         2,341,833           City and Town Police and Fire Pensions         1176,946         2,141,51           Build Indiana Technology Fund         1,556,943         17,526,234           Local Road and Street Account Distribution         1,556,943         17,526,234           Indiana Technology Fund         1,800         1,556,097           Total         1,800         1,656,097           Sopplemental Tuition Support         3,933,429         50,843,909           Supplemental Tuition Support         3,933,429         50,843,909           Supplemental Tuition Support         1,066,252         1,062,52           Indiana Technology Fund	Local Road and Street Account Distribution		437,700
51 MartinExcise Tax Reduction $336,618$ $4,573,707$ Supplemental Tuition Support $667,838$ City and Town Police and Fire Pensions $2,119$ $90,633$ Build Indiana Fund Local Projects $1,457,910$ Local Road and Street Account Distribution $99,810$ Indiana Technology Fund $6,300$ $653,873$ Total $345,037$ $7,543,771$ 52 Miami $2,341,833$ $City and Town Police and Fire Pensions1,156,943I Total1,56,94317,526,234Supplemental Tuition Support2,341,833City and Town Police and Fire Pensions1,69,646Local Road and Street Account Distribution352,708Indiana Technology Fund1,8001,656,097Total1,335,68925,190,20353 Monroe3,933,42950,843,909Supplemental Tuition Support3,933,42950,843,909Supplemental Tuition Support1,006,2521,11,195Local Road and Street Account Distribution1,006,2521,614,471Total4,373,65367,654,42454 Montgomery1,257,23217,952,770Supplemental Tuition Support1,257,23217,952,770Supplemental Tuition Support1,257,23217,952,770Supplemental Tuition Support1,257,53217,952,770Supplemental Tuition Support1,257,23217,952,770Supplemental Tuition Support1,257,5382,499,02354Montgomery1,257,598$	Indiana Technology Fund	44,827	1,398,275
Excise Tax Reduction $336,618$ $4,573,707$ Supplemental Tuition Support $667,838$ City and Town Police and Fire Pensions $2,119$ Build Indiana Fund Local Projects $1,457,910$ Local Road and Street Account Distribution $99,810$ Indiana Technology Fund $6,300$ Total $345,037$ <b>52</b> Miami $1,156,943$ Excise Tax Reduction $1,156,943$ Supplemental Tuition Support $2,341,833$ City and Town Police and Fire Pensions $17,526,234$ Supplemental Tuition Support $2,341,833$ City and Town Police and Fire Pensions $17,526,234$ Build Indiana Fund Local Projects $1,171,780$ Local Road and Street Account Distribution $352,708$ Indiana Technology Fund $1,335,689$ Z5,190,203 $393,429$ 50< Monroe $3,933,429$ Supplemental Tuition Support $3,933,429$ Supplemental Tuition Support $1,066,252$ Indiana Technology Fund $1,066,252$ Indiana Technology Fund $1,006,252$ Indiana Technology Fund $1,066,252$ Indiana Technology Fund $1,066,252$ Indiana Technology Fund $1,066,252$ Indiana Technology Fund $1,257,232$ Total $43,373,653$ 51MontgomeryExcise Tax Reduction $1,257,232$ Indiana Technology Fund $1,065,257,88$ City and Town Police and Fire Pensions $12,8021$ Indiana Fund Local Projects $2,499,023$ Local Road and Street Account Dis	Total	1,644,777	30,971,759
Excise Tax Reduction $336,618$ $4,573,707$ Supplemental Tuition Support $667,838$ City and Town Police and Fire Pensions $2,119$ Build Indiana Fund Local Projects $1,457,910$ Local Road and Street Account Distribution $99,810$ Indiana Technology Fund $6,300$ Total $345,037$ <b>52</b> Miami $1,156,943$ Excise Tax Reduction $1,156,943$ Supplemental Tuition Support $2,341,833$ City and Town Police and Fire Pensions $17,526,234$ Supplemental Tuition Support $2,341,833$ City and Town Police and Fire Pensions $17,526,234$ Build Indiana Fund Local Projects $1,171,780$ Local Road and Street Account Distribution $352,708$ Indiana Technology Fund $1,335,689$ Z5,190,203 $393,429$ 50< Monroe $3,933,429$ Supplemental Tuition Support $3,933,429$ Supplemental Tuition Support $1,066,252$ Indiana Technology Fund $1,066,252$ Indiana Technology Fund $1,006,252$ Indiana Technology Fund $1,066,252$ Indiana Technology Fund $1,066,252$ Indiana Technology Fund $1,066,252$ Indiana Technology Fund $1,257,232$ Total $43,373,653$ 51MontgomeryExcise Tax Reduction $1,257,232$ Indiana Technology Fund $1,065,257,88$ City and Town Police and Fire Pensions $12,8021$ Indiana Fund Local Projects $2,499,023$ Local Road and Street Account Dis			
Excise Tax Reduction $336,618$ $4,573,707$ Supplemental Tuition Support $667,838$ City and Town Police and Fire Pensions $2,119$ Build Indiana Fund Local Projects $1,457,910$ Local Road and Street Account Distribution $99,810$ Indiana Technology Fund $6,300$ Total $345,037$ <b>52</b> Miami $1,156,943$ Excise Tax Reduction $1,156,943$ Supplemental Tuition Support $2,341,833$ City and Town Police and Fire Pensions $17,526,234$ Supplemental Tuition Support $2,341,833$ City and Town Police and Fire Pensions $17,526,234$ Build Indiana Fund Local Projects $1,171,780$ Local Road and Street Account Distribution $352,708$ Indiana Technology Fund $1,335,689$ Z5,190,203 $393,429$ 50< Monroe $3,933,429$ Supplemental Tuition Support $3,933,429$ Supplemental Tuition Support $1,066,252$ Indiana Technology Fund $1,066,252$ Indiana Technology Fund $1,006,252$ Indiana Technology Fund $1,066,252$ Indiana Technology Fund $1,066,252$ Indiana Technology Fund $1,066,252$ Indiana Technology Fund $1,257,232$ Total $43,373,653$ 51MontgomeryExcise Tax Reduction $1,257,232$ Indiana Technology Fund $1,065,257,88$ City and Town Police and Fire Pensions $12,8021$ Indiana Fund Local Projects $2,499,023$ Local Road and Street Account Dis	51 Martin		
Supplemental Tuition Support667,838City and Town Police and Fire Pensions2,11990,633Build Indiana Fund Local Projects1,457,910Local Road and Street Account Distribution99,810Indiana Technology Fund6,300653,873Total345,0377,543,771Supplemental Tuition SupportExcise Tax Reduction1,156,94317,526,234Supplemental Tuition Support2,341,833City and Town Police and Fire Pensions176,9462,141,551Build Indiana Fund Local Projects1,171,780Local Road and Street Account Distribution352,708Indiana Technology Fund1,8001,656,097Total1,335,68925,190,203Supplemental Tuition SupportSysplemental Tuition Support3,933,429So,843,909Supplemental Tuition Support3,711,526City and Town Police and Fire Pensions440,2245,057,071Build Indiana Fund Local Projects440,2245,057,071Build Road and Street Account Distribution1,006,253Indiana Technology Fund1,614,471Total4,373,65367,654,424Strike Tax ReductionSupplemental Tuition SupportLocal Road and Street Account Distribution1,257,232Indiana Technology Fund1,614,471Total4,373,65367,654,424Supplemental Tuition SupportLocal Road and Street Account Distribution1,267,798City and Town Police and Fi		336,618	4,573,707
City and Town Police and Fire Pensions $2,119$ $90,633$ Build Indiana Fund Local Projects $1,457,910$ Local Road and Street Account Distribution $9,810$ Indiana Technology Fund $6,300$ Excise Tax Reduction $1,156,943$ Total $2,341,833$ City and Town Police and Fire Pensions $1,156,943$ Build Indiana Fund Local Projects $1,17,780$ Build Indiana Fund Local Projects $1,171,780$ Local Road and Street Account Distribution $352,708$ Indiana Technology Fund $1,800$ Local Road and Street Account Distribution $352,708$ Build Indiana Fund Local Projects $1,800$ Local Road and Street Account Distribution $3,52,708$ Indiana Technology Fund $1,800$ Local Road and Street Account Distribution $3,731,526$ Supplemental Tuition Support $3,933,429$ Supplemental Tuition Support $3,711,526$ City and Town Police and Fire Pensions $440,224$ Sourd Local Road and Street Account Distribution $1,006,252$ Indiana Technology Fund $1,614,471$ Total $4,373,653$ G7,654,424 $1,614,471$ Total $1,257,232$ Supplemental Tuition Support $1,257,232$ Indiana Technology Fund $1,265,798$ City and Town Police and Fire Pensions $128,021$ Supplemental Tuition Support $1,257,232$ Local Road and Street Account Distribution $1,265,798$ City and Town Police and Fire Pensions $128,021$ Local Road and	Supplemental Tuition Support		
Build Indiana Fund Local Projects1,457,910Local Road and Street Account Distribution99,810Indiana Technology Fund $6,300$ Total $345,037$ <b>52</b> Miami $1,156,943$ Excise Tax Reduction $1,156,943$ Supplemental Tuition Support $2,341,833$ City and Town Police and Fire Pensions $176,946$ Datal Indiana Technology Fund $1,800$ Indiana Technology Fund $1,006,252$ Indiana Technology Fund $1,006,252$ Indiana Technology Fund $1,006,252$ Indiana Technology Fund $1,614,471$ Total $4,373,653$ <b>54</b> Montgomery $1,257,232$ <b>54</b> Montgomery $1,257,232$ Excise Tax Reduction $1,257,232$ Supplemental Tuition Support $1,614,471$ Total $1,257,232$ <b>54</b> Montgomery $1,267,232$ Excise Tax Reduction $1,257,232$ Supplemental Tuition Support $1,257,232$ City and Town Police and Fire Pensions $128,021$ Local Road and Street Account Distribution $1,257,232$ Indiana Technology Fund $1,257,232$ Indiana Techn		2.119	
Local Road and Street Account Distribution99,810Indiana Technology Fund $6,300$ $653,873$ Total $345,037$ $7,543,771$ <b>52 Miami</b> $1,156,943$ $17,526,234$ Supplemental Tuition Support $2,341,833$ City and Town Police and Fire Pensions $17,526,234$ Build Indiana Fund Local Projects $1,171,780$ Local Road and Street Account Distribution $352,708$ Indiana Technology Fund $1,800$ $1.656,097$ Total $1,335,689$ $25,190,203$ <b>53 Monroe</b> $3,933,429$ $50,843,909$ Supplemental Tuition Support $3,933,429$ $50,843,909$ Supplemental Tuition Support $3,711,526$ City and Town Police and Fire Pensions $440,224$ $5,057,071$ Build Indiana Technology Fund $1,614,471$ Total $4,373,653$ $67,654,424$ <b>54 Montgomery</b> $1,257,232$ $17,952,770$ Supplemental Tuition Support $1,614,471$ $1,614,471$ Total $1,257,232$ $17,952,770$ Supplemental Tuition Support $1,65,798$ $1,267,232$ City and Town Police and Fire Pensions $128,021$ $1,624,814$ Build Indiana Fund Local Projects $2,499,023$ Local Road and Street Account Distribution $1,257,232$ $17,952,770$ Supplemental Tuition Support $1,765,798$ $1,624,814$ Build Indiana Fund Local Projects $2,499,023$ $25,0021$ Local Road and Street Account Distribution $359,002$ $1,624,814$ Build Indiana Fund L	-	, -	
Indiana Technology Fund         6.300         653,873           Total         345,037         7,543,771           52         Miami         1,156,943         17,526,234           Supplemental Tuition Support         2,341,833         2,341,833           City and Town Police and Fire Pensions         176,946         2,141,551           Build Indiana Fund Local Projects         1,171,780         252,708           Local Road and Street Account Distribution         352,708         352,708           Indiana Technology Fund         1,335,689         25,190,203           53         Monroe         3,933,429         50,843,909           Supplemental Tuition Support         3,933,429         50,843,909           Supplemental Tuition Support         3,711,526         City and Town Police and Fire Pensions           Supplemental Tuition Support         1,006,252         Indiana Technology Fund           Total         1,614,4711         1,614,4711           Total         4,373,653         67,654,424           54         Montgomery         1,257,232         17,952,770           Supplemental Tuition Support         1,265,798         1,654,814           City and Town Police and Fire Pensions         128,021         1,624,814           Build Indi	•		
Total         345,037         7,543,771           52 Miami         I,156,943         17,526,234           Supplemental Tuition Support         2,341,833         176,946         2,141,551           Build Indiana Fund Local Projects         1,177,800         1,556,097         1,177,800           Local Road and Street Account Distribution         352,708         1,171,780         352,708           Indiana Technology Fund         1,800         1,656,097         1,335,689         25,190,203           53 Monroe         3,933,429         50,843,909         3,711,526         City and Town Police and Fire Pensions         440,224         5,057,071           Build Indiana Fund Local Projects         5,421,195         Local Road and Street Account Distribution         1,064,274         5,057,071           Build Indiana Fund Local Projects         5,421,195         Local Road and Street Account Distribution         1,064,274           Total         4,373,653         67,654,424         1,614,471           Total         1,257,232         17,952,770           Supplemental Tuition Support         1,765,798         1,765,798           City and Town Police and Fire Pensions         128,021         1,624,814           Build Indiana Fund Local Projects         2,499,023         2,499,023		6,300	
52MianiExcise Tax Reduction1,156,94317,526,234Supplemental Tuition Support2,341,833City and Town Police and Fire Pensions176,9462,141,551Build Indiana Fund Local Projects1,171,780Local Road and Street Account Distribution352,708Indiana Technology Fund1,335,68925,190,20353Monroe3,933,42950,843,909Supplemental Tuition Support3,711,5263,711,526City and Town Police and Fire Pensions440,2245,057,071Build Indiana Fund Local Projects5,421,1951,006,252Indiana Technology Fund1,614,4711,014,471Total4,373,65367,654,42454Montgomery1,257,23217,952,770Supplemental Tuition Support1,765,7981,765,798City and Town Police and Fire Pensions128,0211,624,814Build Indiana Technology Fund1,257,23217,952,770Supplemental Tuition Support1,765,7982,499,023Local Road and Street Account Distribution1,257,23217,952,770Supplemental Tuition Support1,614,8142,499,023Local Road and Street Account Distribution2,390,232,499,023Local Road and Street Account Distribution359,0122,499,023Local Road and Street Account Distribution359,012359,012Indiana Technology Fund1,257,234359,012			
Excise Tax Reduction $1,156,943$ $17,526,234$ Supplemental Tuition Support $2,341,833$ City and Town Police and Fire Pensions $176,946$ $2,141,551$ Build Indiana Fund Local Projects $1,171,780$ Local Road and Street Account Distribution $352,708$ Indiana Technology Fund $1,800$ $1.656,097$ Total $1,335,689$ $25,190,203$ 53Monroe $3,933,429$ $50,843,909$ Supplemental Tuition Support $3,933,429$ $50,843,909$ Supplemental Tuition Support $3,711,526$ $5,421,195$ Local Road and Street Account Distribution $1,006,252$ $1,614,471$ Total $4,373,653$ $67,654,424$ 54Montgomery $1,257,232$ $17,952,770$ Supplemental Tuition Support $1,257,232$ </th <th></th> <th></th> <th></th>			
Excise Tax Reduction $1,156,943$ $17,526,234$ Supplemental Tuition Support $2,341,833$ City and Town Police and Fire Pensions $176,946$ $2,141,551$ Build Indiana Fund Local Projects $1,171,780$ Local Road and Street Account Distribution $352,708$ Indiana Technology Fund $1,800$ $1.656,097$ Total $1,335,689$ $25,190,203$ 53Monroe $3,933,429$ $50,843,909$ Supplemental Tuition Support $3,933,429$ $50,843,909$ Supplemental Tuition Support $3,711,526$ $5,421,195$ Local Road and Street Account Distribution $1,006,252$ $1,614,471$ Total $4,373,653$ $67,654,424$ 54Montgomery $1,257,232$ $17,952,770$ Supplemental Tuition Support $1,257,232$ </th <th>52 Miami</th> <th></th> <th></th>	52 Miami		
Supplemental Tuition Support2,341,833City and Town Police and Fire Pensions176,946Build Indiana Fund Local Projects1,171,780Local Road and Street Account Distribution352,708Indiana Technology Fund1,800Total1,335,689253 MonroeExcise Tax Reduction3,933,429Supplemental Tuition Support3,933,429Supplemental Tuition Support3,711,526City and Town Police and Fire Pensions440,224Supplemental Tuition Support5,421,195Local Road and Street Account Distribution1,006,252Indiana Technology Fund1,614,471Total4,373,65354Montgomery54MontgomerySupplemental Tuition Support1,257,232City and Town Police and Fire Pensions1,257,232Indiana Technology Fund1,624,814Build Indiana Fund Local Projects1,624,814Supplemental Tuition Support1,624,814Build Indiana Fund Local Projects2,499,023Local Road and Street Account Distribution1,257,232Indiana Technology Fund1,624,814Build Indiana Fund Local Projects2,499,023Local Road and Street Account Distribution359,012Indiana Technology Fund359,012Indiana Technology Fund359,012		1 156 943	17 526 234
City and Town Police and Fire Pensions $176,946$ $2,141,551$ Build Indiana Fund Local Projects $1,171,780$ Local Road and Street Account Distribution $352,708$ Indiana Technology Fund $1,800$ $1,656,097$ Total $1,335,689$ $25,190,203$ <b>53 Monroe</b> $3,933,429$ $50,843,909$ Supplemental Tuition Support $3,933,429$ $50,843,909$ Supplemental Tuition Support $3,711,526$ City and Town Police and Fire Pensions $440,224$ $5,057,071$ Build Indiana Fund Local Projects $5,421,195$ Local Road and Street Account Distribution $1,006,252$ Indiana Technology Fund $1,614,4711$ Total $4,373,653$ $67,654,424$ <b>54 Montgomerv</b> $1,257,232$ $17,952,770$ Supplemental Tuition Support $1,257,232$ $17,952,770$ Supplemental Tuition Support $1,264,814$ Build Indiana Fund Local Projects $2,499,023$ Local Road and Street Account Distribution $359,012$ Indiana Technology Fund $359,012$ Indiana Fund Local Projects $2,499,023$ Local Road and Street Account Distribution $359,012$ Indiana Fund Local Projects $2,499,023$ Local Road and Street Account Distribution $359,012$ Indiana Technology Fund $8,550$ $1,127,534$		1,150,945	
Build Indiana Fund Local Projects $1,171,780$ Local Road and Street Account Distribution $352,708$ Indiana Technology Fund $1,800$ Total $1,335,689$ 53 MonroeExcise Tax Reduction $3,933,429$ Supplemental Tuition Support $3,711,526$ City and Town Police and Fire Pensions $440,224$ Supplemental Tuition Support $5,421,195$ Local Road and Street Account Distribution $1,614,4711$ Total $1,614,4711$ Total $4,373,653$ 54 Montgomery $1,257,232$ Excise Tax Reduction $1,257,232$ Supplemental Tuition Support $1,614,4711$ Total $4,373,653$ 54 Montgomery $1,257,232$ Excise Tax Reduction $1,257,232$ Supplemental Tuition Support $1,765,798$ City and Town Police and Fire Pensions $128,021$ Indiana Fund Local Projects $2,499,023$ Local Road and Street Account Distribution $359,012$ Indiana Fund Local Projects $2,499,023$ Local Road and Street Account Distribution $359,012$ Indiana Fund Local Projects $2,499,023$ Local Road and Street Account Distribution $359,012$ Indiana Technology Fund $8,550$ Local Road and Street Account Distribution $359,012$	••• ••	176 946	
Local Road and Street Account Distribution $352,708$ Indiana Technology Fund $1,800$ $1,656,097$ Total $1,335,689$ $25,190,203$ <b>53 Monroe</b> $3,933,429$ $50,843,909$ Supplemental Tuition Support $3,933,429$ $50,843,909$ Supplemental Tuition Support $3,711,526$ City and Town Police and Fire Pensions $440,224$ $5,057,071$ Build Indiana Fund Local Projects $5,421,195$ Local Road and Street Account Distribution $1,006,252$ Indiana Technology Fund $1,614,471$ Total $4,373,653$ $67,654,424$ <b>54 Montgomery</b> $1,257,232$ $17,952,770$ Supplemental Tuition Support $1,257,232$ $1,27,534$ Build Indiana Fund Local Projects $2,499,023$ $2,499,023$ Local Road and Street Account Distribution $359,012$ $359,012$ Indiana Technology Fund $8,550$ $1,127,534$	-	170,940	
Indiana Technology Fund       1,800       1,656,097         Total       1,335,689       25,190,203         53 Monroe       3,933,429       50,843,909         Supplemental Tuition Support       3,711,526         City and Town Police and Fire Pensions       440,224       5,057,071         Build Indiana Fund Local Projects       5,421,195       1,006,252         Indiana Technology Fund       1,614,471       1,614,471         Total       4,373,653       67,654,424         54 Montgomery       1,257,232       17,952,770         Supplemental Tuition Support       1,765,798         City and Town Police and Fire Pensions       128,021       1,624,814         Build Indiana Fund Local Projects       2,499,023       2,499,023         Local Road and Street Account Distribution       359,012       1,624,814         Build Indiana Fund Local Projects       2,499,023       2,499,023         Local Road and Street Account Distribution       359,012       1,127,534	•		
Total         1,335,689         25,190,203           53 Monroe         3,933,429         50,843,909           Supplemental Tuition Support         3,933,429         3,711,526           City and Town Police and Fire Pensions         440,224         5,057,071           Build Indiana Fund Local Projects         5,421,195         5,421,195           Local Road and Street Account Distribution         1,006,252         1,614,471           Total         4,373,653         67,654,424           54 Montgomery         1,257,232         17,952,770           Supplemental Tuition Support         1,624,814         1,624,814           Build Indiana Fund Local Projects         2,499,023         2,499,023           Local Road and Street Account Distribution         359,012         1,624,814           Build Indiana Fund Local Projects         2,499,023         2,499,023           Local Road and Street Account Distribution         359,012         359,012           Indiana Technology Fund         3,550         1,127,534		1 800	
53 MonroeExcise Tax Reduction3,933,429Supplemental Tuition Support3,711,526City and Town Police and Fire Pensions440,2245,057,0713,11,526City and Town Police and Fire Pensions440,2245,057,0715,421,195Local Road and Street Account Distribution1,006,252Indiana Technology Fund1,614,471Total4,373,65367,654,42454 MontgomeryExcise Tax Reduction1,257,232Supplemental Tuition Support1,765,798City and Town Police and Fire Pensions128,0211,624,814Build Indiana Fund Local Projects2,499,023Local Road and Street Account Distribution359,012Indiana Technology Fund359,012Indiana Technology Fund359,012			
Excise Tax Reduction3,933,42950,843,909Supplemental Tuition Support3,711,526City and Town Police and Fire Pensions440,2245,057,071Build Indiana Fund Local Projects5,421,195Local Road and Street Account Distribution1,006,252Indiana Technology Fund1,614,471Total4,373,65354 Montgomery1,257,232Excise Tax Reduction1,257,232Supplemental Tuition Support1,765,798City and Town Police and Fire Pensions128,021Build Indiana Fund Local Projects2,499,023Local Road and Street Account Distribution359,012Indiana Technology Fund359,012Indiana Technology Fund359,012			- , - ,
Excise Tax Reduction3,933,42950,843,909Supplemental Tuition Support3,711,526City and Town Police and Fire Pensions440,2245,057,071Build Indiana Fund Local Projects5,421,195Local Road and Street Account Distribution1,006,252Indiana Technology Fund1,614,471Total4,373,65354 Montgomery1,257,232Excise Tax Reduction1,257,232Supplemental Tuition Support1,765,798City and Town Police and Fire Pensions128,021Build Indiana Fund Local Projects2,499,023Local Road and Street Account Distribution359,012Indiana Technology Fund359,012Indiana Technology Fund359,012	53 Monroe		
Supplemental Tuition Support3,711,526City and Town Police and Fire Pensions440,2245,057,071Build Indiana Fund Local Projects5,421,195Local Road and Street Account Distribution1,006,252Indiana Technology Fund1,614,471Total4,373,65354 Montgomery1,257,232Excise Tax Reduction1,257,232Supplemental Tuition Support1,765,798City and Town Police and Fire Pensions128,021Build Indiana Fund Local Projects2,499,023Local Road and Street Account Distribution359,012Indiana Technology Fund359,012Indiana Technology Fund359,012		3.933.429	50.843.909
City and Town Police and Fire Pensions440,2245,057,071Build Indiana Fund Local Projects5,421,195Local Road and Street Account Distribution1,006,252Indiana Technology Fund1,614,471Total4,373,65354 Montgomery67,654,424Excise Tax Reduction1,257,232Supplemental Tuition Support1,765,798City and Town Police and Fire Pensions128,021Build Indiana Fund Local Projects2,499,023Local Road and Street Account Distribution359,012Indiana Technology Fund8,550Indiana Technology Fund1,27,534		c,, cc,,	
Build Indiana Fund Local Projects5,421,195Local Road and Street Account Distribution1,006,252Indiana Technology Fund1,614,471Total4,373,65354MontgomeryExcise Tax Reduction1,257,232Supplemental Tuition Support1,765,798City and Town Police and Fire Pensions128,021Build Indiana Fund Local Projects2,499,023Local Road and Street Account Distribution359,012Indiana Technology Fund8,5501,127,534	••• ••	440.224	
Local Road and Street Account Distribution       1,006,252         Indiana Technology Fund       1,614,471         Total       4,373,653       67,654,424         54       Montgomery       1,257,232       17,952,770         Supplemental Tuition Support       1,765,798       1,765,798         City and Town Police and Fire Pensions       128,021       1,624,814         Build Indiana Fund Local Projects       2,499,023       2,499,023         Local Road and Street Account Distribution       359,012       359,012         Indiana Technology Fund       8,550       1,127,534			
Indiana Technology Fund       1,614,471         Total       4,373,653       67,654,424         54       Montgomery       1,257,232       17,952,770         Supplemental Tuition Support       1,765,798       1,765,798         City and Town Police and Fire Pensions       128,021       1,624,814         Build Indiana Fund Local Projects       2,499,023       359,012         Local Road and Street Account Distribution       359,012       1,127,534			
Total         4,373,653         67,654,424           54 Montgomery         Excise Tax Reduction         1,257,232         17,952,770           Supplemental Tuition Support         1,765,798         1,765,798           City and Town Police and Fire Pensions         128,021         1,624,814           Build Indiana Fund Local Projects         2,499,023         2,499,023           Local Road and Street Account Distribution         359,012         359,012           Indiana Technology Fund         8,550         1,127,534			
Excise Tax Reduction1,257,23217,952,770Supplemental Tuition Support1,765,798City and Town Police and Fire Pensions128,0211,624,814Build Indiana Fund Local Projects2,499,023Local Road and Street Account Distribution359,012Indiana Technology Fund8,5501,127,534		4,373,653	
Excise Tax Reduction1,257,23217,952,770Supplemental Tuition Support1,765,798City and Town Police and Fire Pensions128,0211,624,814Build Indiana Fund Local Projects2,499,023Local Road and Street Account Distribution359,012Indiana Technology Fund8,5501,127,534			
Supplemental Tuition Support1,765,798City and Town Police and Fire Pensions128,021Build Indiana Fund Local Projects2,499,023Local Road and Street Account Distribution359,012Indiana Technology Fund8,550	54 Montgomery		
City and Town Police and Fire Pensions128,0211,624,814Build Indiana Fund Local Projects2,499,023Local Road and Street Account Distribution359,012Indiana Technology Fund8,5501,127,534	Excise Tax Reduction	1,257,232	17,952,770
Build Indiana Fund Local Projects2,499,023Local Road and Street Account Distribution359,012Indiana Technology Fund8,5501,127,534	Supplemental Tuition Support		1,765,798
Local Road and Street Account Distribution359,012Indiana Technology Fund8,5501,127,534	City and Town Police and Fire Pensions	128,021	1,624,814
Indiana Technology Fund8,5501,127,534	Build Indiana Fund Local Projects		2,499,023
Indiana Technology Fund 8,550 1,127,534			359,012
	Indiana Technology Fund	8,550	
		1,393,803	25,328,951

55 Morgan		
Excise Tax Reduction	2,747,472	37,996,691
Supplemental Tuition Support		3,493,479
City and Town Police and Fire Pensions	55,766	684,712
Build Indiana Fund Local Projects		2,618,383
Local Road and Street Account Distribution		630,692
Indiana Technology Fund	14,858	1,792,629
Total	2,818,096	47,216,585
<u>56</u> <u>Newton</u> Excise Tax Reduction	584,516	7,852,645
Supplemental Tuition Support	564,510	878,432
City and Town Police and Fire Pensions		0
Build Indiana Fund Local Projects		2,492,988
Local Road and Street Account Distribution		150,822
Indiana Technology Fund	9,000	705,196
Total	593,516	12,080,083
		12,000,000
57 Noble		
Excise Tax Reduction	1,356,782	20,377,267
Supplemental Tuition Support		2,324,521
City and Town Police and Fire Pensions	23,265	311,894
Build Indiana Fund Local Projects		3,366,326
Local Road and Street Account Distribution		410,072
Indiana Technology Fund	31,968	1,351,133
Total	1,412,015	28,141,214
58 Ohio		
Excise Tax Reduction	206,768	2,891,411
Supplemental Tuition Support		345,335
City and Town Police and Fire Pensions		0
Build Indiana Fund Local Projects		325,067
Local Road and Street Account Distribution		54,612
Indiana Technology Fund	4,500	379,009
Total	211,268	3,995,434
50 Orange		
59 Orange Excise Tax Reduction	641,704	8 583 310
Excise Tax Reduction Supplemental Tuition Support	041,704	8,583,310 1,105,941
City and Town Police and Fire Pensions		1,105,941
Build Indiana Fund Local Projects		1,075,568
Local Road and Street Account Distribution		1,075,508
Indiana Technology Fund	10,440	960,838
Total	652,144	11,898,840
		11,070,040

<u>60 Owen</u>		
Excise Tax Reduction	640,998	8,973,111
Supplemental Tuition Support		1,012,737
City and Town Police and Fire Pensions		0
Build Indiana Fund Local Projects		1,138,709
Local Road and Street Account Distribution		186,703
Indiana Technology Fund	5,040	837,082
Total	646,038	12,148,341
(1 Dayles		
61 Parke Excise Tax Reduction	531,050	7,665,457
Supplemental Tuition Support	551,050	823,801
City and Town Police and Fire Pensions		023,001
Build Indiana Fund Local Projects		895,100
Local Road and Street Account Distribution		147,344
Indiana Technology Fund	3,510	774,722
Total	534,560	10,306,423
<u>62 Perry</u>		
Excise Tax Reduction	581,118	8,282,036
Supplemental Tuition Support		1,181,805
City and Town Police and Fire Pensions	17,054	166,416
Build Indiana Fund Local Projects		3,009,321
Local Road and Street Account Distribution		172,988
Indiana Technology Fund	15,264	948,185
Total	613,436	13,760,751
<u>63 Pike</u>		
Excise Tax Reduction	444,860	5,982,741
Supplemental Tuition Support		505,836
City and Town Police and Fire Pensions	1,184	25,614
Build Indiana Fund Local Projects	<b>,</b> -	1,446,943
Local Road and Street Account Distribution		122,469
Indiana Technology Fund		372,696
Total	446,044	8,456,300
64 Porter Excise Tax Reduction	7,522,974	94,326,965
Excise Tax Reduction Supplemental Tuition Support	1,322,714	7,357,227
City and Town Police and Fire Pensions	352,320	3,666,192
Build Indiana Fund Local Projects	552,520	14,525,888
Local Road and Street Account Distribution		1,461,558
Indiana Technology Fund	64,145	3,775,295
Total	7,939,439	125,113,124
		, ,

65 Posey		
Excise Tax Reduction	1,148,862	15,282,760
Supplemental Tuition Support		1,078,029
City and Town Police and Fire Pensions	27,044	379,049
Build Indiana Fund Local Projects		3,836,183
Local Road and Street Account Distribution		255,932
Indiana Technology Fund	21,300	997,264
Total	1,197,206	21,829,216
<u>66</u> <u>Pulaski</u> Excise Tax Reduction	487,031	6,802,356
Supplemental Tuition Support	487,031	728,182
City and Town Police and Fire Pensions		0
Build Indiana Fund Local Projects		765,154
Local Road and Street Account Distribution		131,620
Indiana Technology Fund	11,264	623,255
Total	498,295	9,050,568
		7,000,000
<u>67</u> Putnam		
Excise Tax Reduction	1,191,990	17,044,092
Supplemental Tuition Support		1,906,393
City and Town Police and Fire Pensions	30,401	427,985
Build Indiana Fund Local Projects		1,008,802
Local Road and Street Account Distribution		301,888
Indiana Technology Fund	23,090	1,302,576
Total	1,245,481	21,991,736
68 Randolph		
Excise Tax Reduction	802,970	11,487,361
Supplemental Tuition Support	,,,,,,,,,,,,,,,,,,,,,,,,,,,,,,,,,,,,	1,668,326
City and Town Police and Fire Pensions	145,314	1,489,639
Build Indiana Fund Local Projects		2,661,659
Local Road and Street Account Distribution		284,140
Indiana Technology Fund	10,818	1,107,991
Total	959,102	18,699,116
60 Pinloy		
69 <u>Ripley</u> Excise Tax Reduction	944,577	13,590,632
Supplemental Tuition Support	277,377	1,578,663
City and Town Police and Fire Pensions	8,574	92,033
Build Indiana Fund Local Projects	0,577	1,844,623
Local Road and Street Account Distribution		271,557
Indiana Technology Fund	19,955	1,281,578
Total	973,106	18,659,086
		10,007,000

<u>70</u> <u>Rush</u>		
Excise Tax Reduction	589,162	8,656,888
Supplemental Tuition Support		875,492
City and Town Police and Fire Pensions	41,180	607,447
Build Indiana Fund Local Projects		2,178,572
Local Road and Street Account Distribution		176,896
Indiana Technology Fund	2,700	425,883
Total	633,042	12,921,178
<u>71 St_Joseph</u>		
Excise Tax Reduction	8,585,632	127,586,283
Supplemental Tuition Support		11,357,557
City and Town Police and Fire Pensions	1,481,988	24,105,894
Job Creation and Economic Development		1,802,848
Build Indiana Fund Local Projects		17,129,849
Local Road and Street Account Distribution		2,752,812
Indiana Technology Fund	25,493	3,554,764
Total	10,093,113	188,290,007
72 Spott		
72 <u>Scott</u> Excise Tax Reduction	646,576	9,509,544
	040,570	
Supplemental Tuition Support City and Town Police and Fire Pensions	21,882	1,391,995 474,662
Build Indiana Fund Local Projects	21,002	1,609,145
Local Road and Street Account Distribution		224,154
Indiana Technology Fund	6,720	1,156,197
Total	675,178	14,365,696
73 Shelby		
Excise Tax Reduction	1,562,768	22,679,485
Supplemental Tuition Support		2,330,442
City and Town Police and Fire Pensions	115,961	1,780,839
Build Indiana Fund Local Projects		2,393,104
Local Road and Street Account Distribution		437,052
Indiana Technology Fund	14,654	1,409,027
Total	1,693,383	31,029,949
74 Spencer		
Excise Tax Reduction	811,323	10,847,733
Supplemental Tuition Support	011,525	976,669
City and Town Police and Fire Pensions		970,009
Build Indiana Fund Local Projects		1,101,606
Local Road and Street Account Distribution		1,101,000
	14,850	2,681,529
Indiana Technology Fund Total	826,173	15,798,682
I Vial	020,175	15,790,002

Supplemental Tuition Support City and Town Police and Fire Pensions	730,006	4,744,209 8,723,764
Excise Tax Reduction	5,734,787	73,342,549
79 <u>Tippecanoe</u>	5 724 797	72 242 540
Total	278,440	5,742,144
Indiana Technology Fund		559,112
Local Road and Street Account Distribution		71,077
Build Indiana Fund Local Projects		657,500
City and Town Police and Fire Pensions		0
Supplemental Tuition Support		507,129
Excise Tax Reduction	278,440	3,947,326
78 Switzerland		
Total	787,524	16,520,219
Indiana Technology Fund		640,758
Local Road and Street Account Distribution		188,783
Build Indiana Fund Local Projects		4,511,937
City and Town Police and Fire Pensions	29,252	482,871
Supplemental Tuition Support		1,007,727
Excise Tax Reduction	758,272	9,688,142
77 <u>Sullivan</u>		
Total	1,199,315	22,497,572
Indiana Technology Fund	22,009	946,150
Local Road and Street Account Distribution		324,721
Build Indiana Fund Local Projects		2,130,945
City and Town Police and Fire Pensions	32,002	301,957
Supplemental Tuition Support		1,783,827
76 <u>Steuben</u> Excise Tax Reduction	1,145,304	17,009,973
	<u> </u>	, -,
Total	784,583	14,425,786
Indiana Technology Fund	6,060	1,235,342
Local Road and Street Account Distribution		229,963
Build Indiana Fund Local Projects	7,440	906,622
Supplemental Tuition Support City and Town Police and Fire Pensions	7,448	1,470,095 83,668
Excise Tax Reduction	771,075	10,500,095 1,470,095
Engine Tan Deduction	771 075	10 500 005

80 Tipton		
Excise Tax Reduction	744,874	11,253,216
Supplemental Tuition Support		942,435
City and Town Police and Fire Pensions	35,260	440,548
Build Indiana Fund Local Projects		826,990
Local Road and Street Account Distribution		178,910
Indiana Technology Fund	25,478	684,582
Total	805,612	14,326,680
<u>81</u> <u>Union</u>		
Excise Tax Reduction	226,052	3,341,012
Supplemental Tuition Support		476,805
City and Town Police and Fire Pensions		0
Build Indiana Fund Local Projects		634,969
Local Road and Street Account Distribution		71,595
Indiana Technology Fund	4,774	405,504
Total	230,826	4,929,886
82 Vanderburgh		
Excise Tax Reduction	6,603,673	91,374,583
Supplemental Tuition Support		6,736,476
City and Town Police and Fire Pensions	1,660,119	19,754,694
Build Indiana Fund Local Projects		14,149,632
Local Road and Street Account Distribution		1,753,660
Indiana Technology Fund	37,232	2,742,594
Total	8,301,024	136,511,639
83 Vermillion		
Excise Tax Reduction	624,456	8,256,435
Supplemental Tuition Support		821,648
City and Town Police and Fire Pensions	13,812	244,773
Build Indiana Fund Local Projects		2,358,659
Local Road and Street Account Distribution		172,774
Indiana Technology Fund	10,320	750,835
Total	648,588	12,605,124
<u>84</u> <u>Vigo</u>		
Excise Tax Reduction	3,384,400	46,856,413
Supplemental Tuition Support		5,189,654
City and Town Police and Fire Pensions	603,775	7,974,219
Build Indiana Fund Local Projects		6,502,648
Local Road and Street Account Distribution		1,037,591
Indiana Technology Fund	15,332	1,952,966
Wabash River Heritage		314,989
Total	4,003,507	69,828,480

85 Wabash Excise Tax Reduction 1,066,223	
$E_XCISP_LAX_KPANCTION = 1000.223$	16,417,369
Supplemental Tuition Support	2,093,298
City and Town Police and Fire Pensions 169,725	2,003,200
Build Indiana Fund Local Projects	1,062,538
Local Road and Street Account Distribution	352,648
Indiana Technology Fund 15,592	1,179,204
Wabash River Heritage	190,967
Total 1,251,540	23,299,225
86 Warren	1 ((2 12)
Excise Tax Reduction 354,837	4,663,439
Supplemental Tuition Support	393,816
City and Town Police and Fire Pensions	0
Build Indiana Fund Local Projects	1,094,839
Local Road and Street Account Distribution	84,747
Indiana Technology Fund Waharda Biyara Ukristana	334,857
Wabash River Heritage Total 354,837	243,742
Total 354,837	6,815,440
87 Warrick	
<i>Excise Tax Reduction</i> 2,619,504	32,753,557
Supplemental Tuition Support	2,332,781
City and Town Police and Fire Pensions 30,921	439,442
Build Indiana Fund Local Projects	2,456,742
Local Road and Street Account Distribution	506,942
Indiana Technology Fund 34,310	1,359,905
<b>Total</b> 2,684,735	39,849,368
88 Washington	
Excise Tax Reduction 826,947	11,656,377
Supplemental Tuition Support 820,947	1,495,951
City and Town Police and Fire Pensions 26,784	314,210
Build Indiana Fund Local Projects	1,442,079
Local Road and Street Account Distribution	244,659
Indiana Technology Fund 10,422	1,079,160
Total 864,153	16,232,435
	10,252,155
89 Wayne	
<i>Excise Tax Reduction</i> 1,939,470	
Supplemental Tuition Support	4,069,959
City and Town Police and Fire Pensions 511,029	7,180,943
Build Indiana Fund Local Projects	9,665,453
Local Road and Street Account Distribution	749,923
Indiana Technology Fund 16,590	2,292,539
<b>Total</b> 2,467,089	53,147,056

<u>90</u> <u>Wells</u>		
Excise Tax Reduction	916,581	13,251,804
Supplemental Tuition Support		1,605,390
City and Town Police and Fire Pensions	32,807	346,463
Build Indiana Fund Local Projects		2,716,190
Local Road and Street Account Distribution		279,153
Indiana Technology Fund	9,480	896,440
Wabash River Heritage		62,976
Total	958,868	19,158,416
<u>91</u> <u>White</u>		
Excise Tax Reduction	943,671	13,182,715
Supplemental Tuition Support		1,520,307
City and Town Police and Fire Pensions	36,846	388,377
Build Indiana Fund Local Projects		1,509,660
Local Road and Street Account Distribution		262,157
Indiana Technology Fund	25,823	1,176,387
Total	1,006,340	18,039,604
92 Whitley		
Excise Tax Reduction	1,226,205	16,688,345
Supplemental Tuition Support		2,298,835
City and Town Police and Fire Pensions	26,060	389,776
Build Indiana Fund Local Projects		4,062,612
Local Road and Street Account Distribution		304,925
Indiana Technology Fund	18,101	1,202,849
Total	1,270,366	24,947,342
State Subtotal - Distributions to Counties	268,856,822	4,567,443,643

	Fiscal Year 2010	Fiscal Years 1989 - 2010
tributions not allocated to specific counties		
Teachers' Retirement Fund pre-1996 Account	30,000,000	552,600,963
Teachers' Retirement Fund 1996 Account		60,000,000
Build Indiana Fund Local Projects		2,435,100
Local Police Fire not Specifically Allocated		43,606,413
Indiana Technology Fund	1,655,664	33,864,807
Higher Education Technology		29,000,000
21st Century Research and Techonology Fund		50,699,998
Digital Television Conversion for Indiana PBS Stations		17,879,380
Little Calumet River Basin Commission		3,000,000
Indiana University Proton Therapy		10,000,000
Purdue University-Nanotechnology		5,000,000
Department of Natural Resources State Projects		1,163,78
Indiana Department of Transportation Projects		6,156,83
Stream Pollution Control Grants		22,800,00
Board of Finance Transfer to the General Fund		247,304,62
Property Tax Replacement Fund Transfer		375,000,00
1992-1993 Biennium Appropriations to the Highway Constructions Ac.		72,500,00
Excise Cut Replacement Account		2,447,17
Other State & Local Distributions		8,260,25
I-Light	2,000,000	2,000,00
IHETS	600,000	600,00
Gigapop	771,951	771,95
Education Alliance	395,266	395,26
Education Services	695,226	695,22
Degree Link	541,465	541,46
Workforce Centers	862,110	862,11
Midwest Higher Education	95,000	95,00
David Ford Fund	3,809,965	3,809,96
Airport Development	1,200,000	1,200,00
Lake Shafer	40,386	40,38
Transfer to the General Fund	-0,500	44,000,00
Total	42,667,033	1,598,730,69
and Total - Build Indiana Fund Distributions	311,523,855	6,166,174,333

## Table 3Distribution of Admissions Tax and Wagering TaxFiscal Year 2010and Cumulative: FY 1996 through FY 2010

	Fiscal Year 2010	Cumulative Total Fiscal Years 1996-2010
Riverboat Admissions Tax		
Distribution to State/Local Units*	\$121,690,288	\$1,551,504,784
Riverboat Wagering Tax		
Distribution to Property Tax Replacement Fund	\$0	\$2,767,882,879
Distribution to State General Fund	\$372,000,569	\$557,275,656
Local Revenue Sharing **	\$33,000,000	\$264,000,000
Distribution to Lottery and Gaming Surplus Account	\$121,842,516	\$2,148,164,474
Distribution to Local Units	\$99,844,685	\$1,229,820,671
Indiana Gaming Commission Administrative	\$1,848,370	\$40,188,043
Gambling at Racetracks		
Slot Machine Wagering Tax to State Property Tax Reduction Trust Fund	\$0	\$49,279,708
Slot Machine Wagering Tax to State General Fund	\$120,797,283	\$183,612,181
15% of AGR Share to General Fund	\$3,045,453	\$3,045,453
County Wagering Fees	\$12,850,117	\$24,350,548
Supplemental Wagering Fees	\$4,283,372	\$8,116,849
Grand Total	\$891,202,652	\$8,827,241,246

\* In FY 2010, \$658.2 M in wagering tax revenues were deposited in the state General Fund. In Sep 2009, \$40.8 M was transferred from the state General Fund to the state and local units to address the admissions tax distribution shortfall for the previous fiscal year. In June 2010, \$121.8 M was transferred from the state Gaming Fund to the Build Indiana Fund (BIF) to meet the statutory requirement.

\*\* P.L. 224-2003 required the \$33.0 million set aside for local revenue sharing for FY 2003 to be deposited in the state General Fund. In FY 2004, and years thereafter, \$33.0 million was distributed to the local units in counties which do not have any riverboat casino.

# Table 4Distribution of Riverboat Admissions Tax to Local and State Units<br/>Fiscal Year 2010<br/>and Cumulative: FY 1996 through FY 2010

and Cumulative: FY 1996 through FY 2010			
	Fiscal Year 2010*	Cumulative Total Fiscal Years 1996-2010*	
Dearborn County	\$7,986,675	\$90,281,105	
Dearborn County Convention and Visitor's Bureau	\$798,660	\$9,028,029	
East Chicago**	\$5,816,409	\$71,634,877	
Evansville	\$2,123,935	\$29,580,172	
Gary**	\$6,275,574	\$85,084,165	
Hammond**	\$5,678,113	\$73,959,157	
Harrison County	\$11,205,489	\$118,310,847	
Harrison County Convention and Visitor's Bureau	\$560,269	\$5,915,490	
Indiana Horse Racing Commission***	\$0	\$291,683,628	
Lake County**	\$17,770,097	\$230,678,198	
Lake County Convention and Visitor's Bureau	\$1,599,290	\$21,723,225	
LaPorte County	\$4,165,759	\$46,980,211	
LaPorte County Convention and Visitor's Bureau	\$416,572	\$4,697,980	
Lawrenceburg	\$7,986,675	\$90,281,105	
Mental Health, Division of	\$4,252,833	\$51,576,943	
Michigan City	\$4,165,759	\$46,980,211	
North West Indiana Law Enforcement Training Center	\$177,704	\$1,344,386	
Ohio County	\$2,481,893	\$37,151,636	
Ohio County Convention and Visitor's Bureau	\$248,187	\$3,715,130	
Rising Sun	\$2,481,893	\$37,151,636	
State Fair Commission	\$6,379,313	\$77,366,187	
Switzerland County	\$4,795,222	\$43,894,641	
Switzerland County Convention and Vistitor's Bureau	\$239,759	\$2,194,712	
Vanderburgh County	\$2,123,935	\$29,580,172	
Vanderburgh County Convention and Visitor's Bureau	\$212,392	\$2,957,991	
Orange County	\$983,393	\$3,319,096	
Paoli	\$223,498	\$754,340	
Orleans	\$223,498	\$754,340	
French Lick	\$446,997	\$1,712,428	
West Baden Springs	\$446,997	\$1,712,428	
Orange County Development Commission	\$446,997	\$2,145,392	
West Baden Hotel Preservation & Maintenance Fund	\$581,096	\$2,597,996	
Indiana Economic Development Corporation	\$1,117,492	\$4,408,412	
Historic Hotel Preservation Commission	\$0	\$229,216	
State General Fund***	\$17,277,913	\$30,119,300	
Grand Total	\$121,690,288	\$1,551,504,782	

\* The distributions include supplemental distributions from GF/PTRF to meet the fiscal year guaranteed level.

FY 2010 supplemental distribution of \$39,210,907 made from the state General Fund in Sep 2010 is not included in this total. \*\* \$8.4 million shown to Lake county units for FY 2010 were reimbursed to the state General Fund for property tax

credit provided during tax year 2007. In total, \$57.7 million has been reimbursed to the state between 2005 and 2009. \*\*\* As required by HEA 1835-2007, in FY 2010 the Indiana Horse Racing Commission's share of \$17.2 million of admissions tax revenue was deposited in the state General Fund.

## Table 5Distribution of Riverboat Wagering Tax to Local UnitsFiscal Year 2010and Cumulative: FY 1996 through FY 2010

	Fiscal Year 2010	Cumulative Total Fiscal Years 1996-2010
East Chicago	\$13,549,654	\$164,299,716
Evansville	\$4,760,340	\$70,692,642
Gary	\$11,257,270	\$167,927,332
Hammond **	\$10,285,754	\$178,388,869
Harrison County	\$11,767,667	\$127,864,983
Lawrenceburg	\$17,686,963	\$218,420,683
Michigan City	\$9,556,783	\$115,467,703
Rising Sun	\$5,302,784	\$92,334,822
Switzerland County	\$5,111,269	\$48,633,961
Orange County	\$1,521,533	\$6,078,241
Orange Co C&V Bureau	\$84,530	\$301,881
Orleans	\$845,296	\$3,018,805
Paoli	\$845,296	\$3,018,805
French Lick	\$1,352,474	\$5,474,480
West Baden Springs	\$1,352,474	\$5,474,480
Historic Hotel Preservation Commission	\$0	\$1,288,784
Orange Co. Development Commission	\$1,352,474	\$4,830,088
WB Hotel Preservation & Maintenance Fund	\$3,212,125	\$16,304,398
Grand Total	\$99,844,685	\$1,229,820,670

\*This table represents the distribution of riverboat wagering tax revenues to local units. For casinos other than the Orange County casino, the first \$33.0 M is set aside for revenue sharing among counties that do not have a casino and the remaining after above distribution is deposited in the state General Fund. An amount is transferred from the state General Fund to the Build Indiana Fund to meet the cap of \$250.0 M for each fiscal year. The Orange County casino distribution is illustrated in figure 5.

\*\* In FY 2009, \$3,463,269 in excess of the statutory amount was transferred to Hammond. This amount was reversed in FY 2010.

COUNTY	AMOUNT	COUNTY	AMOUNT
ADAMS COUNTY TOTAL	210,426	MADISON COUNTY TOTAL	834,559
ALLEN COUNTY TOTAL	2,076,723	MARION COUNTY TOTAL	5,384,751
BARTHOLOMEW COUNTY TOTAL	447,043	MARSHALL COUNTY TOTAL	282,413
BENTON COUNTY TOTAL	58,957	MARTIN COUNTY TOTAL	64,890
BLACKFORD COUNTY TOTAL	87,913	MIAMI COUNTY TOTAL	225,802
BOONE COUNTY TOTAL	288,539	MONROE COUNTY TOTAL	754,487
BROWN COUNTY TOTAL	93,601	MONTGOMERY COUNTY TOTAL	235,484
CARROLL COUNTY TOTAL	126,193	MORGAN COUNTY TOTAL	417,342
CASS COUNTY TOTAL	256,141	NEWTON COUNTY TOTAL	91,155
CLARK COUNTY TOTAL	603,725	NOBLE COUNTY TOTAL	289,591
CLAY COUNTY TOTAL	166,188	OHIO COUNTY TOTAL	_0,,0,1
CLINTON COUNTY TOTAL	211,935	ORANGE COUNTY TOTAL	
CRAWFORD COUNTY TOTAL	67,230	OWEN COUNTY TOTAL	136,338
DAVIESS COUNTY TOTAL	186,615	PARKE COUNTY TOTAL	107,895
DEARBORN COUNTY TOTAL		PERRY COUNTY TOTAL	118,271
DECATUR COUNTY TOTAL	153,666	PIKE COUNTY TOTAL	80,334
DEKALB COUNTY TOTAL	252,105	PORTER COUNTY TOTAL	918,667
DELAWARE COUNTY TOTAL	743,261	POSEY COUNTY TOTAL	169,349
DUBOIS COUNTY TOTAL	248,281	PULASKI COUNTY TOTAL	86,079
ELKHART COUNTY TOTAL	1,143,912	PUTNAM COUNTY TOTAL	225,408
FAYETTE COUNTY TOTAL	160,131	RANDOLPH COUNTY TOTAL	171,476
FLOYD COUNTY TOTAL	443,213	RIPLEY COUNTY TOTAL	165,982
FOUNTAIN COUNTY TOTAL	112,357	RUSH COUNTY TOTAL	114,278
FRANKLIN COUNTY TOTAL	138,622	ST JOSEPH COUNTY TOTAL	1,661,877
FULTON COUNTY TOTAL	128,359	SCOTT COUNTY TOTAL	143,684
GIBSON COUNTY TOTAL	203,386	SHELBY COUNTY TOTAL	271,880
GRANT COUNTY TOTAL	459,359	SPENCER COUNTY TOTAL	127,608
GREENE COUNTY TOTAL	207,498	STARKE COUNTY TOTAL	147,414
HAMILTON COUNTY TOTAL	1,534,032	STEUBEN COUNTY TOTAL	207,854
HANCOCK COUNTY TOTAL	346,639	SULLIVAN COUNTY TOTAL	136,119
HARRISON COUNTY TOTAL	,	SWITZERLAND COUNTY TOTAL	,
HENDRICKS COUNTY TOTAL	651,418	TIPPECANOE COUNTY TOTAL	932,166
HENRY COUNTY TOTAL	303,565	TIPTON COUNTY TOTAL	103,739
HOWARD COUNTY TOTAL	531,708	UNION COUNTY TOTAL	45,990
HUNTINGTON COUNTY TOTAL	238,275	VANDERBURGH COUNTY TOTAL	
JACKSON COUNTY TOTAL	258,676	VERMILLION COUNTY TOTAL	105,060
JASPER COUNTY TOTAL	188,010	VIGO COUNTY TOTAL	662,400
JAY COUNTY TOTAL	136,463	WABASH COUNTY TOTAL	218,781
JEFFERSON COUNTY TOTAL	198,411	WARREN COUNTY TOTAL	52,686
JENNINGS COUNTY TOTAL	172,434	WARRICK COUNTY TOTAL	327,815
JOHNSON COUNTY TOTAL	792,111	WASHINGTON COUNTY TOTAL	170,362
KNOX COUNTY TOTAL	245,665	WAYNE COUNTY TOTAL	444,927
KOSCIUSKO COUNTY TOTAL	463,451	WELLS COUNTY TOTAL	172,722
LAGRANGE COUNTY TOTAL	218,462	WHITE COUNTY TOTAL	158,122
LAKE COUNTY TOTAL	,	WHITLEY COUNTY TOTAL	192,165
LAPORTE COUNTY TOTAL			, -
LAWRENCE COUNTY TOTAL	287,381	TOTAL	33,000,000

## TABLE 6 DISTRIBUTION OF FY 2010 RIVERBOAT WAGERING TAX REVENUE SHARING BY COUNTY

Note: County Auditor will distribute county total to cities and towns in the county according to the ratio the city's or town's population bears to the total county population. The amount remaining after the distributions to the cities and towns is the county's share.