# DISTRIBUTION OF LOTTERY AND GAMING REVENUES AND THE BUILD INDIANA FUND

## **FISCAL YEAR 2015**



Prepared by the Indiana State Budget Agency

## **Table of Contents**

	Executive Summary	. 1
	Introduction	3
	Historical Expenditures.	7
	Riverboat Admissions and Wagering Tax Distribution Summary	29
<b>Table</b>	<u>es:</u>	
	Table 1: FY 2015 Distributable Revenues by Source.	4
	Table 2: FY 2015 Distributions of Revenues.	5
	Table 3: FY 2015 Distributions from Build Indiana Fund.	5
	Table 4: FY 2015 Distributions from Build Indiana Fund to State and Local Project	6
	Table 5: Distribution of BIF and Lottery Shares into TRF and PERF by County	10
	Table 6: Distribution of Riverboat Admission and Wagering Tax to State and Local Units	32
<u>Chart</u>	ts:	
Chart	ts:  Chart 1: FY 2015 Distributable Revenues by Source	4
<u>Chart</u>		
<u>Chart</u>	Chart 1: FY 2015 Distributable Revenues by Source.	6
<u>Chart</u>	Chart 1: FY 2015 Distributable Revenues by Source.  Chart 2: FY 2015 Distributions from Build Indiana Fund.  Chart 3: Distribution of Riverboat Admissions Tax Flowchart.	6
<u>Char</u> t	Chart 1: FY 2015 Distributable Revenues by Source.  Chart 2: FY 2015 Distributions from Build Indiana Fund.  Chart 3: Distribution of Riverboat Admissions Tax Flowchart.	6 33 34
Chart Appe	Chart 1: FY 2015 Distributable Revenues by Source.  Chart 2: FY 2015 Distributions from Build Indiana Fund.  Chart 3: Distribution of Riverboat Admissions Tax Flowchart.  Chart 4: Distribution of Riverboat Wagering Tax Flowchart.  Chart 5: Build Indiana Fund Distributions and Uses.	6 33 34
	Chart 1: FY 2015 Distributable Revenues by Source.  Chart 2: FY 2015 Distributions from Build Indiana Fund.  Chart 3: Distribution of Riverboat Admissions Tax Flowchart.  Chart 4: Distribution of Riverboat Wagering Tax Flowchart.  Chart 5: Build Indiana Fund Distributions and Uses.	6 33 34 35

## **Executive Summary**

The lottery and gaming revenue report for fiscal year 2015 contains total gaming revenue by source, distributions to state and local units and distributions to and from the Build Indiana Fund. The report examines the sources and uses of revenues from lottery and gaming (L&G) operations in Indiana. Lottery, riverboats, racinos, and charity gaming are the primary sources of lottery and gaming revenues in Indiana. Along with the Hoosier Lottery, Indiana has eleven riverboats, two racinos (horse track with a casino), and offers charity gaming licensees.

The Hoosier Lottery started operations on October 13, 1989, after a majority of Indiana citizens voted favorably on a 1988 voter referendum. The Hoosier Lottery has contributed \$242,458,988 towards total gaming revenue for FY 2015, which is up from FY 2014 by 7.1%.

P.L. 24-1992 allowed qualified not-for-profit organizations to conduct charity gaming events in Indiana. These gaming events include bingo, charity game nights, door prizes; festival events, raffles, the sale of pull tabs, punchboards, and tip boards. Organizations must be licensed and registered for each type of charity gaming event they want to conduct. Charity gaming taxes have contributed \$5,070,737 in revenues towards state and local distributions in FY 2015, which is up 0.9% from the FY 2014.

In 1993, the Indiana General Assembly allowed riverboat gaming in Indiana. The first riverboat license was issued on December 5, 1995, to Aztar Indiana Gaming Corporation. Since then, ten additional riverboats have started operating in Indiana. Riverboat wagering and admissions taxes have contributed \$55,658,518 and \$452,177,070 in revenue to state and local funds in FY 2015, respectively, which is down 6.9% and 6.8% and from FY 2014.

On September 1, 1994, the first pari-mutuel wagering in the state's history was conducted at Hoosier Park in Anderson. On December 6, 2002, Indiana Downs in Shelbyville became the state's second pari-mutuel track. In 2007, the Indiana General Assembly approved slot machine wagering at the state's two pari-mutuel racetracks (racinos)<sup>1</sup>. Pari-mutuel taxes and slot machine wagering taxes have contributed \$1,879,225 and \$145,467,102, respectively, to state and local funds in FY 2015, which is down 15.6% and 1.2% from FY 2014. Also, there are pari-mutuel satellite facilities, which contributed \$307,060 in FY 2015, which is down 1.0% from FY 2014.

The State General Fund, Build Indiana Fund, local units, Teachers' Retirement Fund, Police/Fire Pension Relief Fund and other state funds receive distributions from the L&G revenues collected by the state. The State General Fund received \$345,122,920 in FY 2015 revenues. The Build Indiana Fund received \$250,000,000 in FY 2015 revenues. Local units received \$238,868,255 in FY 2015 and state funds received \$68,983,515 of FY 2015 revenues.

During the 2015 legislative session, House Enrolled Act 1540 made several major changes to gaming laws in the state of Indiana. There were twelve major changes that will affect FY 2016 lottery and gaming revenue collections and distributions. The bill outlines 1) the process for entering into tribal-state compacts with Indian gaming, 2) authorizes riverboats to move inland to adjacent properties meeting certain requirements, 3) makes promotional play deductions for riverboat and racino permits, 4) caps the number of gambling games offered by a licensed owner to the greatest number of gambling games offered since January 1, 2007, 5) pending approval it authorizes table games for racinos, 6) lowers the racino wagering tax to 88.0% from the 91.5% beginning

1

<sup>&</sup>lt;sup>1</sup> The two racinos also paid \$250 million each in license fees. When accounting for the revenues and distributions, except where it is specifically mentioned, this report excludes the license fees and payments under local development agreements by the riverboats and racinos.

after June 30,2015, 7) exempts riverboats in a historic district from paying admission taxes and requires a licensing fee of \$2.5 million for racinos in a historic district, while also changing the distributions in the district and establishing a tax credit for French Lick, 8) provides West Baden Springs Historic Hotel Preservation with a \$1 million appropriation before June 30, 2015 and a \$2 million appropriation each fiscal year after June 30, 2015, 9) imposes a food and beverage tax and a supplemental innkeeper's tax on transactions occurring at the French Lick resort and West Baden, 10) authorizes the county council of a county in a historic hotel district to impose a public safety local option income tax without imposing any other local option income taxes, 11) repeals a requirement that the Indiana Gaming Commission study the use of complimentary promotional credit programs, and 12) urges the Legislative Council to assign to an interim study committee certain study topics related to gaming.

The effective date for the HEA 1540 begins on July 1, 2015, and has several estimated fiscal impacts on the state. It will reduce the wagering tax base from racinos and increase the free play deduction from \$5 million to \$7 million per year, while also removing the expiration of the free play deduction for the riverboat casinos and racinos, and it allows assignability of the free play deduction. HEA 1540 will change distributions from the Historic Hotel Preservation and Maintenance Fund. It provides the French Lick Historic Tax Credit and changes the wagering distributions of the French Lick Casino, and replaces the admission tax at French Lick with a Historic Hotel District Community Support Fee.

All distribution amounts can be seen in the following reports. In addition there are flowcharts that visually display how revenue was distributed and to what source. Following the county distribution amounts from BIF and other funds, are appendixes of historical data back through FY 2010 and a statute reference appendix that explains the distribution amounts allotted.

### Introduction

This report presents total state distributions of lottery and gaming revenues. It also presents the distribution of Build Indiana Fund revenues by county for the fiscal year ending June 30, 2014, as well as cumulative state distributions since the General Assembly first enacted the law governing the use and distribution of lottery revenues in 1989. In 1995, the General Assembly created the Lottery and Gaming Surplus Account and State and Local Capital Projects Account within the existing Build Indiana Fund. The Build Indiana Fund was established by the 1989 Lottery Act. P.L. 25-1995, required that revenue from the Hoosier Lottery (after retirement and pension distributions), the riverboat gaming wagering tax, the horse racing pari-mutuel wagering tax, and charity gaming taxes and license fees be deposited in the Lottery and Gaming Surplus Account. P.L. 25-1995 also set forth the uses of the Lottery and Gaming Surplus Account revenues and provided for distribution priorities should the revenue from the various gaming sources fall short of appropriations. P.L. 186-2002 eliminated statutory references to the Lottery and Gaming Surplus Account and the State and Local Projects Account and replaced them with references to the Build Indiana Fund.

Through P.L. 186-2002 and P.L. 192-2002(ss), the General Assembly made certain changes to the appropriations, transfers, and distributions of lottery and gaming revenues. P.L. 192-2002(ss) provided that after sufficient funds are distributed to the Indiana Gaming Commission for administrative costs, \$33.0 million of riverboat wagering taxes collected in a state fiscal year is set aside for revenue sharing among cities, towns, and counties where riverboats are not located. The funds are distributed based on population. After the set aside for revenue sharing, 25% of the remaining riverboat wagering tax revenue up to the amounts received in FY 2002 is distributed as required by IC 4-33-13-5 to the local units in which a riverboat is operating. The remainder of the wagering tax revenue is deposited in the State General Fund.

After \$60.0 million of Hoosier Lottery profits is transferred from the Lottery Administrative Trust Fund to the Pension Relief Fund and the Teachers' Retirement Fund, the remaining Hoosier Lottery profits are transferred to the Build Indiana Fund. In addition, the Build Indiana Fund receives interest income, horse racing pari-mutuel wagering tax revenue (except for the first \$150,000 which is transferred to the Veterinary School Research Account), and charity gaming excise tax and license fee revenue. Finally, the fund receives a statutory transfer from the riverboat wagering tax revenue remitted to the State General Fund. The transfer amount is such that the total lottery and gaming revenue deposited in the Build Indiana Fund equals \$250.0 million in a fiscal year. Interest revenue deposited in the fund does not count against the \$250.0 million guarantee. P.L. 186-2002 changed the definition of eligible recipients and required recipients to follow certain guidelines in order to receive state and local project grants.

Table 1: FY 2015 Distributable Revenues by Source				
Revenue Source	FY 2015 Revenue	FY 2014 Revenue	Annual % Change	
Riverboat Admission Tax	\$55,658,518	\$59,771,378	-6.9%	
Riverboat Wagering Tax	\$452,177,070	\$485,225,554	-6.8%	
Racetrack/Slot Machine Wagering Tax	\$145,467,102	\$147,187,486	-1.2%	
Pari-Mutuel Wagering Tax	\$1,879,225	\$2,226,309	-15.6%	
Pari-Mutuel Satellite Facility Wagering Tax	\$307,060	\$310,047	-1.0%	
Hoosier Lottery	\$242,458,988	\$226,324,253	7.1%	
Charitable Gaming Tax	\$5,070,737	\$4,988,429	0.9%	
Total Revenue	\$903,018,701	\$926,071,753	-12.9%	

All revenues are totals revenues by each casino/taxing identity. Each one of distributions meets Indiana code for Lottery and Gaming Distributions and Revenue for FY 2015. % -change is taking the current method and applying to all years in question to come up with growth of gaming industry. Also, the hold harmless amount required by statute is \$48,000,000 for FY 2015, which is subtracted from Riverboat Wagering Tax. It is determined by supplemental adjustments for Riverboat Admissions.

<sup>\*</sup> Refer to Historical Tables Appendix: Table 1 for historical data dating back to FY 2010.

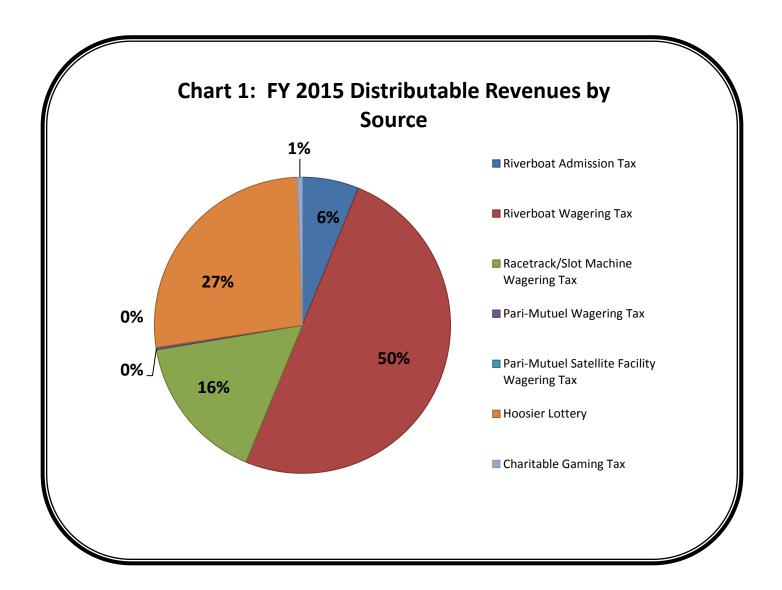
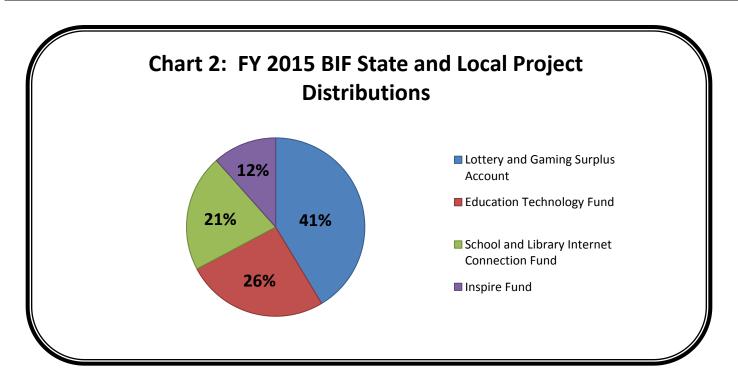


	Table 2: FY 2015 Distribution of Revenues			
Local Distributions				
Revenue Source	Recipients	FY 2015 Distr.		
Riverboat Wagering Tax	Local Units w/ Casinos	\$81,070,773		
Riverboat Wagering Tax	Local Sharing Set Aside	\$33,000,000		
Riverboat Wagering Tax	Local Admission Tax Hold Harmless	\$42,819,966		
Riverboat Admissions Tax	Local Units w/ Casinos	\$38,857,135		
Racetrack/Slot Machine Wagering Tax	Supplemental 1% Tax	\$0		
Racetrack/Slot Machine Wagering Tax	Local Units w/ Casinos	\$13,120,382		
Lottery Profits	Pension Relief Fund	\$30,000,000		
	Total	\$238,868,255		
St	ate Fund Distributions			
Revenue Source	Recipients	FY 2015 Distr.		
Riverboat Wagering Tax	Indiana Economic Development Fund	\$57,224		
Riverboat Wagering Tax	Admission Tax Hold Harmless	\$5,180,034		
Riverboat Wagering Tax	Indiana Gaming Commission	\$1,825,856		
Riverboat Admissions Tax	Indiana Economic Development Fund	\$774,159		
Riverboat Admissions Tax	State Fair Commission	\$2,656,677		
Riverboat Admissions Tax	NW IN Law Enforcement Training Center	\$87,110		
Riverboat Admissions Tax	Division of Mental Health and Addiction	\$1,771,100		
Racetrack/Slot Machine Wagering Tax	Share of 15% of AGR to State Breeding Funds	\$21,797,302		
Pari-Mutuel Wagering Tax	Purdue Veterinary School Research	\$150,000		
Pari-Mutuel Wagering Tax	Indiana Horse Racing Commission	\$1,600,267		
Pari-Mutuel Satellite Facility Wagering Tax	Livestock Industry Promotion and Development	\$153,530		
Pari-Mutuel Satellite Facility Wagering Tax	State Fair Commission	\$153,530		
Lottery Profits	Teachers Retirement Fund	\$30,000,000		
Charity Gaming Tax	Charity Gaming Enforcement Fund	\$2,970,931		
	Total	69,177,720		
	Build Indiana Fund			
Revenue Source	Fund	FY 2015 Distr.		
Pari-Mutuel Wagering Tax	Build Indiana Fund	\$128,958		
Lottery Profits	Build Indiana Fund	\$182,458,988		
Charity Gaming Tax	Build Indiana Fund	\$2,250,000		
Riverboat Wagering Tax	Build Indiana Fund (adjustment to meet cap)	\$65,162,053		
	Total	\$249,999,999		
	State General Fund			
Revenue Source	Recipients	FY 2015 Distr.		
Riverboat Wagering Tax	State General Fund	\$223,061,164		
Riverboat Admissions Tax	State General Fund	\$11,512,337		
Racetrack/Slot Machine Wagering Tax	Share of 15% of AGR to State General Fund	\$0		
Racetrack/Slot Machine Wagering Tax	State General Fund	\$110,549,418		
	Total	\$345,122,920		

Table 3: FY 2015 Distributions from Build Indiana Fund				
Projects	FY 2015 Distribution	FY 2014 Distribution	Annual % Change	
Motor Vehicle Excise Tax Replacement	\$236,212,440	236,212,440	0.0%	
State and Local Projects	\$11,943,948	13,700,000	-12.8%	
Total Distribution	\$248,156,388	\$249,912,440	-0.7%	

<sup>\*</sup> Refer to Historical Tables Appendix: Table 2 for historical data dating back to FY 2010.

Table 4: FY 2015 BIF State and Local Project Distributions:			
Accounts/Funds	FY 2015 Distribution	FY 2014 Distribution	Annual % Change
Lottery and Gaming Surplus Account	\$4,941,751	\$4,941,751	0.0%
I-Light Network Operations	\$1,471,833		
Higher Education Telecommunications	\$435,269		
Giga Pop Project	\$656,158		
Southern IN Education Alliance	\$1,090,452		
Degree Link	\$460,245		
Workforce Centers	\$732,794		
Midwest Higher Education Community	\$95,000		
Education Technology Fund	\$3,086,072	\$3,086,072	0.0%
David C. Ford Education Tech Program	\$3,086,072		
School and Library Internet Connection Fund	\$2,533,875	\$2,624,500	-3.5%
School Internet Connectivity	\$1,746,000		
Local Library Connectivity Grant	\$787,875		
Inspire Fund	\$1,382,250	\$1,382,250	0.0%
Virtual Library	\$1,382,250		
Total Project Distribution	\$11,943,948	\$12,034,573	-0.8%



## Historical Expenditure Detail

- 1. Excise Tax Relief: The 1990 Lottery Act amendments reduced automobile excise taxes effective January 1, 1991. The 1991 Budget Act, however, suspended the excise tax cut program effective December 31, 1991, after being in effect for one year. The replacement mechanism was instead used to calculate the amount that would be used for tuition support (see following note on Tuition Support). Four years later, P.L. 25-1995 reduced automobile excise tax rates by a maximum of 50% over six years. Funding to replace most, but not all, of the lost revenue was appropriated from the Lottery and Gaming Surplus Account.
- P.L. 26-1996 accelerated the automobile excise tax rate reduction, thereby implementing the entire rate cut (50% maximum) in CY 1996. The revenue required to fund this acceleration was appropriated from the State General Fund. P.L. 260-1997 increased the amount of funding from the Lottery and Gaming Surplus Account to replace most, but not all, of the revenue lost due to the rate reduction implemented in CY 1996. The total amount of funding from this account equals: \$139.5 million for CY 1996, \$155 million for CY 1997, \$180 million for CY 1998, \$206 million for CY 1999, \$233 million for CY 2000, and \$236.2 million for CY 2001 and each year thereafter. P.L. 186-2002 eliminated the Lottery and Gaming Surplus Account within the Build Indiana Fund and required the \$236.2 million distribution for each calendar year to continue from the Build Indiana Fund.
- 2. Tuition Support: The 1991 Budget Act suspended the motor vehicle excise tax relief program enacted in 1990 and instead dedicated the same amount of Hoosier Lottery profits that would have been utilized for excise tax relief to provide financial support for local schools. The 1991 Budget Act provided that these funds would be used to provide supplemental grants to each school corporation in the State in CY 1992 and CY 1993. The 1993 Budget Act provided that these supplemental grants to schools created by the 1991 budget act, would be distributed as a part of the regular tuition support distribution in CY 1994 and CY 1995. The use of lottery revenue for tuition support was discontinued on June 30, 1995. For purposes of the county-by-county detail in *Table 2*, if a school corporation serves residents in more than one county, the amount of tuition support is shown only for the county of budget review.
- 3. Teachers' Retirement Fund: The 1989 Lottery Act provided for annual appropriations of Hoosier Lottery profits to help reduce the unfunded liability in the Indiana Teachers' Retirement Fund. The 1991 and 1993 Budget Acts redirected these appropriations to pay current teacher pensions in fiscal years 1992 through 1995. Beginning in FY 1996, the state deposits a portion of lottery revenue into the Pension Stabilization Fund. The Pension Stabilization Fund is designed to address unfunded liabilities in the Teachers' Retirement Fund pre-1996 account. Because teacher pension payments are an obligation of the state and not local school corporations, it is not possible to allocate these lottery revenues by county. However, residents of each county benefit from this distribution. Current law requires a transfer from lottery profits to the Pension Stabilization Fund of \$30.0 million each fiscal year. The Hoosier Lottery transfer schedule changed from quarterly to monthly in FY 2011, resulting in the Pension Stabilization Fund receiving \$35M for FY 2011. The transfer occurs before surplus lottery profits are transferred to the Build Indiana Fund. P.L 224-2003 required the FY 2004 and FY 2005 appropriations to be used to reduce the employer contribution rate that school corporations would otherwise pay to the Teachers' Retirement Fund for teachers covered by the 1996 account. The Teachers' Retirement Pension Stabilization Fund pre-1996 account continued to receive the appropriation in FY 2006 and thereafter.
- **4. Police and Fire Pensions:** The 1989 Lottery Act provided that \$10.0 million of Hoosier Lottery profits would be used annually to offset the police and fire pension liabilities of cities and towns in Indiana. P.L. 273-1999 increased the transfer to police and fire pensions to \$30.0 million annually. The funds are distributed to individual communities each year in accordance with actuarial principles. Until December 31,

2008, police and fire pension payments were the responsibility of cities and towns. Beginning on January 1, 2009, the State of Indiana assumed responsibility for payments from the Old Plans and repealed the formula used to calculate the amount of relief distributed to municipalities from the Pension Relief Fund. Payments to municipalities continue from the Pension Relief Fund which also receives \$30.0 million of lottery revenues. The Hoosier Lottery transfer schedule changed from quarterly to monthly in FY 2011, resulting in the Pension Relief Fund receiving \$35M for FY 2011. The amount of police and fire pension relief, if any, shown in *Table* 2 is the amount distributed from the Pension Relief Fund to the police and fire retirement accounts of communities in each county listed through June 30, 2014. As with the transfer to the Teachers' Retirement Fund, the transfer occurs before surplus lottery profits are transferred to the Build Indiana Fund.

- 5. **Economic Development Grants:** The 1990 Lottery Act amendments established the Job Creation and Economic Development (JCED) Account within the Build Indiana Fund for the purpose of supporting certain major economic development projects. A total of \$30.0 million of Hoosier Lottery profits was transferred to the JCED Account for this purpose, all of which has been distributed or obligated. The amount of economic development grants, if any, shown in *Table 2* is the amount of Hoosier Lottery profits committed by the state with respect to a specific project from the JCED Account and reviewed by the State Budget Committee.
- 6. Other State & Local Projects: The 1989 Lottery Act established the Build Indiana Fund, and the 1989 Budget Act appropriated \$86.2 million from the Build Indiana Fund for specific capital and construction projects. In 1990, the State and Local Projects Account was established within the Build Indiana Fund and an additional \$5.7 million was appropriated from this account for additional capital and construction projects. Further capital and construction project appropriations were made in 1991 (\$99.5 million), 1995 (\$46.3 million), 1997 (\$57.7 million), 1999 (\$99 million), and 2001 (\$87.6 million). In addition to being appropriated, funding of state and local capital projects must be approved by the State Budget Committee. On March 20, 2002, the Governor officially froze all state and local projects, which had previously not been approved. \$63.8 million of Build Indiana Fund local project appropriated monies was transferred to the State General Fund.

The amount of Build Indiana Fund local projects shown on *Table 2* represents amounts that have been previously approved and were disbursed in FY 2014. P.L. 186-2002 eliminated the State and Local Projects Account within the Build Indiana Fund and required the distribution for the approved project to be made from the Build Indiana Fund.

- 7. Indiana Technology Fund: P.L. 340-1995 created the Indiana Technology Fund and appropriated \$20.0 million in FY 1996 and \$20.0 million in FY 1997 from the Lottery and Gaming Surplus Account to the Indiana Technology Fund. These funds helped schools and local libraries connect to the Internet and expand their technology capabilities. Actual distributions to the local entities in FY 2014 are reflected in *Table 1* and *Table 2*. Disbursements to schools and school corporations are shown based on the county in which the school or school corporation's central office is located.
- **8. 21**<sup>st</sup> **Century Research and Technology Fund:** P.L. 273-1999 and P.L. 190-1999 established the Indiana 21<sup>st</sup> Century Research and Technology Fund, which provides grants and loans to support economic development. These projects include increasing the capacity of Indiana institutions of higher education, Indiana businesses, and Indiana nonprofit corporations to compete successfully for federal and private research funding. They are also intended to stimulate the transfer of research and technology into marketable products and to assist in diversifying Indiana's economy by focusing investment in biomedical research and biotechnology, information technology, and other high technology industry.
- **9. Digital Television Conversion for Indiana Public Television Stations:** P.L. 272-1999 established a \$20.0 million appropriation for the FY 2000-2001 biennium to provide digital conversion grants to public

television stations. \$4.0 million of the appropriation was transferred to the General Fund under the Governor's Deficit Management Plan. \$16.0 million was distributed between FY 2000 and FY 2003. Subsequently, the Budget Committee approved \$1.8 million in FY 2004 which was distributed in FY 2004 and FY 2005.

- **10. Indiana University-Proton Therapy:** P.L. 273-1999 appropriated \$10.0 million for the FY 2001-2002 biennium for Indiana University's Proton Therapy Center, which provides precise radiation treatment for certain cancers.
- 11. Local Road and Street Account Distribution: P.L. 340-1996 appropriated \$30.0 million in FY 1996 and FY 1997 from the Lottery and Gaming Surplus Account for local roads and streets. It provided for the distribution of the appropriation in the same manner as the regular Motor Vehicle Highway Fund distribution to the Local Road and Street Account.
- **12. Purdue University Nanotechnology:** P.L. 291-2001 appropriated \$5.0 million for the FY 2002-2003 biennium for construction of the Purdue University Nanotechnology building. In April of 2002, the \$5.0 million appropriated was transferred by the State Board of Finance to the General Fund as part of the Governor's Deficit Management Plan. In FY 2005, the Budget Committee approved the appropriated amount for the program. The program received \$5.0 million in April 2005 from the Build Indiana Fund.
- **13. Higher Education Technology:** P.L. 291-2001 appropriated \$58.0 million for the FY 2002-2003 biennium for higher education technology projects. In April 2002, \$29.0 million of this appropriation was transferred by the State Board of Finance to the General Fund as part of the Governor's Deficit Management Plan. P.L. 178-2002 specified that the remaining \$29.0 million be used in FY 2003 to offset a \$29.0 million reduction in university operating appropriations.
- 14. Property Tax Replacement Fund & General Fund Transfers: P.L. 291-2001 specified that \$200.0 million be transferred from the Lottery and Gaming Surplus Account to the Property Tax Replacement Fund during FY 2002. In FY 2003, another \$175.0 million was transferred from the Lottery and Gaming Surplus Account to the Property Tax Replacement Fund. The Fund also received revenue from riverboat wagering taxes until December 2008. Starting in January 2009, the wagering tax revenue is deposited in the State General Fund. The PTRF/GF received a total of \$4,677.7 million in riverboat wagering taxes between FY 2003 and FY 2014. The General Fund also received \$684.5 million in slot machine wagering tax from the two Indiana racetracks. Under P.L. 224-2003, the FY 2003 amount of \$33.0 million was not distributed as local revenue sharing, but was transferred to the State General Fund on June 30, 2003.
- **15. Unallocated Portions of Approved Funds:** Certain category funds are approved by the Budget Committee prior to their allocation to specific projects or are not attributed to certain counties. These unallocated amounts are shown among the "amounts not yet allocated" at the end of *Table 2*.

#### Table 5:

### Distribution of Build Indiana Fund and Lottery Share to TRF & PERF

#### Fiscal Year 2015

and Cumulative: FY 1989 Through FY 2015 by County

Supplemental Tuition Support   S1	,952,138 ,544,370 ,034,893 ,012,831 \$299,509 ,397,729 ,241,470
Supplemental Tuition Support   S1	,544,370 ,034,893 ,012,831 ,6299,509 ,397,729 ,241,470
City and Town Police and Fire Pensions         \$19,273         \$1           Build Indiana Fund Local Projects         \$2           Local Road and Street Account Distribution         \$3           Indiana Technology Fund         \$21,600         \$1           Total         \$837,873         \$23           2 Allen         Excise Tax Reduction         \$12,373,286         \$236           Supplemental Tuition Support         \$13         \$13           City and Town Police and Fire Pensions         \$2,000,828         \$36           Build Indiana Fund Local Projects         \$17         \$3           Local Road and Street Account Distribution         \$3         \$3           Indiana Technology Fund         \$38,292         \$5           Total         \$14,412,407         \$313           3 Bartholomew         Excise Tax Reduction         \$2,951,604         \$56           Supplemental Tuition Support         \$3         \$3           City and Town Police and Fire Pensions         \$396,438         \$6           Job Creation and Economic Development         \$2	,034,893 ,012,831 \$299,509 ,397,729 ,241,470
City and Town Police and Fire Pensions   \$19,273   \$1     Build Indiana Fund Local Projects   \$2     Local Road and Street Account Distribution   \$21,600   \$1     Total   \$837,873   \$23     Excise Tax Reduction   \$12,373,286   \$236     Supplemental Tuition Support   \$13     City and Town Police and Fire Pensions   \$2,000,828   \$36     Build Indiana Fund Local Projects   \$17     Local Road and Street Account Distribution   \$3     Indiana Technology Fund   \$38,292   \$5     Total   \$14,412,407   \$313     Sartholomew   \$2,951,604   \$56     Supplemental Tuition Support   \$3     City and Town Police and Fire Pensions   \$396,438   \$66     Job Creation and Economic Development   \$2,250     Supplemental Tuition Support   \$30,438   \$66     Supplemental Conomic Development   \$32,6438   \$66     Supplemental Conomic De	,012,831 \$299,509 ,397,729 ,241,470
Local Road and Street Account Distribution   S21,600   \$1     Total   \$837,873   \$23	\$299,509 ,397,729 ,241,470
Indiana Technology Fund   \$21,600   \$12     Total   \$837,873   \$23     2 Allen	,397,729
Total         \$837,873         \$23           2 Allen         Excise Tax Reduction         \$12,373,286         \$236           Supplemental Tuition Support         \$13         \$2,000,828         \$36           Suid Indiana Fund Local Projects         \$17 <td< td=""><td>,241,470</td></td<>	,241,470
Excise Tax Reduction       \$12,373,286       \$236         Supplemental Tuition Support       \$13         City and Town Police and Fire Pensions       \$2,000,828       \$36         Build Indiana Fund Local Projects       \$17         Local Road and Street Account Distribution       \$3         Indiana Technology Fund       \$38,292       \$5         Total       \$14,412,407       \$313         Supplemental Tuition Support       \$2,951,604       \$56         Supplemental Tuition Support       \$3         City and Town Police and Fire Pensions       \$396,438       \$6         Job Creation and Economic Development       \$2	
Excise Tax Reduction   \$12,373,286   \$236     Supplemental Tuition Support   \$13     City and Town Police and Fire Pensions   \$2,000,828   \$36     Build Indiana Fund Local Projects   \$17     Local Road and Street Account Distribution   \$38,292   \$5     Total   \$14,412,407   \$313      Bartholomew	,276,710
Supplemental Tuition Support \$13 City and Town Police and Fire Pensions \$2,000,828 \$36 Build Indiana Fund Local Projects \$17 Local Road and Street Account Distribution \$3 Indiana Technology Fund \$38,292 \$5 Total \$14,412,407 \$313   Bartholomew  Excise Tax Reduction \$2,951,604 \$56 Supplemental Tuition Support \$3 City and Town Police and Fire Pensions \$396,438 \$6 Job Creation and Economic Development \$2	,276,710
City and Town Police and Fire Pensions   \$2,000,828   \$36     Build Indiana Fund Local Projects   \$17     Local Road and Street Account Distribution   \$3     Indiana Technology Fund   \$38,292   \$5     Total   \$14,412,407   \$313      Bartholomew	
Build Indiana Fund Local Projects Local Road and Street Account Distribution Indiana Technology Fund Sas,292 Total  Supplemental Tuition Support City and Town Police and Fire Pensions Job Creation and Economic Development  \$17  \$2  \$3  \$3  \$3  \$3  \$3  \$3  \$3  \$3  \$3	,905,752
Local Road and Street Account Distribution Indiana Technology Fund S38,292 Total S14,412,407 S13  Bartholomew  Excise Tax Reduction Supplemental Tuition Support City and Town Police and Fire Pensions Job Creation and Economic Development S38,292 S59 S14,412,407 S18 S2,951,604 S2,951,604 S3	,860,142
Indiana Technology Fund         \$38,292         \$5           Total         \$14,412,407         \$313           Excise Tax Reduction         \$2,951,604         \$56           Supplemental Tuition Support         \$3           City and Town Police and Fire Pensions         \$396,438         \$6           Job Creation and Economic Development         \$2	,722,238
Total \$14,412,407 \$313  3 Bartholomew  Excise Tax Reduction \$2,951,604 \$56 Supplemental Tuition Support \$3 City and Town Police and Fire Pensions \$396,438 \$6 Job Creation and Economic Development \$2	,484,576
Excise Tax Reduction \$2,951,604 \$56 Supplemental Tuition Support \$3 City and Town Police and Fire Pensions \$396,438 \$6 Job Creation and Economic Development \$2	,588,357
Excise Tax Reduction \$2,951,604 \$56 Supplemental Tuition Support \$3 City and Town Police and Fire Pensions \$396,438 \$6 Job Creation and Economic Development \$2	,837,775
Supplemental Tuition Support \$3 City and Town Police and Fire Pensions \$396,438 Job Creation and Economic Development \$2	
City and Town Police and Fire Pensions \$396,438 \$6  Job Creation and Economic Development \$2	,202,314
Job Creation and Economic Development \$2	,277,832
•	,441,782
Ruild Indiana Fund Local Projects	,266,667
Build fildralia Fulld Local Flojects	,324,741
Local Road and Street Account Distribution	5755,581
Indiana Technology Fund \$15,120 \$1	,741,304
<b>Total</b> \$3,363,163 \$78	,010,221
4 Benton	
Excise Tax Reduction \$308,590 \$6	,159,787
Supplemental Tuition Support	606,985
City and Town Police and Fire Pensions	\$0
Build Indiana Fund Local Projects	\$924,850
Local Road and Street Account Distribution	
Indiana Technology Fund \$6,480	\$96,453
<b>Total</b> \$315,070 \$8	\$96,453 \$583,596

5	Blackford			
		Excise Tax Reduction	\$383,721	\$8,070,125
		Supplemental Tuition Support		\$812,813
		City and Town Police and Fire Pensions	\$20,545	\$463,842
		Build Indiana Fund Local Projects		\$1,998,850
		Local Road and Street Account Distribution		\$148,169
		Indiana Technology Fund	\$4,320	\$432,287
		Total	\$408,586	\$11,926,085
6	Boone			
		Excise Tax Reduction	\$3,209,804	\$49,900,752
		Supplemental Tuition Support		\$2,161,371
		City and Town Police and Fire Pensions	\$77,963	\$1,115,131
		Build Indiana Fund Local Projects		\$2,778,109
		Local Road and Street Account Distribution		\$459,104
		Indiana Technology Fund	\$28,080	\$1,707,701
		Total	\$3,315,847	\$58,122,169
7	Brown			
-	210112	Excise Tax Reduction	\$531,644	\$10,938,976
		Supplemental Tuition Support		\$740,722
		City and Town Police and Fire Pensions		\$0
		Build Indiana Fund Local Projects		\$1,169,221
		Local Road and Street Account Distribution		\$156,800
		Indiana Technology Fund	\$4,320	\$536,599
		Total	\$535,964	\$13,542,318
8	Carroll			
		Excise Tax Reduction	\$757,719	\$14,809,733
		Supplemental Tuition Support		\$868,712
		City and Town Police and Fire Pensions	\$1,843	\$78,029
		Build Indiana Fund Local Projects	,	\$702,161
		Local Road and Street Account Distribution		\$197,670
		Indiana Technology Fund	\$10,800	\$682,854
		Total	\$770,362	\$17,339,159
0	G			
9	Cass	Excise Tax Reduction	\$1 167 007	\$24,767,583
			\$1,167,007	
		Supplemental Tuition Support	Ф100 021	\$2,260,380
		City and Town Police and Fire Pensions	\$190,921	\$3,490,066
		Build Indiana Fund Local Projects		\$3,288,510
		Local Road and Street Account Distribution	*· <b>-</b>	\$396,142
		Indiana Technology Fund	\$17,280	\$1,205,481
		Wabash River Heritage		\$269,920
		Total	\$1,375,207	\$35,678,082

10 Clark			
	Excise Tax Reduction	\$3,535,613	\$67,123,356
	Supplemental Tuition Support		\$4,914,248
	City and Town Police and Fire Pensions	\$439,697	\$6,692,075
	Build Indiana Fund Local Projects		\$9,374,127
	Local Road and Street Account Distribution		\$949,229
	Indiana Technology Fund	\$34,128	\$2,498,778
	Total	\$4,009,438	\$91,551,813
11 Clay			
	Excise Tax Reduction	\$827,187	\$16,795,135
	Supplemental Tuition Support		\$1,515,188
	City and Town Police and Fire Pensions	\$41,162	\$754,336
	Build Indiana Fund Local Projects		\$1,697,778
	Local Road and Street Account Distribution	<b></b>	\$256,535
	Indiana Technology Fund	\$4,320	\$831,694
	Total	\$872,670	\$21,850,665
12 Clinton		<b>#4.040.222</b>	<b>#21 100 121</b>
	Excise Tax Reduction	\$1,019,322	\$21,409,134
	Supplemental Tuition Support	Φ154 c02	\$1,993,146
	City and Town Police and Fire Pensions	\$154,603	\$3,308,581
	Build Indiana Fund Local Projects		\$1,730,231
	Local Road and Street Account Distribution	Φ22.7.00	\$325,726
	Indiana Technology Fund	\$23,760	\$1,360,818
	Total	\$1,197,685	\$30,127,636
13 Crawford			
20 014 11014	Excise Tax Reduction	\$225,298	\$5,011,933
	Supplemental Tuition Support	. ,	\$617,386
	City and Town Police and Fire Pensions		\$0
	Build Indiana Fund Local Projects		\$1,415,324
	Local Road and Street Account Distribution		\$100,059
	Indiana Technology Fund	\$4,320	\$645,348
	Total	\$229,618	\$7,790,049
14 Daviess			
	Excise Tax Reduction	\$971,281	\$17,554,601
	Supplemental Tuition Support		\$1,350,582
	City and Town Police and Fire Pensions	\$35,134	\$868,690
	Build Indiana Fund Local Projects		\$1,939,070
	Local Road and Street Account Distribution		\$244,935
	Indiana Technology Fund	\$26,558	\$950,756
	Total	\$1,032,973	\$22,908,633

15 Dearborn			
	Excise Tax Reduction	\$1,796,839	\$34,321,955
	Supplemental Tuition Support		\$2,562,385
	City and Town Police and Fire Pensions	\$46,835	\$607,211
	Build Indiana Fund Local Projects		\$1,422,109
	Local Road and Street Account Distribution		\$451,055
	Indiana Technology Fund	\$21,600	\$1,972,520
	Total	\$1,865,274	\$41,337,234
16 Decatur	Excise Tax Reduction	\$894,590	¢17.054.697
		\$694,390	\$17,054,687 \$1,414,236
	Supplemental Tuition Support City and Town Police and Fire Pensions	\$36,250	\$872,045
	Build Indiana Fund Local Projects	\$30,230	\$2,326,311
	Local Road and Street Account Distribution		\$2,320,311
	Indiana Technology Fund	\$10,800	\$870,321
	Total	\$941,640	\$22,773,636
	Total	Ψ/+1,0+0	Ψ22,113,030
17 DeKalb			
	Excise Tax Reduction	\$1,329,720	\$26,784,421
	Supplemental Tuition Support		\$2,151,930
	City and Town Police and Fire Pensions	\$22,555	\$388,555
	Build Indiana Fund Local Projects		\$1,744,815
	Local Road and Street Account Distribution		\$411,037
	Indiana Technology Fund	\$19,440	\$1,751,132
	Total	\$1,371,715	\$33,231,890
10 D I			
18 Delaware	Excise Tax Reduction	\$3,430,865	\$70,996,814
	Supplemental Tuition Support	,-,,	\$6,006,536
	City and Town Police and Fire Pensions	\$605,740	\$12,273,689
	Build Indiana Fund Local Projects		\$6,054,088
	Local Road and Street Account Distribution		\$1,188,054
	Indiana Technology Fund	\$41,685	\$3,050,255
	Total	\$4,078,289	\$99,569,435
19 Dubois	Excise Tax Reduction	\$1,715,962	\$31,905,847
	Supplemental Tuition Support	Ψ1,113,702	\$1,955,731
	City and Town Police and Fire Pensions	\$33,352	\$529,617
	Build Indiana Fund Local Projects	ψ55,554	\$6,293,236
	Local Road and Street Account Distribution		\$368,240
	Indiana Technology Fund	\$38,817	\$1,577,473
	Total	\$1,788,131	\$42,630,143
	Tual	Ψ1,/00,131	Ψτ2,030,143

20 Elkhart			
	Excise Tax Reduction	\$5,686,953	\$112,739,837
	Supplemental Tuition Support		\$7,963,125
	City and Town Police and Fire Pensions	\$813,811	\$13,744,546
	Build Indiana Fund Local Projects		\$8,694,986
	Local Road and Street Account Distribution		\$1,747,760
	Indiana Technology Fund	\$47,520	\$4,957,754
	Total	\$6,548,284	\$149,848,009
21 Fayette			
	Excise Tax Reduction	\$586,488	\$14,495,707
	Supplemental Tuition Support		\$1,546,130
	City and Town Police and Fire Pensions	\$205,887	\$4,339,244
	Build Indiana Fund Local Projects		\$2,435,628
	Local Road and Street Account Distribution		\$270,661
	Indiana Technology Fund	\$10,800	\$690,306
	Total	\$803,175	\$23,777,676
22 Floyd			
	Excise Tax Reduction	\$2,627,017	\$51,612,400
	Supplemental Tuition Support		\$3,413,799
	City and Town Police and Fire Pensions	\$603,526	\$9,974,690
	Build Indiana Fund Local Projects		\$4,141,661
	Local Road and Street Account Distribution		\$704,153
	Indiana Technology Fund	\$19,440	\$1,534,069
	Total	\$3,249,983	\$71,380,772
23 Fountain			
	Excise Tax Reduction	\$571,316	\$11,410,326
	Supplemental Tuition Support		\$1,035,238
	City and Town Police and Fire Pensions	\$20,046	\$213,509
	Build Indiana Fund Local Projects		\$1,145,353
	Local Road and Street Account Distribution		\$174,038
	Indiana Technology Fund	\$17,280	\$645,741
	Total	\$608,642	\$14,624,206
24 Franklin			
	Excise Tax Reduction	\$744,043	\$14,554,068
	Supplemental Tuition Support	<b>*</b> 0 = :-	\$988,045
	City and Town Police and Fire Pensions	\$9,560	\$18,513
	Build Indiana Fund Local Projects		\$1,330,000
	Local Road and Street Account Distribution		\$205,143
	Indiana Technology Fund	\$6,480	\$650,723
	Total	\$760,083	\$17,746,492

25 Fulton			
	Excise Tax Reduction	\$846,428	\$14,260,237
	Supplemental Tuition Support		\$857,778
	City and Town Police and Fire Pensions	\$17,822	\$276,236
	Build Indiana Fund Local Projects		\$1,377,539
	Local Road and Street Account Distribution		\$201,599
	Indiana Technology Fund	\$12,960	\$879,053
	Total	\$877,211	\$17,852,443
		<del></del>	
26 Gibson			
	Excise Tax Reduction	\$1,407,220	\$24,390,176
	Supplemental Tuition Support		\$1,588,280
	City and Town Police and Fire Pensions	\$60,656	\$1,062,874
	Build Indiana Fund Local Projects		\$2,437,421
	Local Road and Street Account Distribution		\$314,453
	Indiana Technology Fund	\$19,440	\$1,255,537
	Total	\$1,487,316	\$31,048,741
27 Grant			
	Excise Tax Reduction	\$1,951,253	\$43,841,128
	Supplemental Tuition Support		\$4,577,783
	City and Town Police and Fire Pensions	\$353,476	\$6,911,100
	Build Indiana Fund Local Projects		\$6,509,831
	Local Road and Street Account Distribution		\$775,967
	Indiana Technology Fund	\$22,920	\$2,159,222
	Total	\$2,327,649	\$64,775,030
28 Greene			
	Excise Tax Reduction	\$1,035,037	\$20,186,260
	Supplemental Tuition Support		\$1,961,863
	City and Town Police and Fire Pensions	\$24,287	\$590,363
	Build Indiana Fund Local Projects		\$1,563,302
	Local Road and Street Account Distribution		\$306,033
	Indiana Technology Fund	\$30,240	\$1,872,463
	Total	\$1,089,564	\$26,480,285
29 Hamilton			
	Excise Tax Reduction	\$22,199,648	\$288,019,411
	Supplemental Tuition Support		\$6,261,205
	City and Town Police and Fire Pensions	\$247,329	\$3,641,333
	Build Indiana Fund Local Projects		\$2,565,285
	Local Road and Street Account Distribution		\$1,625,835
	Indiana Technology Fund	\$84,240	\$4,575,787
	Total	\$22,531,217	\$306,688,856
			<u> </u>

30 Hancock			
	Excise Tax Reduction	\$3,215,128	\$57,992,128
	Supplemental Tuition Support		\$2,809,927
	City and Town Police and Fire Pensions	\$50,739	\$763,955
	Build Indiana Fund Local Projects		\$2,910,064
	Local Road and Street Account Distribution		\$575,438
	Indiana Technology Fund	\$46,194	\$1,668,654
	Total	\$3,312,061	\$66,720,167
31 Harrison			
	Excise Tax Reduction	\$1,229,555	\$24,762,779
	Supplemental Tuition Support		\$1,934,236
	Build Indiana Fund Local Projects		\$1,381,596
	Local Road and Street Account Distribution		\$345,851
	Indiana Technology Fund	\$23,760	\$1,586,219
	Total	\$1,253,315	\$30,010,681
32 Hendricks			
	Excise Tax Reduction	\$7,044,772	\$113,609,842
	Supplemental Tuition Support		\$4,619,002
	City and Town Police and Fire Pensions	\$88,784	\$1,064,613
	Job Creation and Economic Development		\$3,930,485
	Build Indiana Fund Local Projects		\$3,667,655
	Local Road and Street Account Distribution		\$952,947
	Indiana Technology Fund	\$62,640	\$3,279,870
	Total	\$7,196,195	\$131,124,414
33 Henry		04.777.464	<b>42.4.5.4.5.020</b>
	Excise Tax Reduction	\$1,577,161	\$34,746,820
	Supplemental Tuition Support	44	\$2,919,814
	City and Town Police and Fire Pensions	\$152,579	\$3,721,573
	Build Indiana Fund Local Projects		\$5,336,639
	Local Road and Street Account Distribution		\$540,849
	Indiana Technology Fund	\$30,240	\$1,795,848
	Total	\$1,759,981	\$49,061,544
24 11			
34 Howard	Excise Tax Reduction	\$3,419,564	\$73,107,994
	Supplemental Tuition Support	Ψ5, +17, 50+	\$4,270,066
	City and Town Police and Fire Pensions	\$844,188	\$15,890,933
	Job Creation and Economic Development	ψ0 <del>11,</del> 100	\$1,800,000
	Build Indiana Fund Local Projects		\$4,338,583
	Local Road and Street Account Distribution		\$4,338,383 \$915,100
		¢21.560	
	Indiana Technology Fund	\$34,560	\$2,303,623
	Total	\$4,298,313	\$102,626,300

Excise Tax Reduction	35 Huntington			
City and Town Police and Fire Pensions   \$231,643   \$4,028,949   Build Indiana Fund Local Projects   \$2,166,236   Local Road and Street Account Distribution   \$11,967   \$1,136,866   Total   \$1,455,035   \$34,356,460   \$34,360,460   \$34,360		Excise Tax Reduction	\$1,211,425	\$24,550,608
Build Indiana Fund Local Projects		Supplemental Tuition Support		\$2,100,520
		City and Town Police and Fire Pensions	\$231,643	\$4,028,949
Indiana Technology Fund   \$11,967   \$1,136,866   Total   \$1,365,035   \$34,356,460   \$34,455,035   \$34,356,460   \$34,455,035   \$34,356,460   \$34,455,035   \$34,356,460   \$34,455,035   \$34,256,460   \$34,266   \$32,008,138   \$34,266   \$32,008,138   \$34,266   \$32,008,138   \$34,266   \$32,008,138   \$32,009,079   \$34,154   \$32,009,079   \$34,154   \$32,009,079   \$34,154   \$32,009,079   \$34,154   \$32,381,097   \$33,78,01   \$34,154   \$33,78,01   \$33,78,01   \$34,154   \$33,78,01   \$34,154   \$34,154   \$34,177,379		Build Indiana Fund Local Projects		\$2,166,236
		Local Road and Street Account Distribution		\$373,281
Section   Sect		Indiana Technology Fund	\$11,967	\$1,136,866
Excise Tax Reduction   \$1,384,269   \$27,008,138   \$20,014,88   \$20,014,88   \$20,007,007,007,007,007,007,007,007,007,0		Total	\$1,455,035	\$34,356,460
Excise Tax Reduction   \$1,384,269   \$27,008,138   \$20,014,88   \$20,014,88   \$20,007,007,007,007,007,007,007,007,007,0	26 Jackson			
Supplemental Tuition Support   \$2,021,485   City and Town Police and Fire Pensions   \$131,549   \$2,090,079   Build Indiana Fund Local Projects   \$2,381,097   Local Road and Street Account Distribution   \$19,440   \$1,477,379   Total   \$1,535,257   \$35,375,079   \$17   Indiana Technology Fund   \$1,406,272   \$24,055,518   \$1,306,272   \$24,055,518   \$2,2830	50 Jackson	Evoice Tay Reduction	\$1.384.260	\$27,008,138
City and Town Police and Fire Pensions   \$13,549   \$2,090,079   Build Indiana Fund Local Projects   \$2,381,097   Local Road and Street Account Distribution   \$397,801   Indiana Technology Fund   \$1,440   \$1,477,379   Total   \$1,535,257   \$355,375,979   \$7 Jasper   Excise Tax Reduction   \$1,306,272   \$24,055,518   \$2,830   \$			ψ1,304,209	
Build Indiana Fund Local Projects   S2,381,097     Local Road and Street Account Distribution   S397,801     Indiana Technology Fund   S19,440   S1,477,379     Total   S1,535,257   S35,375,079     37 Jasper   Excise Tax Reduction   S1,306,272   S24,055,518     Supplemental Tuition Support   S1,306,272   S24,055,518     Supplemental Tuition Support   S2,837     Local Road and Street Account Distribution   S287,833     Indiana Technology Fund   S16,632   S1,035,920     Total   S1,302,904   S29,133,139     38 Jay   Excise Tax Reduction   S521,397   S11,208,726     Supplemental Tuition Support   S23,923   S556,187     Build Indiana Fund Local Projects   S2,3937   S11,208,726     Supplemental Tuition Support   S23,923   S556,187     Build Indiana Fund Local Projects   S3,337,620     Local Road and Street Account Distribution   S221,516     Indiana Technology Fund   S4,320   S705,507     Total   S54,854   S540,640   S17,340,038     39 Jefferson   S901,263   S19,044,375     Supplemental Tuition Support   S1,548,854     City and Town Police and Fire Pensions   S53,037   S881,868     Build Indiana Fund Local Projects   S1,346,048     City and Town Police and Fire Pensions   S53,037   S881,868     Build Indiana Fund Local Projects   S1,426,048     City and Town Police and Fire Pensions   S53,037   S881,868     Build Indiana Fund Local Projects   S1,426,048     City and Town Police and Fire Pensions   S53,037   S881,868     Build Indiana Fund Local Projects   S1,426,048     City and Town Police and Fire Pensions   S53,037   S881,868     Build Indiana Fund Local Projects   S1,426,048     City and Town Police and Fire Pensions   S53,037   S881,868     City and Town Police and Fire Pensions   S53,037   S881,868     City and Town Police and Fire Pensions   S53,037   S881,868     City and Town Police and Fire Pensions   S53,037   S881,868     City and Town Police and Fire Pensions   S53,037   S881,868     City and Town Police and Fire Pensions   S53,037   S881,868     City and Town Police and Fire Pensions   S53,037   S881,8			\$131.549	
Local Road and Street Account Distribution Indiana Technology Fund \$19,440 \$1,477,379     Total \$1,535,257 \$35,375,979		•	Ψ131,347	
Indiana Technology Fund   \$19,440   \$1,477,379   Total   \$1,535,257   \$35,375,979   \$35,375   \$3		·		
Total   \$1,535,257   \$35,375,979			\$19 440	
Excise Tax Reduction				
Excise Tax Reduction				
Supplemental Tuition Support   \$1,166,268     City and Town Police and Fire Pensions   \$2,830     Build Indiana Fund Local Projects   \$2,584,771     Local Road and Street Account Distribution   \$287,833     Indiana Technology Fund   \$16,632   \$1,035,920     Total   \$13,322,904   \$29,133,139      Supplemental Tuition Support   \$11,208,726     Supplemental Tuition Support   \$1,310,482     City and Town Police and Fire Pensions   \$23,923   \$556,187     Build Indiana Fund Local Projects   \$3,337,620     Local Road and Street Account Distribution   \$221,516     Indiana Technology Fund   \$4,320   \$705,507     Total   \$549,640   \$17,340,038      Supplemental Tuition Support   \$1,548,854     City and Town Police and Fire Pensions   \$53,037   \$881,868     Build Indiana Fund Local Projects   \$1,426,048     Local Road and Street Account Distribution   \$290,948     Indiana Technology Fund   \$11,280   \$983,632     Supplemental Tuition Support   \$1,426,048     Local Road and Street Account Distribution   \$290,948     Indiana Technology Fund   \$11,280   \$983,632     Supplemental Tuition Support   \$1,548,854     City and Town Police and Fire Pensions   \$53,037   \$881,868     Build Indiana Fund Local Projects   \$1,426,048     Local Road and Street Account Distribution   \$290,948     Indiana Technology Fund   \$11,280   \$983,632	37 Jasper		4	
City and Town Police and Fire Pensions   \$2,830     Build Indiana Fund Local Projects   \$2,584,771     Local Road and Street Account Distribution   \$287,833     Indiana Technology Fund   \$16,632   \$1,035,920     Total   \$1,322,904   \$29,133,139     Say   Excise Tax Reduction   \$521,397   \$11,208,726     Supplemental Tuition Support   \$1,310,482     City and Town Police and Fire Pensions   \$23,923   \$556,187     Build Indiana Fund Local Projects   \$3,337,620     Local Road and Street Account Distribution   \$43,320   \$705,507     Total   \$549,640   \$17,340,038     Supplemental Tuition Support   \$1,548,854     City and Town Police and Fire Pensions   \$530,37   \$881,868     Build Indiana Fund Local Projects   \$1,426,048     Local Road and Street Account Distribution   \$290,948     Indiana Technology Fund   \$11,280   \$993,632     Supplemental Tuition Support   \$1,426,048     Local Road and Street Account Distribution   \$290,948     Indiana Technology Fund   \$11,280   \$993,632			\$1,306,272	
Build Indiana Fund Local Projects   \$2,584,771     Local Road and Street Account Distribution   \$287,833     Indiana Technology Fund   \$16,632   \$1,035,920     Total   \$1,322,904   \$29,133,139     Say Jefferson   \$521,397   \$11,208,726     Supplemental Tuition Support   \$1,310,482     City and Town Police and Fire Pensions   \$23,923   \$556,187     Build Indiana Fund Local Projects   \$3,337,620     Local Road and Street Account Distribution   \$221,516     Indiana Technology Fund   \$4,320   \$705,507     Total   \$549,640   \$17,340,038     Supplemental Tuition Support   \$1,548,854     City and Town Police and Fire Pensions   \$53,037   \$881,868     Build Indiana Fund Local Projects   \$1,426,048     Local Road and Street Account Distribution   \$209,948     Indiana Technology Fund   \$11,280   \$983,632     Supplemental Tuition Support   \$1,426,048     Local Road and Street Account Distribution   \$290,948     Indiana Technology Fund   \$11,280   \$983,632     Supplemental Tuition Support   \$1,426,048     Local Road and Street Account Distribution   \$290,948     Indiana Technology Fund   \$11,280   \$983,632     Supplemental Tuition Support   \$1,426,048     Local Road and Street Account Distribution   \$290,948     Indiana Technology Fund   \$11,280   \$983,632				
Local Road and Street Account Distribution		-		
Indiana Technology Fund   \$16,632   \$1,035,920   Total   \$1,322,904   \$29,133,139   \$38		•		
Total         \$1,322,904         \$29,133,139           38 Jay         Excise Tax Reduction         \$521,397         \$11,208,726           Supplemental Tuition Support         \$1,310,482         \$1,310,482           City and Town Police and Fire Pensions         \$23,923         \$556,187           Build Indiana Fund Local Projects         \$3,337,620         \$221,516           Local Road and Street Account Distribution         \$4,320         \$705,507           Total         \$549,640         \$17,340,038           39 Jefferson           Excise Tax Reduction         \$901,263         \$19,044,375           Supplemental Tuition Support         \$1,548,854           City and Town Police and Fire Pensions         \$53,037         \$881,868           Build Indiana Fund Local Projects         \$1,426,048           Local Road and Street Account Distribution         \$290,948           Indiana Technology Fund         \$11,280         \$983,632			Φ1.C. C22	
Excise Tax Reduction   \$521,397   \$11,208,726   \$11,208,726   \$1,310,482   \$1,310,482   \$1,310,482   \$1,310,482   \$1,310,482   \$1,310,482   \$1,310,482   \$1,310,482   \$1,310,482   \$1,310,482   \$1,310,482   \$1,310,482   \$1,310,482   \$1,310,482   \$1,310,482   \$1,310,482   \$1,337,620   \$1,337,620   \$1,337,620   \$1,337,620   \$1,340,038   \$1,342,004   \$1,340,038   \$1,340				
Excise Tax Reduction   \$521,397   \$11,208,726   Supplemental Tuition Support   \$1,310,482   City and Town Police and Fire Pensions   \$23,923   \$556,187   Build Indiana Fund Local Projects   \$3,337,620   Local Road and Street Account Distribution   \$221,516   Indiana Technology Fund   \$4,320   \$705,507   Total   \$549,640   \$17,340,038   \$39   Jefferson   \$901,263   \$19,044,375   Supplemental Tuition Support   \$1,548,854   City and Town Police and Fire Pensions   \$53,037   \$881,868   Build Indiana Fund Local Projects   \$1,426,048   Local Road and Street Account Distribution   \$290,948   Indiana Technology Fund   \$11,280   \$993,632		Total	\$1,322,904	\$29,133,139
Supplemental Tuition Support   \$1,310,482	38 Jay			
City and Town Police and Fire Pensions   \$23,923   \$556,187     Build Indiana Fund Local Projects   \$3,337,620     Local Road and Street Account Distribution   \$221,516     Indiana Technology Fund   \$4,320   \$705,507     Total   \$549,640   \$17,340,038		Excise Tax Reduction	\$521,397	\$11,208,726
Build Indiana Fund Local Projects   \$3,337,620     Local Road and Street Account Distribution   \$221,516     Indiana Technology Fund   \$4,320   \$705,507     Total   \$549,640   \$17,340,038      Supplemental Tuition Support   \$1,548,854     City and Town Police and Fire Pensions   \$53,037   \$881,868     Build Indiana Fund Local Projects   \$1,426,048     Local Road and Street Account Distribution   \$290,948     Indiana Technology Fund   \$11,280   \$983,632		Supplemental Tuition Support		\$1,310,482
Local Road and Street Account Distribution		City and Town Police and Fire Pensions	\$23,923	\$556,187
Indiana Technology Fund         \$4,320         \$705,507           Total         \$549,640         \$17,340,038           Supplemental Tuition Support         \$901,263         \$19,044,375           Supplemental Tuition Support         \$1,548,854           City and Town Police and Fire Pensions         \$53,037         \$881,868           Build Indiana Fund Local Projects         \$1,426,048           Local Road and Street Account Distribution         \$290,948           Indiana Technology Fund         \$11,280         \$983,632		Build Indiana Fund Local Projects		\$3,337,620
Total         \$549,640         \$17,340,038           39 Jefferson           Excise Tax Reduction         \$901,263         \$19,044,375           Supplemental Tuition Support         \$1,548,854           City and Town Police and Fire Pensions         \$53,037         \$881,868           Build Indiana Fund Local Projects         \$1,426,048           Local Road and Street Account Distribution         \$290,948           Indiana Technology Fund         \$11,280         \$983,632		Local Road and Street Account Distribution		\$221,516
Excise Tax Reduction \$901,263 \$19,044,375 Supplemental Tuition Support \$1,548,854 City and Town Police and Fire Pensions \$53,037 \$881,868 Build Indiana Fund Local Projects \$1,426,048 Local Road and Street Account Distribution \$290,948 Indiana Technology Fund \$11,280 \$983,632		Indiana Technology Fund	\$4,320	\$705,507
Excise Tax Reduction \$901,263 \$19,044,375 Supplemental Tuition Support \$1,548,854 City and Town Police and Fire Pensions \$53,037 \$881,868 Build Indiana Fund Local Projects \$1,426,048 Local Road and Street Account Distribution \$290,948 Indiana Technology Fund \$11,280 \$983,632		Total	\$549,640	\$17,340,038
Excise Tax Reduction \$901,263 \$19,044,375 Supplemental Tuition Support \$1,548,854 City and Town Police and Fire Pensions \$53,037 \$881,868 Build Indiana Fund Local Projects \$1,426,048 Local Road and Street Account Distribution \$290,948 Indiana Technology Fund \$11,280 \$983,632	39 Jefferson			
City and Town Police and Fire Pensions\$53,037\$881,868Build Indiana Fund Local Projects\$1,426,048Local Road and Street Account Distribution\$290,948Indiana Technology Fund\$11,280\$983,632	37 generati	Excise Tax Reduction	\$901,263	\$19,044,375
Build Indiana Fund Local Projects \$1,426,048 Local Road and Street Account Distribution \$290,948 Indiana Technology Fund \$11,280 \$983,632		Supplemental Tuition Support		\$1,548,854
Local Road and Street Account Distribution\$290,948Indiana Technology Fund\$11,280\$983,632		City and Town Police and Fire Pensions	\$53,037	\$881,868
Indiana Technology Fund         \$11,280         \$983,632		Build Indiana Fund Local Projects		\$1,426,048
		Local Road and Street Account Distribution		\$290,948
Total \$965 580 \$24 175 725		Indiana Technology Fund	\$11,280	\$983,632
φ21,173,725 φ21,173,725		Total	\$965,580	\$24,175,725

40 Jennings			
	Excise Tax Reduction	\$710,244	\$14,659,083
	Supplemental Tuition Support		\$1,448,874
	City and Town Police and Fire Pensions	\$11,241	\$247,893
	Build Indiana Fund Local Projects		\$1,668,570
	Local Road and Street Account Distribution		\$237,856
	Indiana Technology Fund	\$4,320	\$1,187,374
	Total	\$725,805	\$19,449,650
41 Johnson			
41 Juliisun	Excise Tax Reduction	\$6,049,823	\$106,726,141
	Supplemental Tuition Support	Ψ0,042,023	\$5,282,940
	City and Town Police and Fire Pensions	\$150,539	\$2,291,640
	Build Indiana Fund Local Projects	Ψ130,337	\$5,658,191
	Local Road and Street Account Distribution		\$1,075,057
	Indiana Technology Fund	\$56,894	\$3,506,887
	Total	\$6,257,256	\$124,540,856
	Total	Ψ0,231,230	Ψ124,340,030
42 Knox			
	Excise Tax Reduction	\$1,362,723	\$24,667,245
	Supplemental Tuition Support	<b>.</b>	\$2,024,017
	City and Town Police and Fire Pensions	\$99,596	\$2,265,816
	Build Indiana Fund Local Projects		\$2,018,755
	Local Road and Street Account Distribution	Φ1 <b>7 3</b> 00	\$371,615
	Indiana Technology Fund	\$17,280	\$1,415,367
	Wabash River Heritage		\$322,917
	Total	\$1,479,599	\$33,085,732
43 Kosciusko			
	Excise Tax Reduction	\$2,650,414	\$51,007,858
	Supplemental Tuition Support		\$3,491,066
	City and Town Police and Fire Pensions	\$75,111	\$1,312,565
	Build Indiana Fund Local Projects		\$9,791,504
	Local Road and Street Account Distribution		\$742,974
	Indiana Technology Fund	\$15,120	\$2,495,650
	Total	\$2,740,645	\$68,841,617
44 LaGrange			
zworunge	Excise Tax Reduction	\$792,907	\$16,041,282
	Supplemental Tuition Support	, ,	\$1,256,041
	City and Town Police and Fire Pensions		\$1,136,250
	Build Indiana Fund Local Projects		\$7,352,372
	Local Road and Street Account Distribution		\$240,204
	Indiana Technology Fund	\$17,280	\$918,892
	Total	\$810,187	\$26,945,042
	<del></del>		+=-, <b>.</b> ,2

	-	•
15		ake
-	1.7	ant

43 Lake			
	Excise Tax Reduction	\$17,885,888	\$326,269,936
	Supplemental Tuition Support		\$29,080,529
	City and Town Police and Fire Pensions	\$4,198,889	\$80,806,795
	Build Indiana Fund Local Projects		\$36,653,316
	Local Road and Street Account Distribution		\$4,694,735
	Indiana Technology Fund	\$120,510	\$16,631,595
	Total	\$22,205,288	\$494,136,906
46 LaPorte			
	Excise Tax Reduction	\$3,843,091	\$77,053,305
	Supplemental Tuition Support		\$5,737,825
	City and Town Police and Fire Pensions	\$612,525	\$10,702,864
	Build Indiana Fund Local Projects		\$13,576,449
	Local Road and Street Account Distribution		\$1,165,245
	Indiana Technology Fund	\$34,560	\$2,916,638
	Total	\$4,490,177	\$111,152,326
47 Lawrence			
	Excise Tax Reduction	\$1,402,988	\$30,118,883
	Supplemental Tuition Support		\$2,448,566
	City and Town Police and Fire Pensions	\$160,832	\$3,811,660
	Build Indiana Fund Local Projects		\$2,141,709
	Local Road and Street Account Distribution		\$437,640
	Indiana Technology Fund	\$8,640	\$2,020,946
	Total	\$1,572,460	\$40,979,404
48 Madison			
	Excise Tax Reduction	\$4,206,617	\$94,343,561
	Supplemental Tuition Support		\$7,182,410
	City and Town Police and Fire Pensions	\$917,861	\$17,467,764
	Build Indiana Fund Local Projects		\$6,950,539
	Local Road and Street Account Distribution		\$1,400,432
	Indiana Technology Fund	\$32,400	\$3,909,131
	Total	\$5,156,878	\$131,253,837
49 Marion			
	Excise Tax Reduction	\$30,788,459	\$610,758,846
	Supplemental Tuition Support		\$36,075,483
	City and Town Police and Fire Pensions	\$8,246,074	\$140,389,194
	Job Creation and Economic Development		\$20,200,000
	Build Indiana Fund Local Projects		\$43,929,486
	Local Road and Street Account Distribution		\$9,015,621
	Indiana Technology Fund	\$128,892	\$16,476,632
	Total	\$39,163,425	\$876,845,262
	10		· · ·

50 Marshall			
	Excise Tax Reduction	\$1,474,826	\$29,752,492
	Supplemental Tuition Support		\$2,728,044
	City and Town Police and Fire Pensions	\$36,062	\$749,665
	Build Indiana Fund Local Projects		\$3,605,357
	Local Road and Street Account Distribution		\$437,700
	Indiana Technology Fund	\$28,925	\$1,556,568
	Total	\$1,539,812	\$38,829,827
51 Martin			
	Excise Tax Reduction	\$302,025	\$6,184,059
	Supplemental Tuition Support		\$667,838
	City and Town Police and Fire Pensions	\$2,468	\$104,424
	Build Indiana Fund Local Projects		\$1,457,910
	Local Road and Street Account Distribution		\$99,810
	Indiana Technology Fund	\$10,800	\$700,276
	Total	\$315,293	\$9,214,317
52 Miami			
32 Wilaini	Excise Tax Reduction	\$1,102,667	\$23,052,213
	Supplemental Tuition Support	Ψ1,102,007	\$2,341,833
	City and Town Police and Fire Pensions	\$146,437	\$2,921,129
	Build Indiana Fund Local Projects	Ψ1.0,107	\$1,171,780
	Local Road and Street Account Distribution		\$352,708
	Indiana Technology Fund	\$21,600	\$1,722,985
	Total	\$1,270,704	\$31,562,648
			1 -
53 Monroe			
	Excise Tax Reduction	\$3,985,148	\$70,772,391
	Supplemental Tuition Support		\$3,711,526
	City and Town Police and Fire Pensions	\$449,365	\$7,301,181
	Build Indiana Fund Local Projects		\$5,421,195
	Local Road and Street Account Distribution		\$1,006,252
	Indiana Technology Fund	\$28,080	\$1,686,204
	Total	\$4,462,593	\$89,898,749
54 M			
54 Montgomery	Excise Tax Reduction	\$1,211,840	\$24,168,648
	Supplemental Tuition Support	Ψ1, <b>Ξ</b> 11,0.10	\$1,765,798
	City and Town Police and Fire Pensions	\$142,919	\$2,282,299
	Build Indiana Fund Local Projects	Ψ1 12 <sub>9</sub> /1/	\$2,499,023
	Local Road and Street Account Distribution		\$359,012
	Indiana Technology Fund	\$17,280	\$1,221,847
	Total	\$1,372,038	\$32,296,628
	Tutai	φ1,3/2,030	ψ32,270,026

55 Morgan			
	Excise Tax Reduction	\$2,550,513	\$51,060,659
	Supplemental Tuition Support		\$3,493,479
	City and Town Police and Fire Pensions	\$58,271	\$998,345
	Build Indiana Fund Local Projects		\$2,618,383
	Local Road and Street Account Distribution		\$630,692
	Indiana Technology Fund	\$25,920	\$1,939,228
	Total	\$2,634,704	\$60,740,786
			_
56 Newton			
	Excise Tax Reduction	\$556,323	\$10,721,909
	Supplemental Tuition Support		\$878,432
	City and Town Police and Fire Pensions		\$0
	Build Indiana Fund Local Projects		\$2,492,988
	Local Road and Street Account Distribution		\$150,822
	Indiana Technology Fund	\$10,800	\$758,774
	Total	\$567,123	\$15,002,925
57 Noble			
	Excise Tax Reduction	\$1,343,744	\$27,031,603
	Supplemental Tuition Support		\$2,324,521
	City and Town Police and Fire Pensions	\$22,404	\$425,832
	Build Indiana Fund Local Projects		\$3,366,326
	Local Road and Street Account Distribution		\$410,072
	Indiana Technology Fund	\$17,926	\$1,511,964
	Total	\$1,384,075	\$35,070,319
58 Ohio			
	Excise Tax Reduction	\$197,158	\$3,904,964
	Supplemental Tuition Support		\$345,335
	City and Town Police and Fire Pensions		\$0
	Build Indiana Fund Local Projects		\$325,067
	Local Road and Street Account Distribution		\$54,612
	Indiana Technology Fund	\$6,480	\$422,751
	Total	\$203,638	\$5,052,729
59 Orange			
	Excise Tax Reduction	\$552,724	\$11,529,423
	Supplemental Tuition Support		\$1,105,941
	City and Town Police and Fire Pensions		\$0
	Build Indiana Fund Local Projects		\$1,075,568
	Local Road and Street Account Distribution		\$173,183
	Indiana Technology Fund	\$17,280	\$1,038,446
	Total	\$570,004	\$14,922,561
			<u> </u>

60 Owen			
	Excise Tax Reduction	\$544,205	\$11,896,143
	Supplemental Tuition Support		\$1,012,737
	City and Town Police and Fire Pensions		\$0
	Build Indiana Fund Local Projects		\$1,138,709
	Local Road and Street Account Distribution		\$186,703
	Indiana Technology Fund	\$4,320	\$868,499
	Total	\$548,525	\$15,102,791
61 Parke			
	Excise Tax Reduction	\$478,005	\$10,172,301
	Supplemental Tuition Support		\$823,801
	City and Town Police and Fire Pensions		\$0
	Build Indiana Fund Local Projects		\$895,100
	Local Road and Street Account Distribution		\$147,344
	Indiana Technology Fund	\$8,640	\$805,790
	Total	\$486,645	\$12,844,335
62 Perry			
•	Excise Tax Reduction	\$530,365	\$11,009,719
	Supplemental Tuition Support		\$1,181,805
	City and Town Police and Fire Pensions	\$15,510	\$250,359
	Build Indiana Fund Local Projects		\$3,009,321
	Local Road and Street Account Distribution		\$172,988
	Indiana Technology Fund	\$15,120	\$1,027,443
	Total	\$560,995	\$16,651,635
63 Pike			
	Excise Tax Reduction	\$416,119	\$8,160,134
	Supplemental Tuition Support		\$505,836
	City and Town Police and Fire Pensions		\$29,592
	Build Indiana Fund Local Projects		\$1,446,943
	Local Road and Street Account Distribution		\$122,469
	Indiana Technology Fund	\$6,480	\$418,480
	Total	\$422,599	\$10,683,455
64 Porter			
	Excise Tax Reduction	\$7,699,931	\$132,698,617
	Supplemental Tuition Support	• • •	\$7,357,227
	City and Town Police and Fire Pensions	\$360,975	\$5,479,457
	Build Indiana Fund Local Projects	•	\$14,525,888
	Local Road and Street Account Distribution		\$1,461,558
	Indiana Technology Fund	\$70,880	\$4,164,862
	Total	\$8,131,786	\$165,687,609
			. ,,

65 Posey			
	Excise Tax Reduction	\$1,153,600	\$21,204,022
	Supplemental Tuition Support		\$1,078,029
	City and Town Police and Fire Pensions	\$26,956	\$524,840
	Build Indiana Fund Local Projects		\$3,836,183
	Local Road and Street Account Distribution		\$255,932
	Indiana Technology Fund	\$15,120	\$1,119,071
	Total	\$1,195,676	\$28,018,077
66 Pulaski			
	Excise Tax Reduction	\$476,780	\$9,231,573
	Supplemental Tuition Support		\$728,182
	City and Town Police and Fire Pensions		\$0
	Build Indiana Fund Local Projects		\$765,154
	Local Road and Street Account Distribution		\$131,620
	Indiana Technology Fund	\$10,800	\$664,734
	Total	\$487,580	\$11,521,263
67 Putnam			
	Excise Tax Reduction	\$1,127,803	\$22,799,980
	Supplemental Tuition Support		\$1,906,393
	City and Town Police and Fire Pensions	\$31,038	\$589,138
	Build Indiana Fund Local Projects		\$1,008,802
	Local Road and Street Account Distribution		\$301,888
	Indiana Technology Fund	\$36,504	\$1,435,389
	Total	\$1,195,345	\$28,041,590
68 Randolph			
	Excise Tax Reduction	\$741,010	\$15,284,758
	Supplemental Tuition Support		\$1,668,326
	City and Town Police and Fire Pensions	\$16,235	\$1,841,898
	Build Indiana Fund Local Projects		\$2,661,659
	Local Road and Street Account Distribution		\$284,140
	Indiana Technology Fund	\$21,600	\$1,187,087
	Total	\$778,845	\$22,927,868
69 Ripley			
	Excise Tax Reduction	\$913,953	\$18,261,970
	Supplemental Tuition Support		\$1,578,663
	City and Town Police and Fire Pensions		\$119,537
	Build Indiana Fund Local Projects		\$1,844,623
	Local Road and Street Account Distribution		\$271,557
	Indiana Technology Fund	\$32,400	\$1,399,295
	Total	\$946,353	\$23,475,645

70 Rush			
	Excise Tax Reduction	\$563,292	\$11,521,463
	Supplemental Tuition Support		\$875,492
	City and Town Police and Fire Pensions	\$36,815	\$798,896
	Build Indiana Fund Local Projects		\$2,178,572
	Local Road and Street Account Distribution		\$176,896
	Indiana Technology Fund	\$6,480	\$453,712
	Total	\$606,587	\$16,005,031
		<del></del>	
71 St. Joseph			
-	Excise Tax Reduction	\$8,280,686	\$168,954,030
	Supplemental Tuition Support		\$11,357,557
	City and Town Police and Fire Pensions	\$2,078,637	\$34,489,446
	Job Creation and Economic Development		\$1,802,848
	Build Indiana Fund Local Projects		\$17,129,849
	Local Road and Street Account Distribution		\$2,752,812
	Indiana Technology Fund	\$36,341	\$3,761,224
	Total	\$10,395,664	\$240,247,766
			· · · · · ·
72 Scott			
5000	Excise Tax Reduction	\$584,536	\$12,509,367
	Supplemental Tuition Support		\$1,391,995
	City and Town Police and Fire Pensions	\$20,573	\$578,832
	Build Indiana Fund Local Projects	. ,	\$1,609,145
	Local Road and Street Account Distribution		\$224,154
	Indiana Technology Fund	\$8,640	\$1,197,217
	Total	\$613,748	\$17,510,711
		<del></del>	
73 Shelby			
,	Excise Tax Reduction	\$1,476,550	\$30,225,923
	Supplemental Tuition Support		\$2,330,442
	City and Town Police and Fire Pensions	\$113,664	\$2,369,812
	Build Indiana Fund Local Projects		\$2,393,104
	Local Road and Street Account Distribution		\$437,052
	Indiana Technology Fund	\$27,360	\$1,510,679
	Total	\$1,617,574	\$39,267,011
		1 72 1721	122, 22,
74 Spencer			
74 Spencer	Excise Tax Reduction	\$783,826	\$14,865,778
	Supplemental Tuition Support	+, **, **	\$976,669
	City and Town Police and Fire Pensions		\$0
	Build Indiana Fund Local Projects		\$1,101,606
	Local Road and Street Account Distribution		\$191,145
	Indiana Technology Fund	\$15,120	\$2,781,593
	Total	\$798,946	\$19,916,790
	- 7 ****	Ψ1,70,710	Ψ12,210,720

75 Starke			
	Excise Tax Reduction	\$716,502	\$14,183,568
	Supplemental Tuition Support		\$1,470,095
	City and Town Police and Fire Pensions	\$8,592	\$124,814
	Build Indiana Fund Local Projects		\$906,622
	Local Road and Street Account Distribution		\$229,963
	Indiana Technology Fund	\$12,960	\$1,304,178
	Total	\$738,054	\$18,219,240
76 Steuben			
	Excise Tax Reduction	\$1,166,288	\$22,751,523
	Supplemental Tuition Support		\$1,783,827
	City and Town Police and Fire Pensions	\$27,771	\$460,881
	Build Indiana Fund Local Projects		\$2,130,945
	Local Road and Street Account Distribution		\$324,721
	Indiana Technology Fund	\$19,440	\$1,051,832
	Total	\$1,213,499	\$28,503,729
			1 2,2 2 2,2
77 Sullivan			
	Excise Tax Reduction	\$724,976	\$13,490,523
	Supplemental Tuition Support		\$1,007,727
	City and Town Police and Fire Pensions	\$18,041	\$586,705
	Build Indiana Fund Local Projects		\$4,511,937
	Local Road and Street Account Distribution		\$188,783
	Indiana Technology Fund	\$11,165	\$668,453
	Total	\$754,183	\$20,454,128
		<del></del>	<u> </u>
78 Switzerland			
	Excise Tax Reduction	\$257,169	\$5,247,120
	Supplemental Tuition Support		\$507,129
	City and Town Police and Fire Pensions		\$0
	Build Indiana Fund Local Projects		\$657,500
	Local Road and Street Account Distribution		\$71,077
	Indiana Technology Fund	\$4,934	\$574,770
	Total	\$262,103	\$7,057,596
79 Tippecanoe			
	Excise Tax Reduction	\$6,409,039	\$104,683,494
	Supplemental Tuition Support		\$4,744,209
	City and Town Police and Fire Pensions	\$732,837	\$12,424,793
	Build Indiana Fund Local Projects		\$6,730,858
	Local Road and Street Account Distribution		\$1,259,151
	Indiana Technology Fund	\$34,344	\$2,178,193
	Wabash River Heritage		\$393,732
	Total	\$7,176,220	\$132,414,429

80 Tipton			
	Excise Tax Reduction	\$690,561	\$14,859,852
	Supplemental Tuition Support		\$942,435
	City and Town Police and Fire Pensions	\$28,303	\$594,150
	Build Indiana Fund Local Projects		\$826,990
	Local Road and Street Account Distribution		\$178,910
	Indiana Technology Fund	\$12,960	\$759,747
	Total	\$731,823	\$18,162,085
81 Union			
	Excise Tax Reduction	\$215,073	\$4,438,183
	Supplemental Tuition Support		\$476,805
	City and Town Police and Fire Pensions		\$0
	Build Indiana Fund Local Projects		\$634,969
	Local Road and Street Account Distribution		\$71,595
	Indiana Technology Fund	\$6,480	\$438,031
	Total	\$221,553	\$6,059,583
			1 - 1 - 2 - 2 - 2
82 Vanderburgh			
8	Excise Tax Reduction	\$6,528,079	\$124,406,391
	Supplemental Tuition Support		\$6,736,476
	City and Town Police and Fire Pensions	\$1,636,196	\$28,211,055
	Build Indiana Fund Local Projects		\$14,149,632
	Local Road and Street Account Distribution		\$1,753,660
	Indiana Technology Fund	\$10,800	\$2,933,508
	Total	\$8,175,074	\$178,190,723
83 Vermillion			
	Excise Tax Reduction	\$545,020	\$11,161,473
	Supplemental Tuition Support		\$821,648
	City and Town Police and Fire Pensions	\$13,993	\$314,365
	Build Indiana Fund Local Projects		\$2,358,659
	Local Road and Street Account Distribution		\$172,774
	Indiana Technology Fund	\$15,354	\$822,574
	Total	\$574,367	\$15,651,493
84 Vigo			
	Excise Tax Reduction	\$3,121,278	\$63,129,066
	Supplemental Tuition Support		\$5,189,654
	City and Town Police and Fire Pensions	\$628,574	\$11,235,977
	Build Indiana Fund Local Projects		\$6,502,648
	Local Road and Street Account Distribution		\$1,037,591
	Indiana Technology Fund	\$4,320	\$2,001,928
	Wabash River Heritage		\$326,999
	Total	\$3,754,172	\$89,423,862

85 Wabash		
Excise Tax Reduction	\$1,036,784	\$21,711,603
Supplemental Tuition Support		\$2,093,298
City and Town Police and Fire Pensions	\$164,370	\$2,848,741
Build Indiana Fund Local Projects		\$1,062,538
Local Road and Street Account Distribution		\$352,648
Indiana Technology Fund	\$16,096	\$1,232,471
Wabash River Heritage		\$209,485
Total	\$1,217,250	\$29,510,784
86 Warren		
Excise Tax Reduction	\$362,294	\$6,514,233
Supplemental Tuition Support		\$393,816
City and Town Police and Fire Pensions		\$0
Build Indiana Fund Local Projects		\$1,094,839
Local Road and Street Account Distribution		\$84,747
Indiana Technology Fund	\$6,480	\$346,557
Wabash River Heritage		\$250,006
Total	\$368,774	\$8,684,198
OZ W		
87 Warrick Excise Tax Reduction	\$2,715,695	\$46,334,284
Supplemental Tuition Support	Ψ2,713,093	\$2,332,781
City and Town Police and Fire Pensions	\$31,341	\$601,036
Build Indiana Fund Local Projects	\$31,341	\$2,456,742
Local Road and Street Account Distribution		\$506,942
Indiana Technology Fund	\$8,640	\$1,497,031
Total	· · · · · · · · · · · · · · · · · · ·	
Totai	\$2,755,676	\$53,728,817
88 Washington		
Excise Tax Reduction	\$736,405	\$15,518,468
Supplemental Tuition Support		\$1,495,951
City and Town Police and Fire Pensions	\$27,826	\$442,791
Build Indiana Fund Local Projects		\$1,442,079
Local Road and Street Account Distribution		\$244,659
Indiana Technology Fund	\$15,120	\$1,133,373
Total	\$779,350	\$20,277,321
89 Wayne		
Excise Tax Reduction	\$1,739,927	\$38,248,805
Supplemental Tuition Support		\$4,069,959
City and Town Police and Fire Pensions	\$493,582	\$9,630,018
Build Indiana Fund Local Projects		\$9,665,453
Local Road and Street Account Distribution		\$749,923
Indiana Technology Fund	\$28,080	\$2,399,877
Total	\$2,261,589	\$64,764,035

90 Wells			
	Excise Tax Reduction	\$888,256	\$17,746,161
	Supplemental Tuition Support		\$1,605,390
	City and Town Police and Fire Pensions	\$36,494	\$523,277
	Build Indiana Fund Local Projects		\$2,716,190
	Local Road and Street Account Distribution		\$279,153
	Indiana Technology Fund	\$29,676	\$985,724
	Wabash River Heritage		\$97,719
	Total	\$954,427	\$23,953,614
91 White			
	Excise Tax Reduction	\$922,085	\$17,857,710
	Supplemental Tuition Support		\$1,520,307
	City and Town Police and Fire Pensions	\$39,706	\$567,936
	Build Indiana Fund Local Projects		\$1,509,660
	Local Road and Street Account Distribution		\$262,157
	Indiana Technology Fund	\$23,760	\$1,296,070
	Total	\$985,551	\$23,013,840
92 Whitley			
	Excise Tax Reduction	\$1,206,649	\$22,705,957
	Supplemental Tuition Support		\$2,298,835
	City and Town Police and Fire Pensions	\$25,398	\$518,801
	Build Indiana Fund Local Projects		\$4,062,612
	Local Road and Street Account Distribution		\$304,925
	Indiana Technology Fund	\$23,760	\$1,314,564
	Total	\$1,255,807	\$31,205,693

**State Subtotal - Distributions to Counties** 

\$5,914,985,909

\$268,541,362

#### **Riverboat Admissions and Wagering Tax Distribution Summary**

*Table 6* summarizes the total riverboat admissions tax distributions to local unit and state units in FY 2015. The tax is imposed on the patrons of the riverboats. The riverboat license holder collects and remits the tax to the Department of Revenue. The admission tax monies are deposited in the State General Fund and distributed quarterly as follows:

1. For riverboats in Dearborn, Harrison, LaPorte, Ohio, Switzerland and Vanderburgh Counties:

\$1.00 to the "home dock" city or county in which boat is docked

\$1.00 to the county in which boat is docked

\$0.10 to the county convention and visitor bureau or promotion fund

\$0.15 to the State Fair Commission

\$0.10 to the Division of Mental Health and Addiction

\$0.65 to the Indiana Horse Racing Commission

#### 2. For riverboats in Lake County:

\$1.00 to the "home dock" city or county in which boat is docked

\$1.00 to the county in which boat is docked

\$0.09 to the county convention and visitor bureau or promotion fund

(capped at 90% of FY 2002 level)

\$0.10 to the Northwest Indiana Law Enforcement Training Academy

(capped at 10% of the FY 2002 level provided to the Convention Bureau)

\$0.15 to the State Fair Commission

\$0.10 to the Division of Mental Health and Addiction

\$0.65 to the Indiana Horse Racing Commission

P.L. 192-2002(ss) capped the above distributions at the amounts received during FY 2002. Any shortfall in distributions has to be met through distributions from riverboat wagering tax revenues deposited in the General Fund. Any distributions made from the General Fund are to be made by September 15 of the succeeding fiscal year. P.L. 233-2007 specifies that beginning with the first year in which slot machine wagering is allowed at horse racing facilities, the Riverboat Admissions Tax revenue otherwise distributed to the Indiana Horse Racing Commission (IHRC) is reduced each state fiscal year by the money that is dedicated to purses, breed development, and horsemen's associations. Beginning in FY 2013, the slot machines adjusted gross revenue deposited towards the purses, breed development, and horsemen's associations has exceeded the guaranteed admissions tax distribution to the IHRC. The IHRC portion of admissions tax was deposited in the State General Fund.

P.L. 92-2003 eliminated the Patoka Lake riverboat license and provisions relating to that license and authorized a riverboat in Orange County. The admissions tax distribution cap and guarantee that apply to the other riverboats do not apply to the Orange County casino.

Distributions of admissions tax collected at the Orange County Casino after June 30, 2010, were changed by P.L. 96-2010. *Chart 3 and 4* includes the new distribution plans. Admissions tax revenues from the Orange County casino were distributed as follows in FY 2015:

29.33% to Orange County
26.67% divided equally between French Lick and West Baden Springs
6.67% to the Town of Orleans
6.67% to the Town of Paoli
30.66% to the Indiana Economic Development Corporation

*Table 6* also displays the riverboat wagering tax distributions to local and state units in FY 2015. The tax is paid by an organization that holds an owner's license for riverboat gambling operations. Beginning July 1, 2002, the tax is paid on: (1) 22.5% of adjusted gross receipts if the riverboat does not implement flexible scheduling; or (2) the riverboat is subject to graduated tax rates presented in the table below if the riverboat implements flexible scheduling. Effective July 1, 2007, P.L 233-2007 increased the wagering tax rate on AGR above \$600.0 million from 35% to 40% of the incremental AGR. Effective July 1, 2013, P.L.229-2013 lowered the wagering tax rate on AGR below \$25 million to 5% if the casino's AGR in the preceding fiscal year was lower than \$75 million.

Taxable AGR Increment Earned July 1 to June 30	Tax Rate on AGR Increment
\$25M and under with previous FY AGR less than \$75M	5%
\$25M and under with previous FY AGR greater than \$75M	15%
Over \$25M up to \$50M	20%
Over \$50M up to \$75M	25%
Over \$75M up to \$150M	30%
Over \$150M up to \$600M	35%
Over \$600M	40%

The Department of Revenue deposits the riverboat wagering tax revenue into the state Gaming Fund. The funds are first appropriated to the Indiana Gaming Commission for administrative expenses. The first \$33.0 million of the remaining tax revenue is set aside for local revenue sharing. Revenue sharing money is distributed on a per capita basis to local units in counties that do not contain a riverboat casino.

After the set aside for revenue sharing, 25% of the tax remitted by a riverboat is distributed as follows:

In counties contiguous to Lake Michigan and counties along the Ohio River in which the riverboat is docked in the largest city in the county, funds are distributed to the city designated as the home dock.

In counties along the Ohio River in which the riverboat is not docked in the largest city in the county, the funds are distributed to the county in which the boat is docked.

P.L. 192-2002(ss) amended the existing riverboat admission and wagering tax structure's and established a new system of revenue distribution that requires the amount that exceeds a city or county's FY 2002 distribution to be deposited in the State General Fund.

3. Wagering tax revenues from the Orange County casino were distributed as follows in FY 2015:

9% to Orange County
16% divided equally between French Lick and West Baden Springs
19% to the West Baden Historic Hotel Preservation and Maintenance Fund
8% to the Orange County Development Commission
5% to the town of Orleans
5% to the town of Paoli
0.5% to the Indiana Economic Development Corporation
37.5% to the General Fund

If the balance in the West Baden Historic Hotel Preservation and Maintenance Fund exceeds \$20.0 million, the remaining revenue must be distributed to the General Fund. Distributions of wagering tax collected after June 30, 2010, were changed by P.L. 96-2010.

P.L. 233-2007 authorized Indiana horse track owners to install up to 2,000 slot machines on their premises. Hoosier Park in Anderson and Indiana Downs in Shelbyville started operating gambling games facilities in June 2008. *Table 6* illustrates the distribution of revenues received by state and local units from these facilities. P.L. 233-2007 required each licensee to pay an initial licensing fee of \$250.0 million payable in two annual installments. It also required the Indiana Gaming Commission to deposit the initial licensing fees into the Property Tax Replacement Trust Fund (PTRTF). The fund also received Slot Machine Wagering Taxes. In FY 2008, \$305.0 million was deposited in the fund. The money in the fund was used for property tax rebates to Indiana residents. Effective January 1, 2009, P.L. 146-2008 changed all references to the Property Tax Replacement Trust Fund in Indiana law to the State General Fund.

P.L. 210-2013 required racetrack licensee to make an annual payment of \$250,000 to the Gaming Integrity Fund. The same public law allowed the IHRC and the racetrack licensees to negotiate the percentage of racetrack AGR that is collected to support the horse racing industry. The percentage must be between 10% and 12% of AGR and in FY 2015 the negotiated percentage was set at 12%. The percentage of AGR paid to the IHRC to support horse racing is now included in the calculation in the calculation of the licensee's wagering tax. The licensee's wagering tax is calculated as a fraction of 91.5% of total AGR.

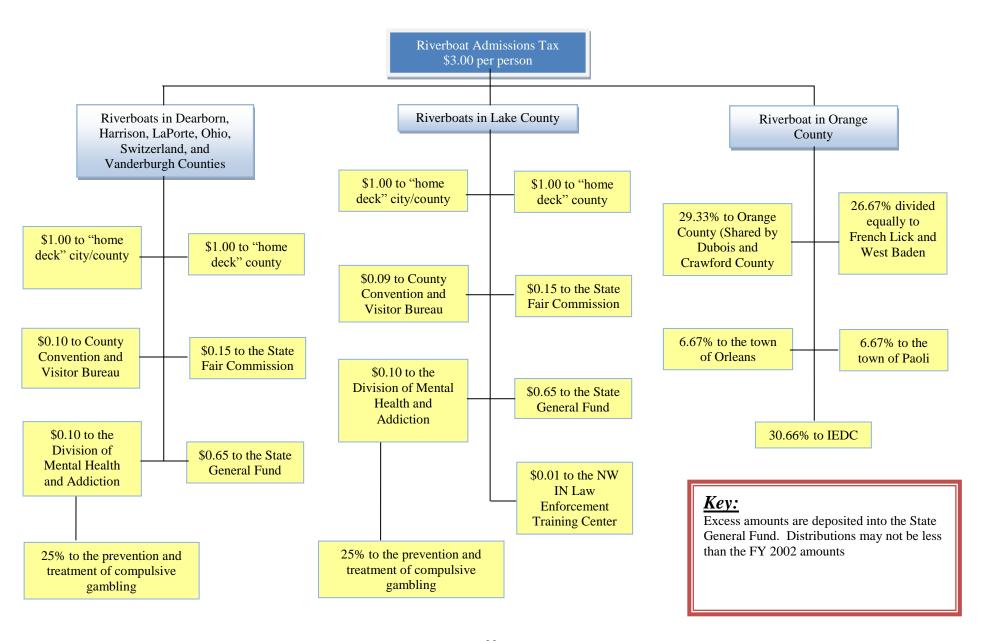
P.L. 95-2008 allowed pull tab, punchboard, tip board, winner takes all, and raffles in a tavern. It provided the Indiana Alcohol & Tobacco Commission (ATC) the authority to issue endorsements or licenses for retailing, distributing, and manufacturing Type II gambling games in Indiana. It sets an annual endorsement fee for a retailer at \$250 in the first year and an annual renewal fee based on the preceding year's adjusted gross revenue. The Act provided for a graduated fee for annual renewals of the retailer's endorsement. It specified 11 brackets based on the adjusted gross revenue received by the retailer. The fee ranges from \$50 for the lowest tier to \$26,000 for the highest tier. Any retailer with adjusted gross revenue of at least \$3 million is required to pay a renewal fee of \$26,000. The annual license fee is \$1,000 for a distributor and \$1,500 for a manufacturer. This law was effective starting in FY 2009.

Table 6
Distribution of Riverboat Admissions and Wagering Tax to State and Local Units
Fiscal Year 2015

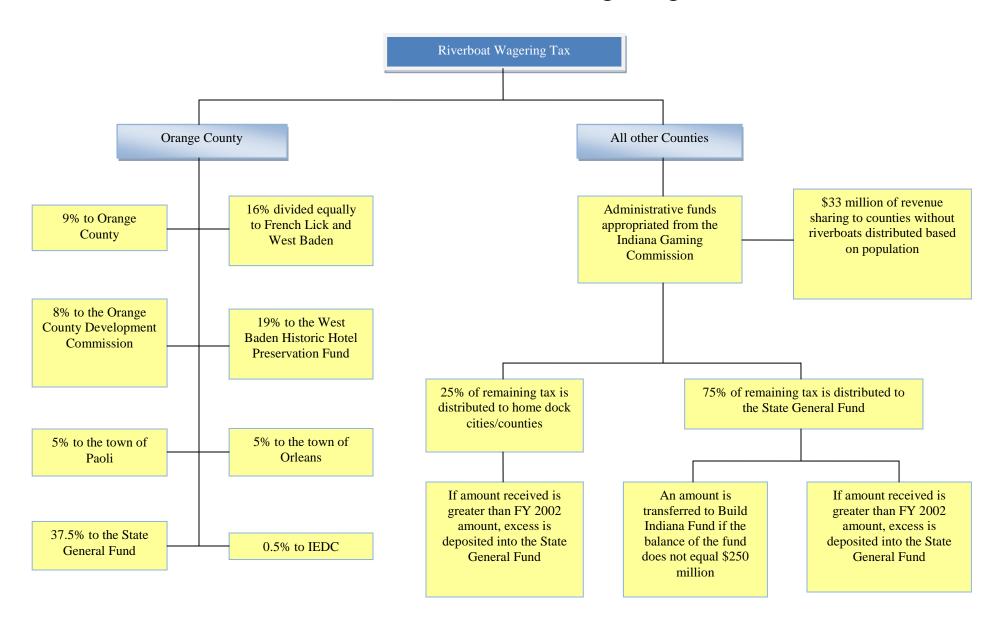
	Admission FY 2015	Wagering FY 2015
Local Units		
East Chicago	\$5,648,407	\$13,549,654
Evansville	\$2,053,750	\$4,760,340
Gary	\$5,549,105	\$6,431,341
Hammond	\$4,879,917	\$13,749,023
Lawrenceburg	\$6,471,360	\$10,856,709
Michigan City	\$3,822,073	\$8,852,064
Rising Sun	\$2,338,738	\$1,071,415
Paoli	\$168,416	\$572,243
Orleans	\$168,416	\$572,243
French Lick	\$336,706	\$915,589
West Baden Springs	\$336,706	\$915,589
Dearborn County	\$6,471,360	
Dearborn County Convention and Visitors Bureau	\$647,130	
Harrison County	\$10,467,168	\$11,767,667
Harrison County Convention and Visitors Bureau	\$523,354	
Lake County	\$16,077,429	
Lake County Convention and Visitors Bureau	\$1,446,956	
LaPorte County	\$3,822,073	
LaPorte County Convention and Visitors Bureau	\$382,204	
Ohio County	\$2,338,738	
Ohio County Convention and Visitors Bureau	\$233,872	
Switzerland County	\$4,279,547	\$5,111,269
Switzerland County Convention and Visitors Bureau	\$213,975	
Vanderburgh County	\$2,053,750	
Vanderburgh County Convention and Visitors Bureau	\$205,373	
Orange County (includes Dubois and Crawford Co Share)	\$740,577	\$1,030,037
Orange County Development Commission		\$915,589
Revenue Sharing set aside for Counties *		\$33,000,000
•	\$81,677,101	\$114,070,773
State Units		
Division of Mental Health and Addiction	\$3,813,637	
Indiana Economic Development Corporation	\$774,159	\$57,224
North West Indiana Law Enforcement Training Center	\$160,773	. ,
State General Fund	\$11,512,337	\$271,061,164
State Fair Commission	\$5,720,512	
	\$21,981,417	\$338,106,298
Grand Total	\$103,658,518	\$452,177,070
		. , ,

<sup>\*</sup> This table represents the distribution of riverboat wagering tax revenues to local units. For casinos other than the Orange County casino, the first \$33.0 million is set aside for revenue sharing among counties that do not have a casino and the remaining funds are deposited in the State General Fund. An amount is transferred from the State General Fund to the Build Indiana Fund to meet the cap of \$250.0 million for each fiscal year.

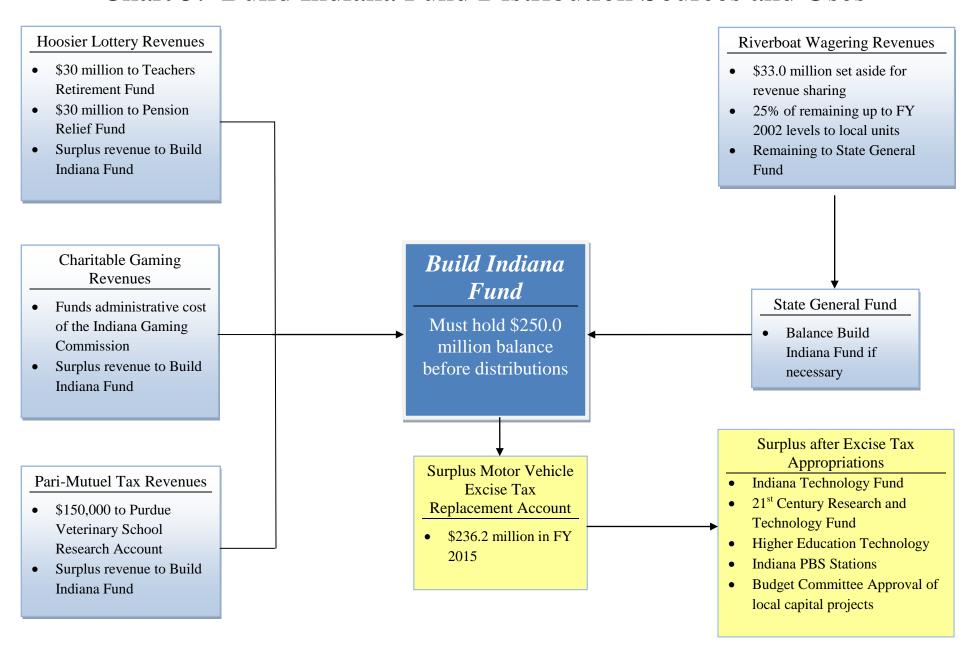
### Chart 3: Distribution of Riverboat Admission Tax for FY 2015



## Chart 4: Distribution of Riverboat Wagering Tax for FY 2015



### Chart 5: Build Indiana Fund Distribution Sources and Uses



# **Historical Tables Appendix**

	Historical Table	1: Distributable Rev	enues by Source		
Revenue Source	FY 2014 Revenue	FY 2013 Revenue	FY 2012 Revenue	FY 2011 Revenue	FY 2010 Revenue
Riverboat Admission Tax	59,771,378	69,463,487	75,142,113	79,000,000	80,893,767
Riverboat Wagering Tax	485,225,554	579,888,810	630,336,171	663,570,980	669,332,660
Racetrack/Slot Machine Wagering Tax	147,187,486	155,435,909	170,218,214	187,594,192	165,328,204
Pari-Mutuel Wagering Tax	2,226,309	1,980,000	2,900,419	2,940,581	3,146,620
Pari-Mutuel Satellite Facility Wagering Tax	310,047	385,806	460,000	514,720	543,140
Hoosier Lottery	226,324,253	224,519,352	207,589,985	230,199,434	183,860,864
Charitable Gaming Tax	4,988,429	4,740,000	5,740,000	5,740,000	5,900,000
<b>Total Revenue</b>	\$926,071,753	\$1,036,413,364	\$1,092,386,901	\$1,169,559,907	\$1,109,005,256

	Historical Table	2: Build Indiana Fu	nd Distributions		
Projects	FY 2014 Revenue	FY 2013 Revenue	FY 2012 Revenue	FY 2011 Revenue	FY 2010 Revenue
Motor Vehicle Excise Tax Replacement	236,212,440	236,212,440	236,212,440	236,212,440	236,212,440
State and Local Projects	12,034,573	13,700,000	14,201,883	14,018,099	15,311,369
Total Distribution	248,247,013	\$249,912,440	\$250,414,323	\$250,230,539	\$251,523,809

	<b>Historical Table 3:</b>	State and Local Pro	ject Distributions:		
Accounts/Funds	FY 2014 Distribution	FY 2013 Distribution	FY 2012 Distribution	FY 2011 Distribution	FY 2010 Distribution
Lottery and Gaming Surplus Account	4,941,751	4,997,920	4,997,920	\$5,025,000	
Education Technology Fund	3,086,072	3,086,072	3,086,072	\$3,809,965	\$3,809,965
School and Library Internet Connection Fund	2,533,875	2,624,500	2,624,500	\$2,650,000	\$2,800,000
Inspire Fund	1,382,250	1,382,250	1,382,250	\$1,350,000	\$1,500,000
Total Project Distribution	11,943,948	\$12,090,742	\$12,090,742	\$12,834,965	\$8,109,965

# **FY 2015 Statutory Regulation Appendix**

Riverboat Gaming  Build Indiana Fund  Riverboat Admissions Revenue  Riverboat Admissions Distributions  Riverboat Supplemental Admissions Distributions  Riverboat Wagering Revenue  Riverboat Wagering Distributions  State Gaming Fund Appropriation  IC 4-30-17  IC 4-33-12  IC 4-33-12-6  IC 4-33-13-5  IC 4-33-13-5  IC 4-33-13-5  IC 4-33-13-4
Riverboat Admissions Revenue Riverboat Admissions Distributions Riverboat Supplemental Admissions Distributions Riverboat Wagering Revenue Riverboat Wagering Distributions  IC 4-33-12-6 IC 4-33-13-5(g) IC 4-33-13-1.5 Riverboat Wagering Distributions IC 4-33-13-5
Riverboat Admissions Distributions  Riverboat Supplemental Admissions Distributions  Riverboat Wagering Revenue  Riverboat Wagering Distributions  IC 4-33-13-5  IC 4-33-13-1.5  IC 4-33-13-5
Riverboat Supplemental Admissions Distributions  Riverboat Wagering Revenue  Riverboat Wagering Distributions  IC 4-33-13-5(g)  IC 4-33-13-1.5  IC 4-33-13-5
Riverboat Wagering Revenue IC 4-33-13-1.5 Riverboat Wagering Distributions IC 4-33-13-5
Riverboat Wagering Distributions IC 4-33-13-5
0 0
State Gaming Fund Appropriation IC 4-33-13-4
Racetrack Slot Machine Gaming
County Slot Machine Wagering Revenue IC 4-35-8.5-1
County Slot Machine Wagering Distributions IC 4-35-8.5-3
Gaming Integrity Fund IC 4-35-7-15(b)
Racetrack Gambling Distributions IC 4-35-7-12
Slot Machine in Counties Wagering Revenue and Distribution IC 4-35-8
Supplemental Slots Tax IC 4-35-8.9
Pari-Mutuel Gaming (Racinos)
Indiana Horse Racing Commission Operating Fund IC 4-31-10-3
Satellite Wagering Revenue IC 4-31-9-9
Satellite Wagering Distributions IC 4-31-9-9(a)
Wagering Revenue IC 4-31-9-3(a)
Wagering Distributions IC 4-31-9-3(b)
Lottery Gaming
Build Indiana Fund Distribution IC 4-30-16-3(a)(3)
Pension Distributions
Teachers Retirement Fund PL 240-1993
Pension Relief Fund PL 273-1999
Charitable Gaming
Build Indiana Fund IC 4-32.2-7-7
Charity Gaming Enforcement Fund Appropriation IC 4-35.2-7-6 (PL 91-2006)