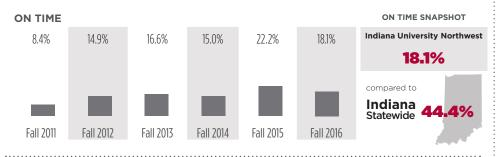
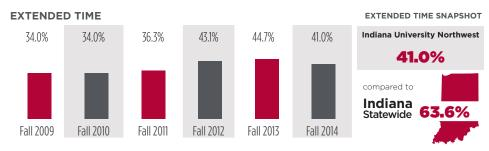
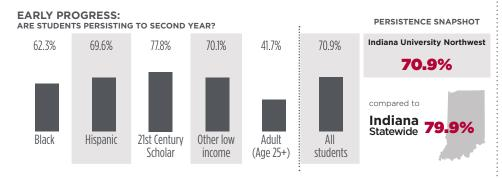
Indiana University Northwest

THE BIG PICTURE: Is College Completion Improving in Indiana?







THE COMPLETION GAP: HOW DO COMPLETION RATES DIFFER BY STUDENT POPULATIONS?

*substantial fluctuations in rates may be attributable to small population sizes	Complete On Time (Same Campus and Degree Level)			Complete Within Six Years (Any Campus or Degree Level)		
	%	1 Yr ∆	5 Yr ∆	%	1 Yr ∆	5 Yr ∆
Black	9.9%	3.6%	9.2%	17.1%	-7.4%	0.8%
Hispanic/Latino	16.3%	-6.3%	9.4%	41.4%	-1.9%	7.0%
21st Century Scholar	26.7%	-5.5%	22.4%	37.0%	-11.3%	6.0%
Other Low-Income (Non-Scholar Pell Grantees)	12.0%	-2.4%	7.5%	33.3%	0.4%	6.5%
Adult (Age 25+)	0.0%	-16.7%	-4.8%	30.0%	7.3%	14.1%
All Students	18.1%	-4.1%	9.8%	41.0%	-3.7%	6.9%

DATA NOTES

For additional information please visit www.in.gov/che

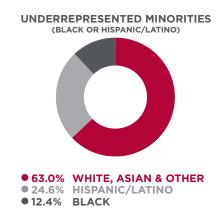
Data Sources: Indiana Commission for Higher Education, National Student Clearinghouse

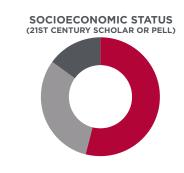
Note: Unless otherwise noted, data are limited to first-time degree-seeking students who initially enrolled full-time in Indiana public institutions. On-time completion rates represent the fall 2016 cohort for four-year institutions and the fall 2018 cohort for two-year institutions. Six-year completion rates represent fall 2014 cohort students for all institutions. Persistence rates include students who continued enrollment into the fall semester of their second year at their original institution or at any Indiana public college. "*** " indicates that data were suppressed or otherwise unavailable.

*Cohort profile data include first-time, full-time students enrolling in the last three years subject to on-time completion. For four-year institutions, this represents fall 2014 - fall 2018 starters. For two-year institutions, this represents fall 2016 - fall 2018 starters. Data represent characteristics (age, etc.) reported for the student in the initial term of enrollment. 2014 cohort rates for Purdue West Lafayette may be slightly skewed due to inconsistencies. This may affect 2014 cohort on-time rates for Purdue West Lafayette and for multi-campus averages.

COHORT PROFILE*

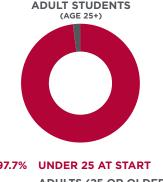
(% OF FIRST-TIME, FULL-TIME STUDENTS)





• 54.1% HIGHER INCOME ● 30.9% OTHER LOW INCOME (PELL) **15.0%** 21ST CENTURY SCHOLAR

......



ADULTS (25 OR OLDER AT 2.3% START)