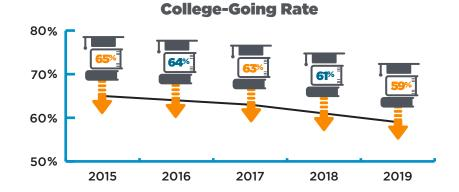
# **Data-At-A-Glance**

#### HIGH SCHOOL PREPARATION



# **COLLEGE-GOING DECLINE**

College-going rates have decreased over time.



#### **High School Graduation Waivers**



of students in 2019 who graduated without a high school waiver enrolled in college



of students in 2019 who graduated with a high school waiver enrolled in college

### INDIANA COLLEGE CORE



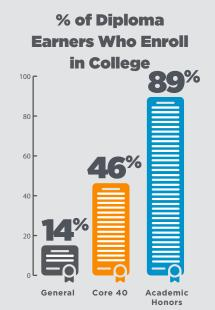
students earned the Indiana College Core

in 2019, up from 1,200 in 2018. The Indiana College Core is a 30hour block of credits

that transfers among all of Indiana's public institutions.

## HIGH SCHOOL DIPLOMA TYPE

Indiana high school graduates who earn the Academic Honors Diploma are more likely to go to college.



## EARLY COLLEGE CREDIT

Most Hoosiers earn college credit while in high school.

### Nearly 2/3 of high school graduates earned AP or dual credit in 2019

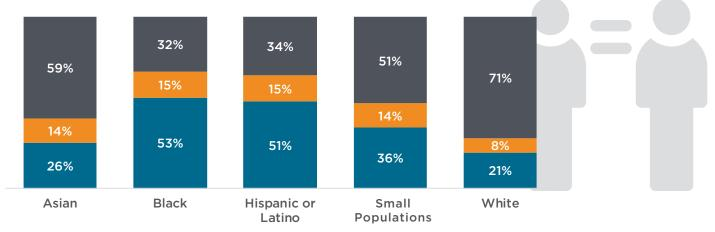


#### COLLEGE ACCESS

### **COLLEGE EQUITY AND ACCESS**

High school graduates of color are more likely to be from low-income homes. Low-income, non-21st Century Scholars less likely to go to college than their higher-income peers or 21st Century Scholars.


High School Graduates by Race/Ethnicity and Socioeconomic Status (2019)



Low Income, Non-Scholar 21st Century Scholars Middle & Higher Income

#### **GEOGRAPHY GAP**

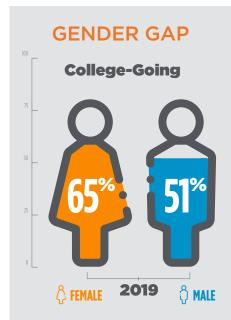
The gap between rural and non-rural students closed slightly in 2019, but has remained steady over the past 10+ years.





The college-going rate of 21st Century Scholars increased two percentage points from 2018. Scholars are the only group on track to close the achievement gap by 2025.

21st Century Scholars	88%
Non-Scholar, low-income students	35%
Higher-income students	64%



Male students went to college at lower rates than female students in 2019. The gap widened by 2 percentage points in one year.