Indiana University Kokomo

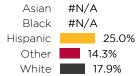
5 Year Change

+10.0

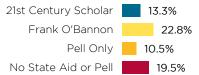
On-Time Completion (graduate same campus, same degree level)

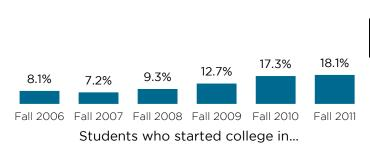
Students who started college in 2011...

By Race/Ethnicity



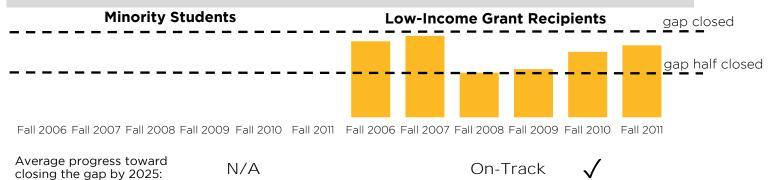
By Financial Aid Status





Closing the Achievement Gap

The achievement gap scale measures low-income and minority students' success rates in relation to their peers. The gap is considered 'closed' when the on-time degree completion rates of each group of interest are equal.



Extended-Time Completion (graduate any campus, any degree within 6 years)

Students who started college in 2009

Completion Rate Within 6 Years

Same Campus and Degree Level 28.7% + Different Campus or Degree Level 12.7% = Total (Any Campus or Degree Level) 41.4% Same Campus/Degree Level Different Campus/Degree Level Still Enrolled Dropped Out 13%

For additional information, including 8-year (Four-Year Campuses) and 3-Year (Two-Year Campuses) completion rates, detailed data notes, and our new online dashboard, please visit www.in.gov/che/3032.htm

Sources: Indiana Commission for Higher Education, National Student Clearinghouse **Note:** All completion data limited to first-time degree-seeking students who initially enrolled full-time in Indiana public institutions. Groups with fewer than 10 students are displayed as #N/A. Campuses with fewer than 30 students in a group are excluded from the achievement gap metrics. 'Minority' encompasses students self-identified as Black or Hispanic, 'Low-Income Grant Recipients' represents students who received a 21st Century Scholarship, Frank O'Bannon or Pell Grant.





Completion Status After 6 Years



