Vincennes University

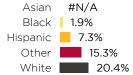
5 Year Change

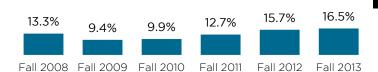
+3.2

On-Time Completion (graduate same campus, same degree level)

Students who started college in 2013...

By Race/Ethnicity





Students who started college in...

By Financial Aid Status

21st Century Scholar 10.7% Frank O'Bannon 10.7% Pell Only 10.4%

No State Aid or Pell

25.4%

Closing the Achievement Gap

The achievement gap scale measures low-income and minority students' success rates in relation to their peers. The gap is considered 'closed' when the on-time degree completion rates of each group of interest are equal.

Minority Students

Low-Income Grant Recipients

gap closed



Average progress toward closing the gap by 2025:

Not On-Track X

Not On-Track

Extended-Time Completion (graduate any campus, any degree within 6 years)

Students who started college in 2009

Completion Rate Within 6 Years

Same Campus and Degree Level 25.6%

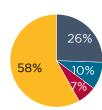
+ Different Campus or Degree Level 9.6%

35.2% Total (Any Campus or Degree Level)



Completion Status After 6 Years

Same Campus/Degree Level Different Campus/Degree Level Still Enrolled **Dropped Out**



For additional information, including 8-year (Four-Year Campuses) and 3-Year (Two-Year Campuses) completion rates, detailed data notes, and our new online dashboard, please visit www.in.gov/che/3032.htm

Sources: Indiana Commission for Higher Education, National Student Clearinghouse Note: All completion data limited to first-time degree-seeking students who initially enrolled full-time in Indiana public institutions. Groups with fewer than 10 students are displayed as #N/A. Campuses with fewer than 30 students in a group are excluded from the achievement gap metrics. 'Minority' encompasses students self-identified as Black or Hispanic, 'Low-Income Grant Recipients' represents students who received a 21st Century Scholarship, Frank O'Bannon or Pell Grant.







