

# Adult Education and Workforce Development Statewide Webinar

May 16, 2018

Marilyn Pitzulo | Adult Education Staff

Department of Workforce Development | Indiana ADULT EDUCATION
10 N. Senate Avenue, IGCS SE 203 | Indianapolis, IN 46204

AdultEd@dwd.in.gov



Basic Skills. High School Equivalency. Short-term Training. Certifications and More.

"I was devastated. My diploma was from a diploma mill."

# Michaela

Houseman

Redkey, Indiana

"I was very proud because I was doing so well on my journey to becoming a certified medical assistant (until) the campus director called and told me they had to drop me because my diploma was . . . fake."







Basic Skills. High School Equivalency. Short-term Training. Certifications and More.

#### "I jumped on the opportunity."

"I was devastated. But I picked myself up and made an appointment at WorkOne where I was told about a program that would pay for me to get my HSE diploma.

"I went to classes every day. I made myself physically sick from being so nervous. But I somehow managed to pass everything my first attempt. I wouldn't have been able to pay for the tests on my own.

"Because of the program, now I can go back and get my medical assistant certification."

"I can provide a better life for me and my kids."

#### Michaela Houseman

Redkey, Indiana



"The **WorklNiana CDL program** has helped me start a new career. I had been considering getting my CDL for quite some time but the cost of CDL school was not in my budget.

"Money was made available for me to attend the CDL training program through Ivy Tech.

"I had already been working as a non-CDL driver for a local company. I am now their first trainee as a Class A CDL driver.

"I am three weeks into a 12-week training program after which I will be assigned my own truck. I am very thankful for the WorklNdiana program and encourage others to take advantage of it as well."

program arref which I will be assigned my own truck. I am very thankful for the WorklNdiana program and encourage others to take advantage of it as well."

# Herb Packard





BASIC SKILLS. HIGH SCHOOL EQUIVALENCY. SHORT-TERM TRAINING. CERTIFICATIONS AND MORE.



by Karen Heffelmire

Wendy Bailey is NOT a typical adult education student.

When she reached out to Hinds Career Center adult education program she had just left a rewarding career as a dental hygienist <u>and</u> already started a new one as a teacher. Wendy was hired as a dental careers teacher at District 26 Career Center in 2017. Her dental background prepared her well for a new career but she didn't have a teaching license, and she had limited time to obtain it.



Wendy Bailey

Anderson, Indiana





BASIC SKILLS. HIGH SCHOOL EQUIVALENCY. SHORT-TERM TRAINING. CERTIFICATIONS AND MORE.

Wendy worked with the Indiana Department of Education and Ball State University to identify the requirements she needed to meet and outline the steps needed to secure a Workplace Specialist License that would allow her to retain her teaching position.

Wendy learned one of the requirements was to pass TABE Level A in all subjects or the Praxis at specified levels, BUT these are timed tests, which really increased her text anxiety and the stress she felt.

Passing was mandatory in order for her to keep teaching.

"The entire timed testing concept is creating much stress for me and I feel I need a practice run."

Once the plan was laid out and Wendy could see her goal in sight there was an enthusiastic reply, "I am in! This will help me succeed. Thank you for ALL of your efforts!"

## Wendy Bailey

Anderson, Indiana



BASIC SKILLS. HIGH SCHOOL EQUIVALENCY. SHORT-TERM TRAINING. CERTIFICATIONS AND MORE.

And she signed her note –

"Respectfully, Wendy Bailey – a teacher who wants to make a difference in the lives of her students!"

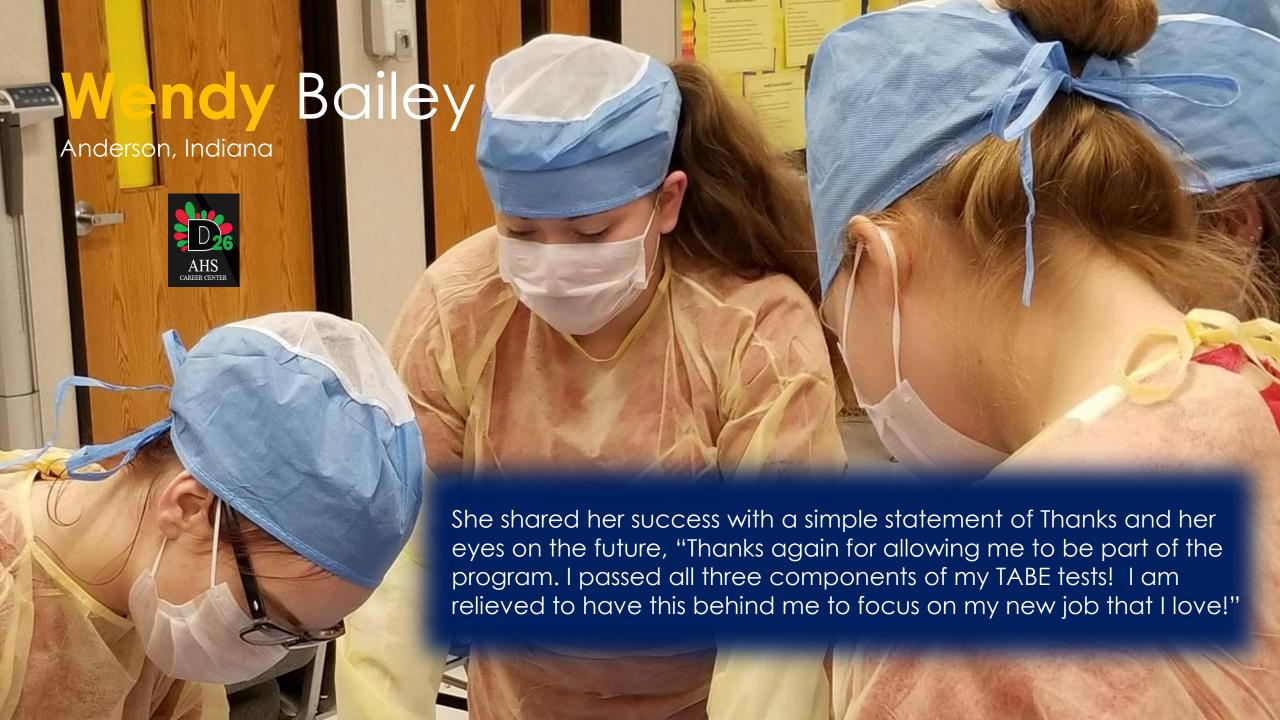
Her adult education teacher said, "I never had any doubt that with her determination and drive she would be successful. I was even more excited to know that this was a person who was going to lead students in her classroom by example to reach their goals."

Earlier in the year Wendy learned she had passed the tests she spent so much time stressing over.



Wendy Bailey shares information about the Dental Careers Program to visiting 4<sup>th</sup> graders.

Wendy Bailey
Anderson, Indiana







Basic Skills. High School Equivalency. Short-term Training. Certifications and More.

The Richmond Adult Education Center and Ivy Tech Community College joined together to offer an accelerated Certified Clinical Medical Assistant (CCMA) WorkINdiana program. Classes meet at Ivy Tech and conclude with a clinical at Reid Hospital in Richmond, Indiana. Many of the students currently work in the healthcare field and are excited to begin the next step. WorkINdiana student, Indra Correa-Rodriquez, has worked full-time as a certified nursing assistant.





She said, "My family is a great support and will watch the children while I attend classes in evening." Several students recently earned their high school diploma having completed health occupations training or CNA certifications at their career and technical education site or through adult education.

"The evening classes and accelerated format have opened a door for so many people previously unable to complete this training on a traditional semester system. We are grateful to Ivy Tech for providing this opportunity."

Richmond adult education program coordinator, Jon Thurlow



Basic Skills. High School Equivalency. Short-term Training. Certifications and More.

#### CONTINUOUS PROGRAM IMPROVEMENT



NATIONAL REPORTING SYSTEM for Adult Education

Technical Assistance Guide

for Performance Accountability under the Workforce Innovation and Opportunity Act

DECEMBER 2017
Division of Abult Education and Literacy Office of Carear, Technical and Adult Education U.S. Department of Education U.S. Department of Education Contract No. ED-VAE-18-O-5027

NRS History & Overview

Primary Indicators of Performance, Heasures, & Data Collection Process

Quality Control & Reporting

List of Exhibits

This document presents (1) WIOA performance indicators and other NRS measures; (2) methodologies for collecting the measures; (3) training and technical assistance to States in collecting and reporting the measures; and (4) reporting tables, including the WIOA joint information collection request (ICR) instructions and forms." NRS Technical Assistance Guide, p. 2

"The enactment of WIOA in 2014 created new requirements for accountability and performance." NRS Technical Assistance Guide, p. 3 https://nrsweb.org/



BASIC SKILLS. HIGH SCHOOL EQUIVALENCY. SHORT-TERM TRAINING. CERTIFICATIONS AND MORE.

#### NRS TABLES FOR PROGRAM YEAR 2018-19

REPORTING ON OCTOBER 1, 2019

https://nrsweb.org/

https://nrsweb.org/

#### Table 2A Reportable Individuals by Age, Ethnicity, and Sex

Enter the number of reportable individuals\* who have completed fewer than 12 contact hours by age\*\*, ethnicity\*\*\*, and sex.

Instructions for Completing Table 2A \*Report, on this table, only individuals who have completed fewer than 12 contact hours in a period of participation. A reportable individual is an individual who has taken action that demonstrates an intent to use program services and who meets specific reporting criteria of an AEFLA program.




BASIC SKILLS. HIGH SCHOOL EQUIVALENCY. SHORT-TERM TRAINING. CERTIFICATIONS AND MORE.

Participant	Reportable Individual
A reportable individual who has received services other than the services described in § 677.150(a)(3), after satisfying all applicable programmatic requirements for the provision of services, such as eligibility determination.	<ul> <li>An individual who has taken action that demonstrates an intent to use program services and who meets specific reporting criteria of the program, including: <ol> <li>Individuals who provide identifying information;</li> <li>Individuals who only use the self-service system; or</li> <li>Individuals who only receive information-only services or activities.</li> </ol> </li> </ul>
For Title II, when an individual in an AEFLA program has completed at least 12 contact hours they are considered a participant.	An adult in an AEFLA program who has completed <u>less than</u> 12 contact hours.
Participants count towards accountability measures.	Reportable Individuals <b><u>DO NOT</u></b> count towards accountability measures.




BASIC SKILLS. HIGH SCHOOL EQUIVALENCY. SHORT-TERM TRAINING. CERTIFICATIONS AND MORE.



Assessment Policy – July 1, 2018\*
Distance Education Policy – July 1, 2018\*
Data Policy – July 1, 2018\*
HSE Honors Diploma – July 1, 2018





\* Posted – AmplifyAE.org



# TABE 11 & 12



Purchasing New TABE 11 & 12 **REQUIREMENTS** February 16, 2018 – Email

In order for adult education providers to be prepared at the beginning of the new program year (July 1, 2018), grantees will be allowed to purchase TABE 11 & 12 for next year with this year's funding. This exception is **only** for the purchase of TABE 11 & 12 due to the changeover to the new test version. It is strongly urged that all grantees to purchase only enough of the new TABE materials for the first quarter of PY18 (July – September).

Any items purchased/ordered with this year's funds must be received (in-hand) by June 30, 2018.



Basic Skills. High School Equivalency. Short-term Training. Certifications and More.

# How Are We Doing?

- #1 Basic Skills
- #2 High School Equivalency



#### NRS State Table 4 5-14-18

																	Date	Printed:	5/14/201	8 10:58
				<u> </u>	<u> </u>					<u> </u>	<u>_</u>		<u> </u>		<del></del>					
			T	able 4	<u>- Edu</u>	cation	<u>al Ga</u>	ins and Atte	ndanc	e by	Educa	<u>itiona</u>	I Func	<u>tioni</u>	ng Lev	vel				
	<u> </u>														<del> </del>	004706	10			
Schoo All Programs													Term: 201720		)18					
Audit 1	ype:	Calc a	nd Manual																	
nter the nun	her o	f partic	inants for ea	ch cate	gory li	sted to	tal atte	endance hours	and c	alculat	ted per	centag	le of pa	rticina	ints cor	noletin	g each	level		
Entering Educational				Total		Number		Number Attained	Number Separated		Number Remaining		Achieve		Total Periods of		Total Periods With Measurable		of Periods	
Functioning Level (A)						<del></del>														
			Enrolled	Hou	rs (C)	Gair	1 (D)	HSE/Diploma					Gair	(H)						-
			(B)					(E)	(1	<del>-</del> )	(0	<u>)                                    </u>				l) 	Gair	1 (J)	Measu Gair	
																			Gaii	i (IX)
ABE Level 1			257	22:	340	13	8	6	4	6	6	7	56.0	3%	27	72	14	19	54.7	'8%
BE Level 2			2488	225	5180	12:	26	68	57	78	61	6	52.0	1%	27	32	13	61	49.8	32%
ABE Level 3			5594	455	5288	26	46	534	12	34	118	80	56.8	5%	58	45	32	66	55.8	88%
ABE Level 4			5900	423	3149	22	21	1357	12	43	10	79	60.6	4%	60	35	36	29	60.1	3%
BE Level 5			2518	148	3874	88	31	848	44	19	34	0	68.6	7%	25	58	17	50	68.4	1%
ABE Level 6			1820	92	344	25	0	797	39	99	37	'4	57.5	3%	18	34	10	52	57.3	6%
BE Total			18577	136	7175	73	62	3610	39	49	36	56	59.0	6%	192	276	112	207	58.1	4%
LL Level 1			2023	150	300	93	3	2	52	25	56	3	46.2	2%	20	57	94	16	45.9	9%
LL Level 2			909	76	367	52	20	0	21	19	17	0	57.2	1%	93	32	52	28	56.6	55%
ELL Level 3			991	81:	382	54	9	1	22	28	21	3	55.	5%	99	98	55	52	55.3	1%
LL Level 4			711	57	453	36	8	1	18	30	16	2	51.9	9%	73	37	37	<b>′</b> 5	50.8	88%
LL Level 5			493	31	568	16	31	2	16	52	16	8	33.0	6%	50	)3	16	64	32.	6%
ELL Level 6			81	31	17	1	6	0	4	3	2:	2	19.7	5%	8	2	1	6	19.5	1%
ELL Total			5208	400	)187	25	47	6	13	57	129	98	49.0	2%	53	09	25	81	48.6	2%
Grand Total			23785	176	7362	99	09	3616	53	06	49	54	56.8	6%	245	 585	137	788	56.0	8%



Basic Skills. High School Equivalency. Short-term Training. Certifications and More.

#### MEASURABLE SKILL GAIN

Basic Skills Remediation
NRS Table 4

2017-2018

ABE

59.06%

ELL 49.02%

**TOTAL** 56.86%\*

2016-2017

59.66%

50.81%

57.60%







Basic Skills. High School Equivalency. Short-term Training. Certifications and More.

#### #1 MEASURABLE SKILL GAIN

Basic Skills Remediation NRS Table 4

ABE 59.06% ELL 49.02%

▶ What do your program's percentages tell you about your instructional impact as a program? Do your program's percentages vary widely for ABE, ELL?

# Are there areas for improvement?



BASIC SKILLS. HIGH SCHOOL EQUIVALENCY. SHORT-TERM TRAINING. CERTIFICATIONS AND MORE.

#### How does Indiana Compare – Nationally?

Indiana ranks 8<sup>th</sup> out of 57 states and territories measured by U.S.

Department of Education for overall MSG.

- ▶ Indiana is 4<sup>th</sup> out of 57 for ABE
- ► Indiana is 22<sup>nd</sup> for ELL





BASIC SKILLS. HIGH SCHOOL EQUIVALENCY. SHORT-TERM TRAINING. CERTIFICATIONS AND MORE.

#### How does Indiana Compare – Regionally?

NRS Table 4, Column H | Overall 2016-2017

Ohio 62.70%

Indiana 57.60%

Kentucky 56.48%

Michigan 46.21%

Illinois 42.77%





BASIC SKILLS. HIGH SCHOOL EQUIVALENCY. SHORT-TERM TRAINING. CERTIFICATIONS AND MORE.

#### How does Indiana Compare - Regionally?

NRS Table 4, Column H ABE | ELL 2016-2017

Indiana
Ohio
Kentucky
Illinois*
Michigan

ABE	<u>CLL</u>
59.66%	50.81%
64.01%	59.32%
57.45%	51.67%
38.92%	45.33%
10 1007	E2 200



\*Illinois Enrolled 38,473 ELL



BASIC SKILLS. HIGH SCHOOL EQUIVALENCY. SHORT-TERM TRAINING. CERTIFICATIONS AND MORE.

#### Where Can Indiana Improve?

- ELL Measurable Skill Gain

2016-2017 ELL

**Current ELL\*** 

Indiana 50.81% 49.02%

Current ABE 59.06%%\*





\*Data as of 5.14.18



BASIC SKILLS. HIGH SCHOOL EQUIVALENCY. SHORT-TERM TRAINING. CERTIFICATIONS AND MORE.

#### How does Indiana Compare – Midwest?

NRS Table 4, Column H 2016-2017

Missouri 64.68%

Ohio 62.70%

Kansas 59.93%

Indiana 57.60%

#4 Overall

#3 ABE

#6 ELL

Midwest – Illinois, Indiana, Iowa, Kansas, Michigan, Minnesota, Missouri, Nebraska, North Dakota, Ohio, South Dakota, Wisconsin



BASIC SKILLS. HIGH SCHOOL EQUIVALENCY. SHORT-TERM TRAINING. CERTIFICATIONS AND MORE.

## Where Can Indiana Improve?

Distance Education Measurable Skill Gains

- Significantly Higher
- Use More Blended Classes
- Especially ELL

#2 Distance Ed





BASIC SKILLS. HIGH SCHOOL EQUIVALENCY. SHORT-TERM TRAINING. CERTIFICATIONS AND MORE.

## Where Can Indiana Improve?

#### Basic Skills Remediation

- Target Instruction
- Track Students

- Post-Test (Assessment Policy)
- Follow-up

#3 Post-Test







BASIC SKILLS. HIGH SCHOOL EQUIVALENCY. SHORT-TERM TRAINING. CERTIFICATIONS AND MORE.

# How Are We Doing?

#2 High School Equivalency

Pass Rate

76.97%\*

75.55%

2017-2018

2016-2017

Performance
Metrics

NSSLICS

\*Data of 5.14.18



BASIC SKILLS. HIGH SCHOOL EQUIVALENCY. SHORT-TERM TRAINING. CERTIFICATIONS AND MORE.

#### State High School Credential Comparison

Reported to National Reporting System (NRS) by State 2016-2017

Year	U.S.	Indiana	Kentucky	Ohio	Michigan	Illinois
2016-2017	90,059	4,870*	2,656	2,440	2,092	2,322

- Indiana TASC (HSE) Test™
- Kentucky, Michigan GED® Test
- Ohio, Illinois TASC Test™, GED®, HiSET®

Number of High School Credentials Issued
Source: National Reporting System for Adult Education
<a href="https://wdcrobcolp01.ed.gov/CFAPPS/OVAE/NRS/login.cfm">https://wdcrobcolp01.ed.gov/CFAPPS/OVAE/NRS/login.cfm</a>

\*Only includes students enrolled in an Indiana adult education program. Total Indiana HSEs issued 5,388.



Basic Skills. High School Equivalency. Short-term Training. Certifications and More.

2016-17 17,151 High School Credentials (Midwest) 90,059 High School Credentials (U.S.)

► Indiana\* 28.39% of total – Midwest 5.40% of total – U.S.



Midwest – Illinois, Indiana, Iowa, Kansas, Michigan, Minnesota, Missouri, Nebraska, North Dakota, Ohio, South Dakota, Wisconsin

Number of High School Credentials Issued
Source: National Reporting System for Adult Education
<a href="https://wdcrobcolp01.ed.gov/CFAPPS/OVAE/NRS/login.cfm">https://wdcrobcolp01.ed.gov/CFAPPS/OVAE/NRS/login.cfm</a>

\*Only includes students enrolled in an Indiana adult education program. Total Indiana HSEs issued 5,388.

#### No. of HS Credentials 2016-17 Top 5 States

California	14,402
Florida	7,986
Indiana	4,870
North Carolina	4,641
Tennessee	4,471

Indiana #3

Indiana #3



BASIC SKILLS. HIGH SCHOOL EQUIVALENCY. SHORT-TERM TRAINING. CERTIFICATIONS AND MORE.

TASC Summary All Indiana Examinees

2017-2018\* 4,352 2016-2017 5,388

- 1,036

Inters Summary All Enrolled Indiana Examinees

2017-2018\* 3,616 2016-2017 4,870



- 1,254





BASIC SKILLS. HIGH SCHOOL EQUIVALENCY. SHORT-TERM TRAINING. CERTIFICATIONS AND MORE.

#### Where Can Indiana Improve?

- High School Equivalencies (HSE)
- ► Target ABE Instruction
- ► Get Students Ready Faster Track
  - ABE Levels 4-6 (9.65% remaining in level\*)
  - ABE Levels 4-6 (11.25% separated before gain\*)

Total ABE Remaining/Separated = 20.90%

2,091
No. Separated Before
GAIN

Can Performance Improve on NRS Table 4, Column F, Levels 4-6?



BASIC SKILLS. HIGH SCHOOL EQUIVALENCY. SHORT-TERM TRAINING. CERTIFICATIONS AND MORE.

# Where are we LOSING STUDENTS?

And Why?

- At the front desk?
- At registration/orientation?
- Before the <u>first</u> class?
- After the first class?
- After 12 hours?

#### SEPARATIONS Without GAIN

(12 or More Hrs.)

#### 36% Overall

- 35% ABE
- <u>42</u>% ELL
  - 2016-2017 -

- 2016-2017 -

- <u>42</u>% ELL
- 22/0 VDI

#### Reportable Individual

Registered < 12 hours

#### **Participant**

Enrolled 12 hours







# InTERS

# Errors

Clean up Data for Reports



Reason: Invalid Age	146
Reason: No ParSig	74
Reason: Race Missing	10
Reason: No App Date	119
Reason: No Entry Level	2096
Reason: Missing PreTest	2049
Reason: No Focus Subject	1187
Reason: No Enroll Type	120
Reason: Not Enrolled	6144
Reason: No Prog Type	2085
Reason: Dup Enroll	40

\*Data as of 5.14.2018





BASIC SKILLS. HIGH SCHOOL EQUIVALENCY. SHORT-TERM TRAINING. CERTIFICATIONS AND MORE.

YOUR To Do LIST . . .

Start Today Don't Delay



Clean Up InTERS Errors



TABE 9&10 POST-TEST 60% TARGET



**Get Students Ready** for the HSE



Basic Skills. High School Equivalency. Short-term Training. Certifications and More.

- ➤ 2018-2019 Adult Education Continuation Grant and Competitive Application (Request for Application)
- ➤ 2018-2019 Integrated English Literacy & Civic Education Grant Continuation Competitive Application (Request for Application)

#### DWD Adult Education Grants Manager

Scott Mills smills1@dwd.in.gov



Basic Skills. High School Equivalency. Short-term Training. Certifications and More.

## FISCAL PLANNING

#### **CLOSE OUT PACKETS**

When you submit your close out packets to the DWD Finance Office, copy our office on the email at: <a href="mailto:adulted@dwd.in.gov">adulted@dwd.in.gov</a>.

## Indiana ADULT EDUCATION

Basic Skills. High School Equivalency. Short-term Training. Certifications and More.

## FISCAL PLANNING

#### BUDGET MODIFICATIONS

Submit all budget modification requests or revised itemized budgets to <a href="mailto:adulted@dwd.in.gov">adulted@dwd.in.gov</a> by <a href="mailto:JUne 6">JUne 6</a>, <a href="mailto:2018">2018</a>

## Indiana ADULT EDUCATION

Basic Skills. High School Equivalency. Short-term Training. Certifications and More.

## FISCAL PLANNING

MOE: Maintenance of Effort

What financial value to give to volunteer time?

U. S. Department of Labor/Bureau of Labor Statistics: For volunteer service involving **specialized** skills, it is appropriate to value the services at the vendor's customary charge.

## Indiana ADULT EDUCATION

Basic Skills. High School Equivalency. Short-term Training. Certifications and More.

## FISCAL PLANNING

MOE: Maintenance of Effort What financial value to give to volunteer time?

For non-specialized or **general** volunteer tasks, you may use the rate as detailed at <a href="https://independentsector.org">https://independentsector.org</a>

The 2017 rate for volunteers in Indiana was \$23.73 per hour.



## INDIANA ADULT EDUCATION

BASIC SKILLS. HIGH SCHOOL EQUIVALENCY. SHORT-TERM TRAINING. CERTIFICATIONS AND MORE.

## Integrated Education & Training (IETs)



180

APPROVED PROGRAMS

15 IELCE APPROVED PROGRAMS

1,199 – IET Statewide

96 – IELCE Statewide

1,295 - TOTAL ENROLLED

ULT EDUCATION



## **Building Construction**

#### Construction Trades Helper

#### NCCER Core Curriculum plus OSHA10

 https://www.nccer.org/workforcedevelopment-programs/disciplines/craftdetails/core-curriculum



 https://www.hbi.org/Portals/2/Files/Fact\_Sheets/ HBI\_PACT%204.pdf

Pre-Apprenticeship (partnership with one Registered Apprenticeship)

https://www.doleta.gov/OA/preapprentice.cfm



Entry \$21,410



Experienced \$68,900

#### **Projected Employment**

15.23% increase (2014-2024)



INDemand Statewide
Ranking



Construction Laborers













## WorkINdiana

Program Update and Overview



- PY2017-2018 Year To Date Data
- WorklNdiana Grant
- Social Media
- WorklNdiana Misc. Information





## PY17-18 Data

Region	Grantee Name	Total Enrollment	Still Enrolled	Dropped	Completions	Completion %	Certification	Certification %
1	Center of Workforce Innovations	31	5	5	21	81%	16	76%
1	Neighbors' Educational Opportunities	26	15	2	9	81%	0	0%
2	Elkhart Comm Schools - Adult Education	13	13	0	0	0%	0	0%
2	Northern Indiana Workforce Board	76	36	0	40	100%	39	98%
3	Fort Wayne Community Schools Continuing Education	3	3	0	0	0%	0	0%
3	Northern Indiana Workforce Board	50	17	9	24	73%	16	67%
4	Lafayette Adult Resource Academy	56	6	3	47	94%	40	85%
5	Washington Township	6	6	0	0	0%	0	0%
5	Central Nine	9	8	0	1	100%	1	100%
5	Wayne Township	19	17	0	2	100%	2	100
5	Warren Township	38	29	0	9	100%	9	100%
5	Region 5 Workforce Board	154	61	10	83	89%	59	71%
6	Alliance for Strategic Growth, Inc	14	9	0	5	100%	5	100%
6	Richmond Adult Education Center	11	0	1	10	91%	9	90%
7	Western Indiana Workforce Development Board, Inc	65	11	7	47	87%	34	72%
7	Area 30 Career Center	10	9	0	1	100%	0	0%
8	South Central Region 8 Workforce Board	47	9	5	33	87%	20	61%
8	Monroe County Community School Corporation	15	4	2	9	82%	7	78%
9	Southeast Indiana Workfoce Development Board	128	22	17	89	84%	75	84%
10	Region 10 Worforce Board, Inc.	3	0	0	3	100%	3	100%
10	River Valley Resources, Inc	40	4	9	27	75%	26	96%
11	Vincennes University	12	10	0	2	100%	2	100%
11	Grow Southwestern Indiana Workforce Board, Inc	22	5	3	14	82%	10	71%
12	Marian University	1	1	0	0	0%	0	0%
12	EmployIndy	146	70	10	66	87%	51	77%
	IDOC	350	45	19	286	94%	286	100%
	Totals	1345	415	102	828	89%	710	86%



#### PY2017-2018 Year To Date Data

- ► WorkINdiana has a goal of serving 1,800 students through December 2018. This total was designated by adding together the total students served in each grant.
- ► As we move through this program year, WorklNdiana should have 1,494 students enrolled. Currently, we have 1,345.
  - We continued to the gap this past month, and are moving in the right direction: January 525 students below goal, February 417 students below goal, March 354 students below, April 309 students below goal, and May 149 students below goal!
  - Keep up the great work!





## WorklNdiana From Inception

Program Totals From Inception	
Total Enrollment	6,675
Completions	5,406
Completion Percentage	86%
Certifications	4,396
Certification Percentage	81%
Employed Completions	2,912
Employed Completion Percentage	54%
Employed Certifications	2,425
Employed Certification Percentage	55%





## WorklNdiana Accomplishments

- ▶ Last program year we served 551 students in WorkINdiana
- ▶ This year we are on pace to serve 1,500!!!
  - Nearly tripling our numbers compared to last program year
- ► The highest enrollment for one program year in WorklNdiana was PY15-16, with 696 students enrolled in the program
  - If we stay on pace, we will set the enrollment record this year by more than doubling our previous enrollment bench mark!





#### WorkINdiana Grant

- ➤ WorkINdiana grant will be required for all first round WorkINdiana grantees. If you receive a grant during the second round of competition, you do not need to apply for this WorkINdiana grant.
- ► Work INdiana Grant Timeline
  - RFA FAQ Issued: May 4, 2018

https://www.in.gov/dwd/files/2018-19%20WorkINdiana%20RFA%20-%20FAQ%20(003).pdf

- Grant submission deadline May 21, 2018
- Grant decisions/award letters June 4, 2018





### WorkINdiana Misc.

- ▶ Please ensure you are submitting your invoices as we will soon enter the last month for the program year.
- ► As a friendly reminder, WorklNdiana is attempting to utilize social media in order to market our program to a wider audience.
  - WorkINdiana Twitter Handle: @WorkINdiana
- ▶ If you have any suggestions for new certifications, please do not hesitate to reach out to Jessica or me and let us know about them!
- ► Keep up the phenomenal work and let's finish strong!







## Inters

ADULT EDUCATION UPDATES, TRAININGS

Matt Crites

mcrites@dwd.in.gov

Brin Sisco

bsisco@dwd.in.gov







## INDIANA ADULT EDUCATION

BASIC SKILLS. HIGH SCHOOL EQUIVALENCY. SHORT-TERM TRAINING. CERTIFICATIONS AND MORE.

Professional Development 2017-2018

# Foundation Expectations Results



Marva Essick
Professional Development Manager

NEXT
STEPS
Moving Forward

2018-2019



## INDIANA ADULT EDUCATION

BASIC SKILLS. HIGH SCHOOL EQUIVALENCY. SHORT-TERM TRAINING. CERTIFICATIONS AND MORE.

Professional Development

# NEXT

STEPS

Moving Forward 2018-2019

- ► Regionally Delivered Professional Development
- ► Locally Delivered Professional Development
- ➤ State Initiatives

Professional Development Team\*

South – Nancy Karazsia Central – Dan DeVers North – Jose Torres

\*Continue as Adult Education Coordinators (AECs)





## JAG National Board Meeting Comes to Indiana



Greenfield-Central JAG and 4 others Retweeted



Eric Holcomb @ @GovHolcomb · Apr 9

I'm pleased to host members of the Indiana General Assembly, non-profit & higher ed partners, #Indiana employers, JAG national board members, @jagindiana staff, @GovMattBevin and @suptdrmccormick at the Residence this evening to brainstorm taking @jagindiana to the #NextLevel















#### Young Adult Services Monthly Report Data per ICC

- There are currently 4,493 youth on active caseloads, with 65 percent of those (2,902) entering the program as OSY
- There have been 2,582 new youth participants so far this program year
- Statewide, there have been 643 credentials earned across 596 unique individuals
- 13.3 percent of our total youths on active caseloads have received some form of a credential
- 11.6 percent of youths on active case loads entered the program as pregnant or parenting
- 17.3 percent of youths on case loads entered the program as high school dropouts

#### IAACE Conference Resources

THANK YOU to everyone who attended, presented and supported this year's conference!

#### Go to <u>iaace.com</u> > Conference to:

- Download the Conference Presentation Materials
- View the Conference Photos

#### Please fill out the Overall Conference Evaluation

- Via the conference app or the link sent out last week by email
- We rely on your feedback for next year's conference planning



## **IAACE Reminders**

Your IAACE membership includes a membership to COABE so please take advantage of their webinars, conference discounts, journal, grants, scholarships and more!

 Your COABE ID # (needed for webinars) is included in each monthly Membership Update



#### Mark your calendars!

Your Membership ID #: M-\_\_\_\_\_ Your Membership Expire Date: \_\_\_\_\_



The IAACE 2019 Conference date is:

April 24 – 26<sup>th</sup>, 2019 in French Lick



# Next Adult Education & Workforce Development

Statewide Webinar

6.13.18

10 to 11:30 a.m. ET

The right skills, at the right time, in the right way.

Indiana's Demand Driven Workforce

