

H. J. Umbaugh & Associates Certified Public Accountants, LLP 8365 Keystone Crossing Suite 300 Indianapolis, IN 46240-2687 Phone: 317-465-1500 Fax: 317-465-1550 www.umbaugh.com

It's all about experience.

<u>30-day Filing ID # 3157</u>

RECEIVED

MAY 0.6 2013 INDIANA UTILITY May 3, 2013 REGULATORY COMMISSION

Secretary of the Commission Indiana Utility Regulatory Commission 101 W. Washington Street, Suite 1500 East Indianapolis, IN 46204

Re: Gibson Water, Inc. Wholesale Water Cost Tracking Application

Following is a copy of a Verified Statement In Support of Change in Schedule of Rates, together with supporting schedules for filing on behalf of Gibson Water, Inc. In addition, a copy of a proposed Appendix A to the Company's rate tariff and a copy of the water bills from the Evansville Municipal Water Utility are included. A copy of the legal notice which is to be published in the Princeton Daily Clarion as well as posted at the Company's office has also been included. The proof of publication from the newspaper will be submitted when it is received.

The Company is requesting approval via the thirty day filing procedures to increase its existing wholesale cost tracking factor by \$0.17 per 1,000 gallons to a total of \$0.90 per 1,000 gallons for all customers through the thirty-day filing procedure. These changes are requested to pass through increases in the cost of water being purchased from the Evansville Municipal Water Utility which were approved by the Commission since the filing of the Company last tracking factor request. This filing is allowable under the rule as the Commission has already approved and accepted procedures for such filings pursuant to 170 IAC 6-5-1. This change will impact customers differently based on their level of usage.

Please forward a stamped approved tariff to our office at your earliest convenience. If you or members of your staff have any questions or comments, please do not hesitate to contact me at the number listed above or via email at miller@umbaugh.com.

Very truly yours

UMBAUGH cott A. Miller

Enclosure

cc: Office of the Utility Consumer Counselor Mr. Steve Jenkins Ms. Stephenie Stunkel

VERIFIED STATEMENT IN SUPPORT OF CHANGE IN SCHEDULE OF RATES

TO THE INDIANA UTILITY REGULATORY COMMISSION OF INDIANA:

1. Gibson Water, Inc., Gibson County, Indiana, under and pursuant to the Public Service Commission Act, as amended, hereby files with the Indiana Utility Regulatory Commission, an increase in its schedule of rates for water sold in the amount of \$0.17 per 1,000 gallons for wholesale water provided by the Evansville Municipal Water Utility.

The accompanying changes in the schedule of rates are based solely upon the change in the cost of water, purchased by this utility computed 2. in accordance with 170 IAC 6-5-1.

Notice has been provided to affected customers via posting of the attached legal notice at the Corporation's general office as well as 3. publication in the Princeton Daily Clarion. At this time the Corporation does not maintain a website.

4. All of the matters and facts stated herein and the attached exhibits are true and correct. The rate changes shall take effect for the next practical consumption period following approval by the Commission or June 1, 2013, whichever is later.

Gibson Water, Inc.

By:

Utility Manager

STATE OF INDIANA SS: COUNTY OF GIBSON

Personally appeared before me, a Notary Public in and for said County and State, this 19th day of Aperc, 2013, Stephen Jen Kins who, after having been duly sworn according to law, stated that he is the Utility Manager of Gibson Water, Inc.; that he has read the matters and facts stated above, and in all exhibits attached hereto, and that the same are true; that he is duly authorized to execute this instrument for and on behalf of the applicant herein.

My Commission expires:

9-1-2015

GIBSON WATER, INC.

SCHEDULE OF GALLONS PURCHASED AND SOLD (Based on bill information for the twelve months ended December, 2012)

Month	Month Month		Gallons		
Purchased	Billed	Pur	rchased (1)	Sold (2)	
	· · · · · · · · · · · · · · · · · · ·	(II	n 1,000's)	(In 1,000's)	
D	I	~			
December, 2011	January, 2012		21,708.00	26,868.50	
January, 2012	February		32,381.00	31,652.80	
February	March		35,687.00	28,796.00	
March	April		32,627.00	34,540.40	
April	May	-	31,881.00	30,897.90	
May	June	2	43,831.00	44,089.00	
June	July	4	53,123.00	48,508.90	
July	August	4	58,058.00	52,031.30	
August	September	~	27,411.00	44,580.80	
September	October	3	32,243.00	31,302.30	
October	November		29,360.00	33,619.10	
November	December		35,075.00	31,868.50	
Tota	als	43	33,385.00	438,755.50	

(1) Per bills from Evansville Municipal Water Utility (copies attached).

(2) Per monthly billing summaries (copies attached)

GIBSON WATER, INC.

COMPUTATION OF CHANGE IN COST OF WHOLESALE WATER PURCHASED

Company Name:	Gibson Water, Inc.	Address:	517 E. 1250 S. Haubstadt, Indiana 47639
Phone Number:	(812) 768-6899		
Wholesale Water Supplier	Evansville Municipal Water Utility		
Effective Date of Rate Change:	February 13, 2013		

Based Upon Water Purchased for the period December, 2011 through November, 2012.

Current cost under Evansville Municipal Water Utility:					Annual Pi	ırchased
	Supplier's Rate			Water E	xpense	
		Immediately			Immediately	
		Prior to	Changed	Purchased	Prior to	At Changed
Wholesaler	<u>(s)</u>	Change	Rate	Water (1)	Change	Rate
		(Per 1,000 gallons)	(Per 1,000 gallons)	(1,000's gallons)		
First	20,000	\$2.24	\$2.59	240	\$537.60	\$621.60
Next	280,000	1.74	2.02	3,360	5,846.40	6,787.20
Next	700,000	1.58	1.83	8,400	13,272.00	15,372.00
Next	2,000,000	1.39	1.61	24,000	33,360.00	38,640.00
Over	3,000,000	1.05	1.22	397,385	417,254.25	484,809.70
Monthly se	rvice charge	34.39	39.83		412.68	477.96
Monthly fir	e protection charge	74.09	92.94		889.08	1,115.28
Т	otals			433,385	\$471,572.01	\$547,823.74

(1) See Exhibit 2.

EXHIBIT 4

GIBSON WATER, INC.

COMPUTATION OF WATER TRACKING FACTOR (Per 1,000 gallons)

1	Cost of purchased water at new rates (Exhibit 3)	\$547,824
2	Less cost of purchased water old rates (Exhibit 3)	(471,572)
3	Increased purchased water cost (Line 1 - Line 2)	76,252
4	Increase in Indiana Utility Receipts tax and other similar revenue based tax charges (1.4% * Line 3) (Not Applicable)	0
5	Increased revenue requirements (Line 3 + Line 4)	76,252
6	Divide by annualized metered water sales (In 1,000 gallons) (Exhibit 2)	438,755.50
7	Tracking factor per 1,000 gallons (Line 5/ Line 6)	\$0.17

LEGAL NOTICE OF FILING FOR A CHANGE IN WATER RATES BY THE GIBSON WATER, INC. Gibson County, Indiana

Notice is hereby given that Gibson Water, Inc., Gibson County, Indiana, under and pursuant to the Public Service Commission Act, as amended, will file with the Indiana Utility Regulatory Commission on or about April 19, 2013 an increase in the schedule of rates and charges for all water sold by its water utility in the amount of \$0.17 per 1,000 gallons. This increase is applicable to all customers.

The changes in schedules of rates submitted to the Commission are based solely upon the change in the cost of purchased water by Gibson Water, Inc. from the Evansville Municipal Water Utility and shall apply for the next practical consumption period following final approval by the Commission or June 1, 2013, whichever is later.

Objections to this filing can be forwarded to Secretary, Utility Regulatory Commission, 101 W. Washington Street, Suite 1500 East, Indianapolis, IN 46204 and Office of Utility Consumer Counselor, 115 W. Washington Street, Suite 1500 South, Indianapolis, IN 46204.

GIBSON WATER, INC.

Gibson County, Indiana

By:___

Utility Manager

A sub-



Legal Notice

Stephen Jenkins <stevejenkins.gwi@gmail.com> To: classifieds@pdclarion.com, legals@warricknews.com

Fri, Apr 19, 2013 at 2:37 PM

Please publish the following legal notice two (2) separate times in your newspaper.

and the second second second second second second second second

LEGAL NOTICE OF FILING FOR A CHANGE IN WATER RATES BY GIBSON WATER, INC.

Notice is hereby given that Gibson Water, Inc., Gibson County, Indiana, under and pursuant to the Public Service Commission Act, as amended, will file with the Indiana Utility Regulatory Commission on or about April 19, 2013, for an increase in the schedule of rates and charges for all water sold by its water utility in the amount of \$0.17 per 1,000 gallons. This increase is applicable to all customers.

The changes in schedules of rates submitted to the Commission are based solely upon the change in the cost of purchased water by Gibson Water, Inc., from the Evansville Municipal Water Utility and shall apply for the next practical consumption period following final approval by the Commission or June 1, 2013, whichever is later.

Objections to this filing can be forwarded to Secretary, Utility Regulatory Commission, 101 W. Washington Street, Suite 1500 East, Indianapolis, IN 46204 and Office of Utility Consumer Counselor, 115 W. Washington Street, Suite 1500 South, Indianapolis, IN 46204.

GIBSON WATER, INC. Gibson County, Indiana

Steve Jenkins Utility Manager

Please send invoice and proof of publication (publisher's affidavit) to:

Gibson Water, Inc. 517 E. 1250 S. Haubstadt, IN 47639

Phone: (812) 768 - 6899

Thank you!

GIBSON WATER, INC 517 E. 1250 S. HAUBSTADT, INDIANA 47639

APPENDIX A

<u>Water Tracking Adjustment</u> - The water tracking factor set forth in this schedule is applicable where clearly denoted on other rate schedules and shall be occasioned solely by changes in the wholesale cost of water, in accordance with 170 IAC 6-5-1.

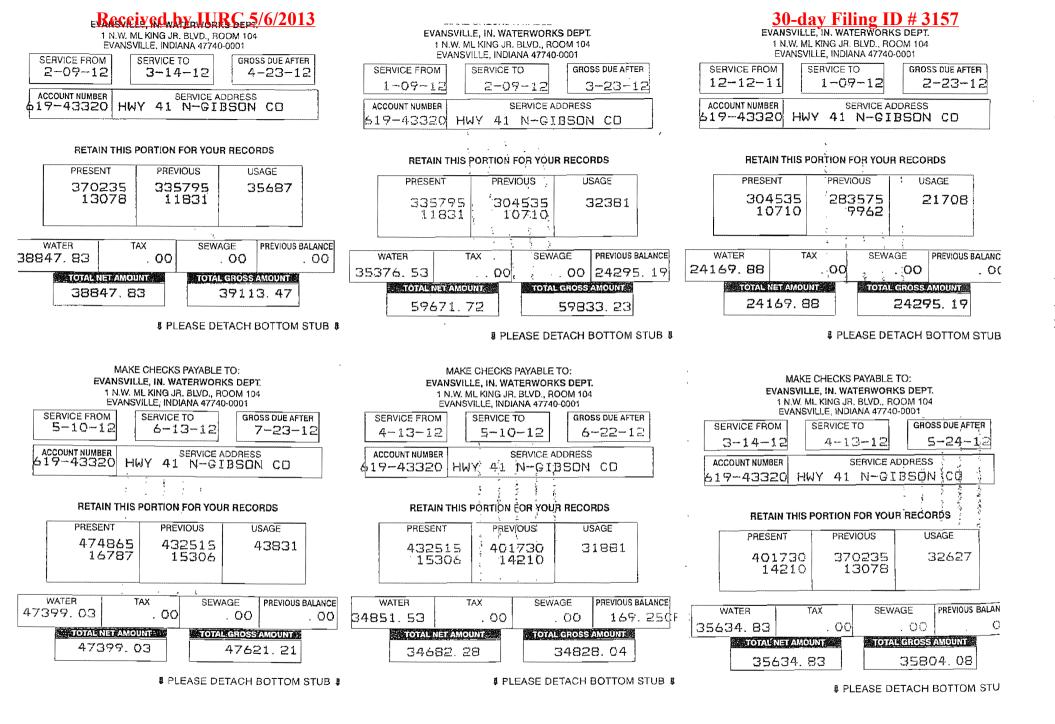
Water Tracking Rate

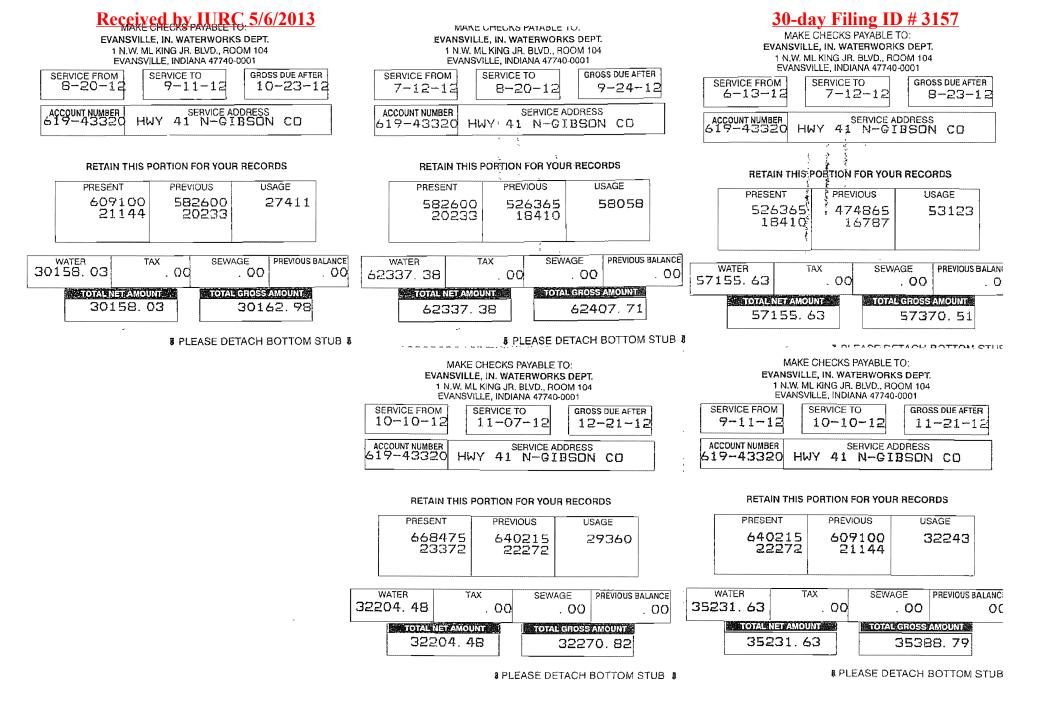
\$0.90 per 1,000 gallons *

* Inclusive of the following separate tracking factors:

\$0.17	per 1,000 gallons approved per conference minutes, April 27, 1994
0.16	per 1,000 gallons approved per conference minutes, March 7, 2001
0.10	per 1,000 gallons approved per conference minutes, July 21, 2004
0.07	per 1,000 gallons approved per conference minutes, April 9, 2008
0.14	per 1,000 gallons approved per conference minutes, January 7, 2009
0.09	per 1,000 gallons approved per conference minutes, April 7, 2010
0.17	per 1,000 gallons approved per conference minutes,

Total \$0.90





õ


EVANSVILLE	WATERWORK	S DEPT, 1 NV	V ML KING JF	R BLVD, ROO	OM 104, EVANSVII	LLE IN 47740 PRESORTED FIRST-CLASS MAIL
Read Code	From-To	Meter F	Reading	Usage	Net Amount	AUTO U.S. POSTAGE PAID
	Dates	Present	Previous	Usage	of Charge	EVANSVILLE, IN 47708 PERMIT NO 1214
WATER WATER	01/17-02/10 01/17-02/10	755055 26498	734450 25735	21368 0	23812.88 0.00	Evansville water and sever utility
						Bill Number 307076 Account Number
Previous B		t Amount Du fore Due Dat			oss Amount Due After Due Date	61943320-195418 Service Address
\$0.0	0 5	\$23812.88	03/12	/2013	\$23812.88	HWY HWY 41 N-GIBSON CO

HEAVY TRASH STARTS MARCH 4-EVANSVILLEGIS.COM/TRASH/FOR DATES

MAKE CHECKS PAYABLE TO: EVANSVILLE, IN. WATERWORKS DEPT. 1 N.W. ML KING JR. BLVD., ROOM 104 EVANSVILLE, INDIANA 47740-0001

SERVICE FROM	SERVICE TO	GROSS DUE AFTER
11-07-12	12-11-12	1-23-13
ACCOUNT NUMBER	SERVICE ADD	DRESS
619-43320	HWY 41 N-GIB	SON CO

RETAIN THIS PORTION FOR YOUR RECORDS



PRESORTED FIRST-CLASS MAIL AUTO EVANSVILLE WATERWORKS DEPT, 1 NW ML KING JR BLVD, ROOM 104, EVANSVILLE IN 47740 U.S. POSTAGE PAID Net Amount Meter Reading EVANSVILLE, IN 47708 PERMIT NO. 1214 From-To Usage لک م of Charge Read Code Dates Present Previous 36302.63 33263 0 0.00 Evansville 702340 734450 12/11-01/17 WATER 24582 25735 12/11-01/17 WATER Bill Number 268708 Account Number 61943320-195418 Gross Amount Due Net Amount Due before Due Date Service Address Due Date after Due Date Previous Balance HWY HWY 41 N-GIBSON CO \$37138.16 02/22/2013 \$36056.26

I PLEASE DETACH BOTTOM STUB

\$-246.37

<u>30-day Filing ID # 3157</u>

xzbillsu PAGE NO. 1 01/16/2012 08:52:57

BILLING SUMMARY REPORT

TOTAL WATER BILLED	86869,86	TOTAL BILLED - ALL SERVICES	90731 78
TOTAL WATER TAXABLE	55196.79	TOTAL TAX BILLED (ALL CHARGES)	3861.92
TOTAL WATER TAX BILLED	3861.92		
TOTAL WATER CUSTOMERS TAXABLE	1620	TOTAL HYDRA CHARGES	0.00
TOTAL WATER NON-TAXABLE	31673.07	TOTAL SPRIN CHARGES	0.00
TOTAL WATER CUSTOMERS NON-TAXABLE	20		
TOTAL WATER MISC CHARGES	0.00		

AVERAGE BILL

.

	CHARGES	WATER
RESIDENTIAL		41025.47
COMMERCIAL		13025.07
INDUSTRIAL		24937.24
PUBLIC AUTH.		13.78
EDUCATIONAL		387.43
AGRICULTURAL		1104.45
RESALE		6376.42
PRIVATE FIRE		0.00
CHURCH		0.00
TOTAL		86869.86

CONSUMPTION	WATER	
RESIDENTIAL		57591
COMMERCIAL		2 305 3
INDUSTRIAL		149589
PUBLIC AUTH.		2
EDUCATIONAL		383
AGRICULTURAL		1540
RESALE		36527
PRIVATE FIRE		0
CHURCH		0
'TOTAL'		268685

CUSTOMER COUNT	WATER	
RESIDENTIAL		1516
COMMERCIAL		95
INDUSTRIAL		5
PUBLIC AUTH.		1
EDUCATIONAL		3
AGRICULTURAL		17
RESALE		3
PRIVATE FIRE		0
CHURCH		0
'TOTAL'		1640

xzbillsu PAGE NO. 1 02/15/2012 09:52:01

BILLING SUMMARY REPORT

TOTAL WATER BILLED TOTAL WATER TAXABLE	98193.66 59726.41	TOTAL BILLED - ALL SERVICES TOTAL TAX BILLED (ALL CHARGES)	102373.17 4179.51
TOTAL WATER TAX BILLED TOTAL WATER CUSTOMERS TAXABLE TOTAL WATER NON-TAXABLE	4179.51 1622 38467.25	TOTAL HYDRA CHARGES TOTAL SPRIN CHARGES	0.00 0.00
TOTAL WATER CUSTOMERS NON-TAXABLE TOTAL WATER MISC CHARGES	20 0.00		

AVERAGE BILL

	CHARGES	WATER
RESIDENTIAL		44567.51
COMMERCIAL		13922.58
INDUSTRIAL		32015.83
PUBLIC AUTH.		13.78
EDUCATIONAL		365.20
AGRICULTURAL		1241.94
RESALE		6066.82
PRIVATE FIRE		0.00
CHURCH		0.00
TOTAL		98193.66

CONSUMPTION	WATER	
RESIDENTIAL		63490
COMMERCIAL		25781
INDUSTRIAL		1 90401
PUBLIC AUTH.		2
EDUCATIONAL		350
AGRICULTURAL		1748
RESALE		34756
PRIVATE FIRE		0
CHURCH		0
TOTAL		316528

CUSTOMER COUNT	WATER	
RESIDENTIAL		1519
COMMERCIAL		94
INDUSTRIAL		5
PUBLIC AUTH.		1
EDUCATIONAL		3
AGRICULTURAL		17
RESALE		3
PRIVATE FIRE		0
CHURCH		0
TOTAL		1642

<u>30-day Filing ID # 3157</u>

xzbillsu	PAGE	NO.	1
03/15/2012		10:36:	27

BILLING SUMMARY REPORT

TOTAL WATER BILLED TOTAL WATER TAXABLE	87492.92 51537.17	TOTAL BILLED - ALL SERVICES TOTAL TAX BILLED (ALL CHARGES)	91098.48 3605.56
TOTAL WATER TAX BILLED	3605.56		••••••
TOTAL WATER CUSTOMERS TAXABLE	1 622	TOTAL HYDRA CHARGES	0.00
TOTAL WATER NON-TAXABLE	35955.75	TOTAL SPRIN CHARGES	0.00
TOTAL WATER CUSTOMERS NON-TAXABLE	_ 20		
TOTAL WATER MISC CHARGES	0.00		

AVERAGE BILL

	CHARGES	WATER
RESIDENTIAL		38310.06
COMMERCIAL		12197.41
INDUSTRIAL		30298.86
PUBLIC AUTH.		13.78
EDUCATIONAL		279.12
AGRICULTURAL		775.15
RESALE		5618.54
PRIVATE FIRE		0,00
CHURCH		0.00
TOTAL		87492.92

CONSUMPTION	WATER	
RESIDENTIAL		52835
COMMERCIAL		20715
INDUSTRIAL		181827
PUBLIC AUTH.		2
EDUCATIONAL		205
AGRICULTURAL		893
RESALE		31483
PRIVATE FIRE		0
CHURCH		0
TOTAL		287960

CUSTOMER COUNT	WATER	
RESIDENTIAL		1520
COMMERCIAL		94
INDUSTRIAL		5
PUBLIC AUTH.		1
EDUCATIONAL		3
AGRICULTURAL		16
RESALE		3
PRIVATE FIRE		0
CHURCH		0
TOTAL		1642

<u>30-day Filing ID # 3157</u>

xzbillsu PAGE NO. 1 04/13/2012 15:24:57

BILLING SUMMARY REPORT

TOTAL WATER BILLED TOTAL WATER TAXABLE	103576.68 61224.87	TOTAL BILLED - ALL SERVICES TOTAL TAX BILLED (ALL CHARGES)	107860.98 4284.30
TOTAL WATER TAX BILLED TOTAL WATER CUSTOMERS TAXABLE TOTAL WATER NON-TAXABLE	4284.30 1626 42351.81	TOTAL HYDRA CHARGES TOTAL SPRIN CHARGES	0.00 0.00
TOTAL WATER CUSTOMERS NON-TAXABLE TOTAL WATER MISC CHARGES	20 0.00		

AVERAGE BILL

	CHARGES	WATER
RESIDENTIAL		45136.30
COMMERCIAL		14266.37
INDUSTRIAL		34904.60
PUBLIC AUTH.		13.78
EDUCATIONAL		654.28
AGRICULTURAL		1438.53
RESALE		7162.82
PRIVATE FIRE		D.00
CHURCH		0.00
'TOTAL		103576.68

CONSUMPTION	WATER	
RESIDENTIAL		64453
COMMERCIAL		26620
INDUSTRIAL		210619
PUBLIC AUTH.		2
EDUCATIONAL		835
AGRICULTURAL		2124
RESALE		40751
PRIVATE FIRE		0
CHURCH		٥
TOTAL'	:	345404

CUSTOMER COUNT	WATER	
RESIDENTIAL		1523
COMMERCIAL		95
INDUSTRIAL		5
PUBLIC AUTH.		1
EDUCATIONAL		3
AGRICULTURAL		16
RESALE	•	3
PRIVATE FIRE		0
CHURCH		0
'TOTAL'		1646

<u>30-day Filing ID # 3157</u>

xzbillsu PAGE NO. 1 05/15/2012 09:12:18

BILLING SUMMARY REPORT

TOTAL WATER BILLED	97546.14	TOTAL BILLED - ALL SERVICES	122451.95
TOTAL WATER TAXABLE	60393,98	TOTAL TAX BILLED (ALL CHARGES)	4225,81
TOTAL WATER TAX BILLED	4225.81		
TOTAL WATER CUSTOMERS TAXABLE	1628	TOTAL HYDRA CHARGES	20680.00
TOTAL WATER NON-TAXABLE	37152.16	TOTAL SPRIN CHARGES	0.00
TOTAL WATER CUSTOMERS NON-TAXABLE	20		
TOTAL WATER MISC CHARGES	0.00		

AVERAGE BILL

	CHARGES	WATER
RESIDENTIAL		44240.09
COMMERCIAL		13781.54
INDUSTRIAL		30481.27
PUBLIC AUTH.		13.78
EDUCATIONAL		1495.67
AGRICULTURAL		1588.32
RESALE		5945.47
PRIVATE FIRE		0.00
CHURCH		0.00
TOTAL		97546.14

CONSUMPTION	WATER	
RESIDENTIAL		62708
COMMERCIAL		25595
INDUSTRIAL		181487
PUBLIC AUTH.		4
EDUCATIONAL		2554
AGRICULTURAL		2342
RESALE		34289
PRIVATE FIRE		0
CHURCH		0
·TOTAL·		308979

CUSTOMER COUNT	WATER	
RESIDENTIAL		1525
COMMERCIAL		95
INDUSTRIAL		5
PUBLIC AUTH.		1
EDUCATIONAL		3
AGRICULTURAL		16
RESALE		3
PRIVATE FIRE		0
CHURCH		0
TOTAL.		1648

xzbillsu PAGE NO. 1 06/15/2012 08:54:55

BILLING SUMMARY REPORT

TOTAL WATER BILLED	139728.81	TOTAL BILLED - ALL SERVICES	145903.48
TOTAL WATER TAXABLE	88221.97	TOTAL TAX BILLED (ALL CHARGES)	6174.67
TOTAL WATER TAX BILLED	6174.67		
TOTAL WATER CUSTOMERS TAXABLE	1629	TOTAL HYDRA CHARGES	0,00
TOTAL WATER NON-TAXABLE	51506.84	TOTAL SPRIN CHARGES	0.00
TOTAL WATER CUSTOMERS NON-TAXABLE	20		
TOTAL WATER MISC CHARGES	0.00		

AVERAGE BILL

	CHARGES	WATER
RESIDENTIAL		66695.73
COMMERCIAL		18917.28
INDUSTRIAL		40880.63
PUBLIC AUTH.		125.53
EDUCATIONAL		2448.70
AGRICULTURAL		2177.01
RESALE		8482.93
PRIVATE FIRE		0.00
CHURCH		0.00
TOTAL		139728.81

CONSUMPTION	WATER	
RESIDENTIAL		98822
COMMERCIAL		39130
INDUSTRIAL		245299
PUBLIC AUTH.		195
EDUCATIONAL		5760
AGRICULTURAL		3398
RESALE		48286
PRIVATE FIRE		0
CHURCH		0
TOTAL		440890

CUSTOMER COUNT	WATER	
RESIDENTIAL		1526
COMMERCIAL		95
INDUSTRIAL		5
PUBLIC AUTH.		1
EDUCATIONAL		З
AGRICULTURAL		16
RESALE		3
PRIVATE FIRE		0
CHURCH		0
TOTAL		1649

<u>30-day Filing ID # 3157</u>

xzbillsu PAGE NO. 1 07/16/2012 10:24:03

BILLING SUMMARY REPORT

TOTAL WATER BILLED TOTAL WATER TAXABLE	154676.93 99566.84	TOTAL BILLED - ALL SERVICES TOTAL TAX BILLED (ALL CHARGES)	161645.56 6968.63
TOTAL WATER TAX BILLED TOTAL WATER CUSTOMERS TAXABLE TOTAL WATER NON-TAXABLE	6968.63 1631 55110.09	TOTAL HYDRA CHARGES TOTAL SPRIN CHARGES	0.00 0.00
TOTAL WATER CUSTOMERS NON-TAXABLE TOTAL WATER MISC CHARGES	20 0.00		

AVERAGE BILL

97.91

	CHARGES	WATER
RESIDENTIAL		74830.76
COMMERCIAL		20811.88
INDUSTRIAL		42901.65
PUBLIC AUTH.		13.78
EDUCATIONAL		2126.30
AGRICULTURAL		4802.61
RESALE		9189.95
PRIVATE FIRE		0.00
CHURCH		0.00
TOTAL		154676.93

CONSUMPTION	WATER	
RESIDENTIAL		111969
COMMERCIAL		44252
INDUSTRIAL		258492
PUBLIC AUTH.		0
EDUCATIONAL		4401
AGRICULTURAL		14082
RESALE		51893
PRIVATE FIRE		0
CHURCH		0
TOTAL		485089

CUSTOMER COUNT	WATER	
RESIDENTIAL		1528
COMMERCIAL		95
INDUSTRIAL		5
PUBLIC AUTH.		1
EDUCATIONAL		3
AGRICULTURAL		16
RESALE		3
PRIVATE FIRE		0
CHURCH		0
TOTAL		1651

<u>30-day Filing ID # 3157</u>

xzbillsu	PAGE	NO.	1
08/15/2012		10:34:	52

BILLING SUMMARY REPORT

TOTAL WATER BILLED TOTAL WATER TAXABLE	154678.81 98708.12	TOTAL BILLED - ALL SERVICES TOTAL TAX BILLED (ALL CHARGES)	161587.19
TOTAL WATER TAXABLE	6908.38	TOTAL TAX BILLED (ALL CHARGES)	6908.38
TOTAL WATER CUSTOMERS TAXABLE	1635	TOTAL HYDRA CHARGES	0.00
TOTAL WATER NON-TAXABLE	55970.69	TOTAL SPRIN CHARGES	0.00
TOTAL WATER CUSTOMERS NON-TAXABLE	20		
TOTAL WATER MISC CHARGES	0.00		

AVERAGE BILL

	CHARGES	WATER
RESIDENTIAL		64220.65
COMMERCIAL		21338,05
INDUSTRIAL		44154.89
PUBLIC AUTH.		13.78
EDUCATIONAL		3910.84
AGRICULTURAL		13571.11
RESALE		7469.49
PRIVATE FIRE		0.00
CHURCH		0.00
'TOTAL'		154678,81

CONSUMPTION	WATER	
RESIDENTIAL		94964
COMMERCIAL		47156
INDUSTRIAL		266470
PUBLIC AUTH.		1
EDUCATIONAL		12740
AGRICULTURAL		55009
RESALE		43973
PRIVATE FIRE		0
CHURCH		0
'TOTAL'		520313

CUSTOMER COUNT	WATER	
RESIDENTIAL		1530
COMMERCIAL		95
INDUSTRIAL		5
PUBLIC AUTH.		1
EDUCATIONAL		3
AGRICULTURAL		18
RESALE		3
PRIVATE FIRE		٥
CHURCH		0
TOTAL		1655

<u>30-day Filing ID # 3157</u>

xzbillsu	PAGE	NO.	1
09/17/2012		10:45:	23

BILLING SUMMARY REPORT

TOTAL WATER BILLED TOTAL WATER TAXABLE	129797.72 72408.65	TOTAL BILLED - ALL SERVICES TOTAL TAX BILLED (ALL CHARGES)	134865.00 5067.28
TOTAL WATER TAX BILLED TOTAL WATER CUSTOMERS TAXABLE TOTAL WATER NON-TAXABLE TOTAL WATER CUSTOMERS NON-TAXABLE	5067.28 1638 57389.07 20	TOTAL HYDRA CHARGES TOTAL SPRIN CHARGES	0.00 0.00
TOTAL WATER MISC CHARGES	0.00		

AVERAGE BILL

CHARGES	WATER
RESIDENTIAL	52243.84
COMMERCIAL	16822.37
INDUSTRIAL	45556.14
PUBLIC AUTH.	500.95
EDUCATIONAL	4296.06
AGRICULTURAL	3146.88
RESALE	7231.48
PRIVATE FIRE	0.00
CHURCH	0.00
TOTAL	129797.72
CONSUMPTION	WATER
RESIDENTIAL	75844
COMMERCIAL	33162
INDUSTRIAL	273162
PUBLIC AUTH.	817
EDUCATIONAL	14411
AGRICULTURAL	5800
RESALE	42612
PRIVATE FIRE	0
CHURCH	0
TOTAL	445808
CUSTOMER COUNT	WATER
RESIDENTIAL	1532
COMMERCIAL	95
INDUSTRIAL	5
PUBLIC AUTH.	1
EDUCATIONAL	3
AGRICULTURAL	19
RESALE	3
PRIVATE FIRE	0
CHURCH	0
TOTAL	1658

<u>30-day Filing ID # 3157</u>

xzbillsu PAGE NO. 1 10/15/2012 13:10:42

BILLING SUMMARY REPORT

TOTAL WATER BILLED TOTAL WATER TAXABLE	96473.33 57090.87	TOTAL BILLED - ALL SERVICES TOTAL TAX BILLED (ALL CHARGES)	100467.98 3994,65
TOTAL WATER TAX BILLED TOTAL WATER CUSTOMERS TAXABLE TOTAL WATER NON-TAXABLE	3994.65 1642 39382.46	TOTAL HYDRA CHARGES TOTAL SPRIN CHARGES	0.00 0.00
TOTAL WATER CUSTOMERS NON-TAXABLE TOTAL WATER MISC CHARGES	20 0.00		

AVERAGE BILL

	CHARGES	WATER
RESIDENTIAL		40638.21
COMMERCIAL		14223.34
INDUSTRIAL		31743.29
PUBLIC AUTH.		13.78
EDUCATIONAL		1869.54
AGRICULTURAL		1229.21
RESALE		6755.96
PRIVATE FIRE		0.00
CHURCH		0.00
'TOTAL'		96473.33

CONSUMPTION	WATER	
RESIDENTIAL		56687
COMMERCIAL		25570
INDUSTRIAL		190402
PUBLIC AUTH.		1
EDUCATIONAL		3387
AGRICULTURAL		1523
RESALE		35453
PRIVATE FIRE		0
CHURCH		0
•TOTAL•		313023

CUSTOMER COUNT	WATER	
RESIDENTIAL		1536
COMMERCIAL		95
INDUSTRIAL		5
PUBLIC AUTH.		1
EDUCATIONAL		3
AGRICULTURAL		19
RESALE		3
PRIVATE FIRE		0
CHURCH		0
TOTAL		1662

<u>30-day Filing ID # 3157</u>

xzbillsu PAGE NO. 1 11/15/2012 08:56:40

BILLING SUMMARY REPORT

TOTAL WATER BILLED TOTAL WATER TAXABLE	101613.97 60472.10	TOTAL BILLED - ALL SERVICES TOTAL TAX BILLED (ALL CHARGES)	105845.43 4231.46
TOTAL WATER TAX BILLED TOTAL WATER CUSTOMERS TAXABLE TOTAL WATER NON-TAXABLE	4231.46 1642 41141.87	TOTAL HYDRA CHARGES TOTAL SPRIN CHARGES	0.00 0.00
TOTAL WATER CUSTOMERS NON-TAXABLE	20 0.00		

AVERAGE BILL

	CHARGES	WATER
RESIDENTIAL		43159.29
COMMERCIAL		15799.91
INDUSTRIAL		34001.27
PUBLIC AUTH.		13.78
EDUCATIONAL		905.48
AGRICULTURAL		1326.59
RESALE		6407.65
PRIVATE FIRE		0.00
CHURCH		0.00
TOTAL		101613.97

CONSUMPTION	WATER	
RESIDENTIAL		60875
COMMERCIAL		31690
INDUSTRIAL		202389
PUBLIC AUTH.		1
EDUCATIONAL		1348
AGRICULTURAL		1722
RESALE		38166
PRIVATE FIRE		0
CHURCH		0
TOTAL		336191

CUSTOMER COUNT	WATER	
RESIDENTIAL		1535
COMMERCIAL		96
INDUSTRIAL		5
PUBLIC AUTH.		1
EDUCATIONAL		3
AGRICULTURAL		19
RESALE		3
PRIVATE FIRE		0
CHURCH		0
TOTAL		1662

<u>30-day Filing ID # 3157</u>

xzbillsu PAGE NO. 1 12/17/2012 10:14:40

BILLING SUMMARY REPORT

TOTAL WATER BILLED TOTAL WATER TAXABLE	99984.70 62162.03	TO TAL BILLED - ALL SERVICE S TOTAL TAX BILLED (ALL CHARGES)	104334.41 4349.71
TOTAL WATER TAX BILLED TOTAL WATER CUSTOMERS TAXABLE TOTAL WATER NON-TAXABLE	4349.71 1650 37822.67	TOTAL HYDRA CHARGES TOTAL SPRIN CHARGES	0.00 0.00
TOTAL WATER CUSTOMERS NON-TAXABLE TOTAL WATER MISC CHARGES	19 0.00		

AVERAGE BILL

	CHARGES	WATER
RESIDENTIAL		44932.56
COMMERCIAL		15483.09
INDUSTRIAL		31084.77
PUBLIC AUTH.		13.78
EDUCATIONAL		617.58
AGRICULTURAL		1576.63
RESALE		6276.29
PRIVATE FIRE		0.00
CHURCH		0.00
TOTAL		99984.70

CONSUMPTION	WATER	
RESIDENTIAL		63659
COMMERCIAL		30482
INDUSTRIAL		185032
PUBLIC AUTH.		3
EDUCATIONAL		892
AGRICULTURAL		2067
RESALE		36550
PRIVATE FIRE		0
CHURCH		0
TOTAL		318685

CUSTOMER COUNT	WATER	
RESIDENTIAL		1541
COMMERCIAL		97
INDUSTRIAL		5
PUBLIC AUTH.		1
EDUCATIONAL		2
AGRICULTURAL		20
RESALE		3
PRIVATE FIRE		0
CHURCH		۵
TOTAL		1669