## FY 2018 and FY 2019 Budget



#### **Governor Eric Holcomb**

## Leading Indiana to the Next Level

- Cultivate a strong and diverse economy by growing Indiana as a magnet for jobs
- Create a 20-year plan to fund roads and bridges
- Develop a 21<sup>st</sup> century skilled and ready workforce
- > Attack the drug epidemic

Deliver great government service

### **Cultivate a Strong and Diverse Economy**

Growing Indiana as a Magnet for Jobs starts with Fiscal Discipline

#### Honestly Balanced Budget

> Maintain Prudent Reserve Levels



#### Historical and Estimated General Fund Revenue

\$'s in millions

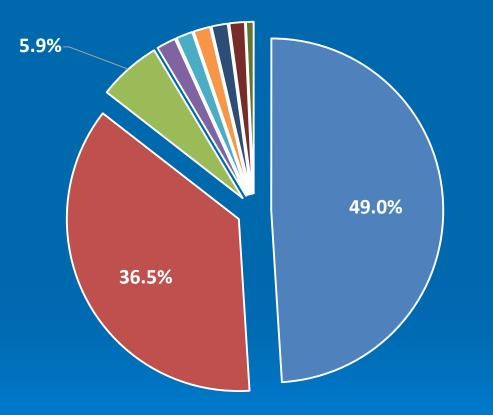
\$18,000.0 \$15,480.8 \$16,087.0 \$16,000.0 \$14,982.2 \$14,819.5 \$15,043.5 \$13,313.9 \$14,126.1 \$14,460.0 \$14,483.1 \$14,000.0 \$12,987.8 \$12,236.3 \$12,000.0 \$10,000.0 \$8,000.0 \$6,000.0 \$4,000.0 \$2,000.0 \$0.0 2009 2010 2011 2012 2013 2014 2015 2016 2017 Proj. 2018 Est. 2019 Est.

#### General Fund Revenue Forecast 2017-2019 \$'s in millions



#### 2017-19 General Fund Revenue Summary

Percentage of General Fund Biennial Budget



□ Sales and Use

Individual Income

Corporate

■ Riverboat Wagering (1.9%)

□ Insurance (1.6%)

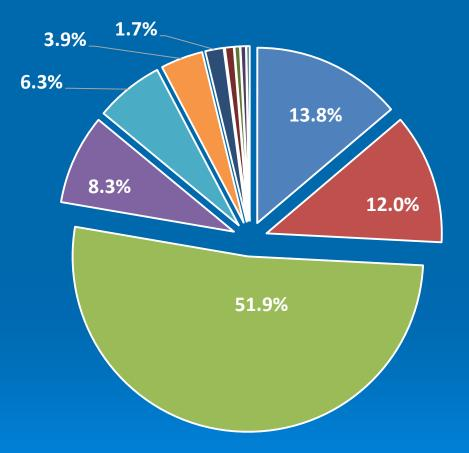
Cigarette (1.5%)

 Motor & Commercial Vehicle Excise
Other (1.4%)

■ Racino Wagering (0.7%)

#### 2017-19 General Fund Expenditure Summary

Percentage of General Fund Biennial Budget



Medicaid

Higher Education

K-12 Education/Teacher
Retirement/Other Education
Other Healh & Human Svcs

□ Public Safety

General Government

Construction

Economic Development (0.8%)

Conservation and Environment (0.5%)

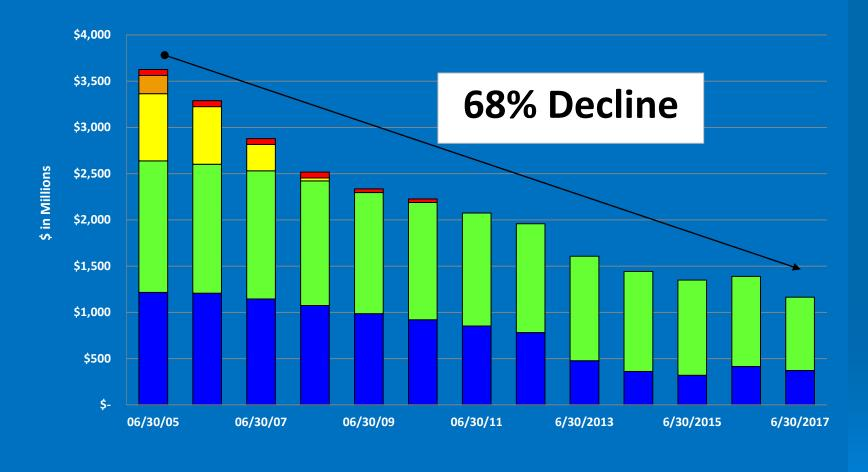
#### **INPRS Historical and Proposed Appropriations** *\$'s in millions*

\$963.1 \$948.9 \$1,003.2 <sup>\$1,032.6</sup> <sub>\$1,012.3</sub> <sup>\$1,027.1</sup> <sup>\$1,049.3</sup> \$1,000.0 \$870.1 \$842.1 \$835.7 \$800.0 \$683.8 \$600.0 \$400.0 \$200.0 \$0.0 2009 2011 2012 2017 Proj. 2018 Est. 2019 Est. 2010 2013\* 2014 2015 2016

\* 2013 does not include \$329M in Excess Reserves appropriated to INPRS in 2013

\$1,200.0

## Indiana State Debt Outstanding



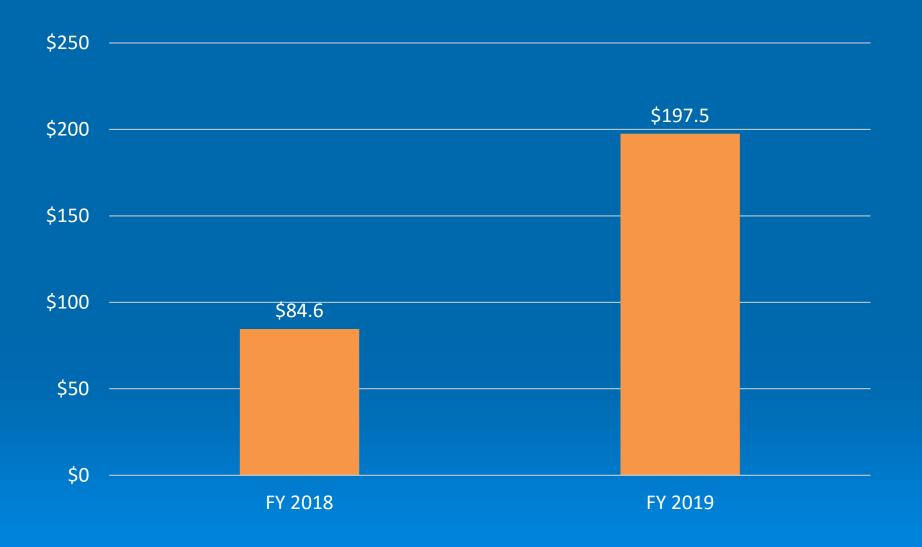
State Tax Funded Gas Tax Funded Payment Delays Toll Funded BMVC Debt

## AAA Bond Rating – Best in History

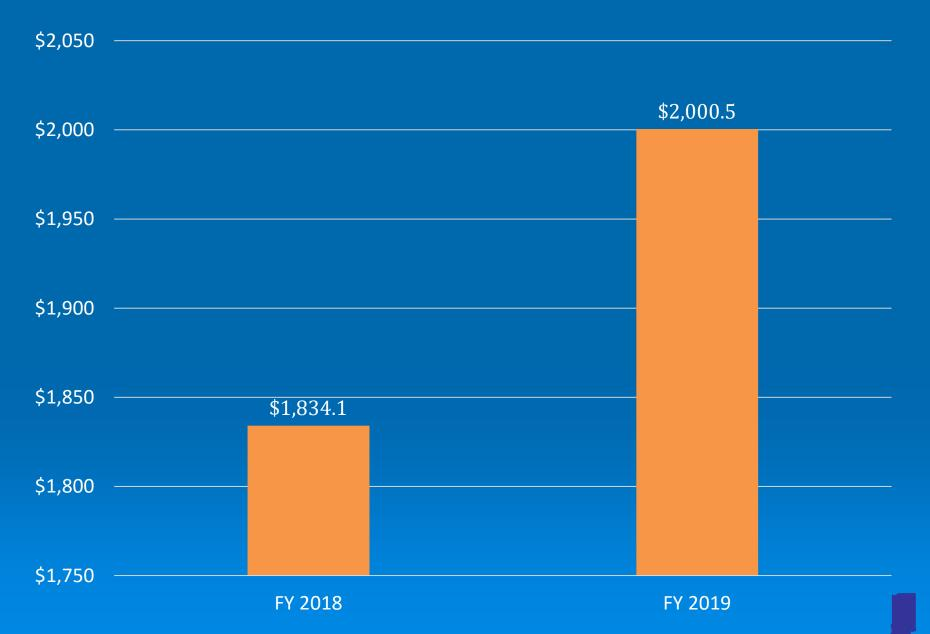


Indiana is one of 12 States with top bond rating from all three major credit rating agencies

# **Surpluses in Introduced Budget**



### FY 2018/2019 Reserve Balances



# Invest \$1 Billion to Innovation and Entrepreneurship over Ten Years

- Next Level Indiana Trust Fund \$500m over ten years
- Venture Capital Investment Tax Credit Transferability – estimated \$6m annual fiscal impact
- Continue Appropriations to the 21Fund \$30m annual



## Invest \$1 Billion to Innovation and Entrepreneurship over Ten Years

- Innovation and Entrepreneurship Grant Program for Partnerships with Higher Education and Communities - \$10m per year
- Fund additional Research Capabilities at the Indiana Biosciences Research Institute - \$20m one-time fiscal impact
- Regional Cities Planning Grants \$4m one-time fiscal impact

## **Create a 20-Year Roads and Bridges Plan**

- Maintain Our Existing Roads and Bridges
- Finish the Projects We Have Started
- Invest In New Projects That Enhance Competitiveness

Fund What We Need... Responsibly!



## Other Transportation & Infrastructure Priorities

- Add more Direct Flights from Indiana Airports \$5m per year
- Double Track the South Shore Line to create greater access to and from Chicago - \$10m per year beginning in FY 2019
- Federal dollar swap for local projects

Create a water infrastructure safety and reliability data hub through the Management Performance Hub Educate, Train, Retrain, & Recruit A 21<sup>st</sup> Century Workforce For Indiana

Double investment in quality pre-k for Hoosier children most in need from \$10m per year to \$20m per year

Increase K-12 funding by \$70m in FY 2018 and \$210m in FY 2019 (as compared to FY 2017)

Increase higher education funding by \$13m in FY 2018 and \$39m in FY 2019

#### K-12 Tuition Support Historical and Proposed Appropriations *\$'s in millions*



\* 2010 Indiana took over local taxation of K-12 support

## Educate, Train, Retrain, & Recruit A 21<sup>st</sup> Century Workforce For Indiana

Grant program to help adults earn credentials, certificates and degrees in high demand, highwage fields - \$2m per year

Lead a statewide effort to align STEM efforts throughout K-12 education - \$1m per year

E-Rate funding for school corporations to match federal programs for connectivity - \$1m per year

### Attack the Drug Epidemic

Save Hoosier lives by addressing Indiana's drug crisis with accountability & action

Create the role of Executive Director of Drug Treatment, Prevention & Enforcement to direct all efforts across state government and address this epidemic in a targeted and comprehensive manner



# Deliver Great State Government Services

Modernize revenue system - \$33m in this biennium

- Increase police pay and fund police pensions \$34m appropriation increase in this biennium
- Exempt military pensions from Income Tax \$15m impact in this biennium
- Increase funding for Nurse-Family Partnership Program - \$5m per year

