

Department of Local Government Finance

DLGF Overview

Daniel Shackle, Commissioner

February 2024



Agenda

- About the DLGF
 - Mission & Values
 - Staff & Responsibilities
- Resources
 - DLGF Website
 - Gateway
- DLGF Happenings
- Local Government 2024 Legislation
- Statewide Trends
- Questions



About the DLGF



About the DLGF – Mission & Values

Mission Statement

The mission of the Department is to ensure a fair and equitable property tax system for Indiana taxpayers.

Core Values

- 1. Put taxpayers first.
- 2. Respect local control.
- 3. Excellence in all that we do.



About the DLGF - Staff

- Daniel Shackle Commissioner
- Scott Maitland Deputy Commissioner & Chief of Staff
- Emily Crisler General Counsel
- Barry Wood Assessment Division Director
- Fred Van Dorp Budget Division Director
- Jenny Banks Communications Director
- Josh Jacoboski Information Systems & Data Analysis Div Director



About the DLGF - Assessment

DLGF Assessment Division

- Barry Wood Division Director
 - 2 Statisticians, 8 Assessment Field Reps
- Main Responsibilities:
 - Providing Support for Local Assessing Officials
 - Providing Continuing Education Opportunities and Proctoring Certification Exams
 - Completing State Assessed Property Audits
 - Review and Approval of:
 - Annual Ratio Studies
 - Land Order Reviews
 - Cyclical Reassessment Plans



About the DLGF - Budget

DLGF Budget Division

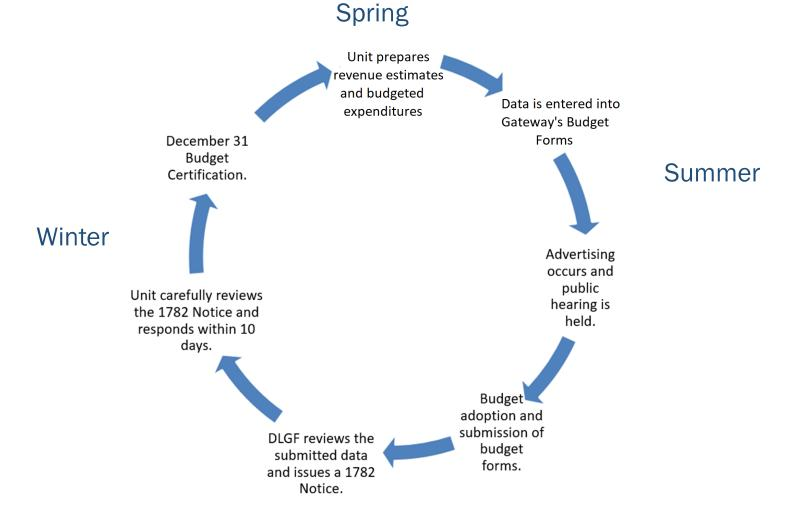
- Fred Van Dorp Division Director
 - Miranda Bucy Assistant Division Director
 - Ryan Burke Assistant Division Director
 - 10 Budget Field Reps

Main Responsibilities:

- Providing Support for Local Officials/Fiscal Officers
- Providing Continuing Education Opportunities through local presentations/webinars
- Review and Approval of:
 - Annual Estimates of Revenues, Maximum Levies, LIT, etc.
 - Budget Checking
 - Additional Appropriations
 - Debt Submissions



The Budget Process: Simplified



Fall



Budget Calendar

- The Department releases a preliminary Budget Calendar that lists some of the deadlines and key dates for all units during the year related to budgets.
- The calendar may be amended after the legislative cycle ends.
- 2024 Budget Calendar
- https://www.in.gov/dlgf/files/2024-memos/240207-Van-Dorp-Memo-2024-Budget-Calendar.pdf



About the DLGF - Communications

- DLGF Communications Division
 - Jenny Banks Division Director
 - Gateway Support Coordinator, Administrative Assistant
- Main Responsibilities:
 - Providing Support for Local Officials, General Public
 - Tracking Continuing Education Credits and Proctoring Certification Exams
 - Communication of Deadlines, Trainings, Memos, Presentations, Reports, etc.
 - Working to schedule local visits, presentations, and general outreach with associations, and local partners
 - Webinars



About the DLGF - Data

- DLGF Data Analysis Division
 - Josh Jacoboski Division Director
 - 2 Tax Data Analysts
- Main Responsibilities:
 - Completing Data Compliance Reviews on
 - Sales Data
 - Tax Bill Data
 - Assessment Data
 - Status Tracking throughout the Calendar Year
 - Software Certification process for:
 - CAMA Software Vendors
 - Tax and Billing Software Vendors
 - Sales Disclosure Software Vendors



About the DLGF - Information Systems

- DLGF Information Systems Division
 - Josh Jacoboski Division Director
 - 4 Programmers, 1 Business Systems Consultant, 1 Data Scientist, 1 IT Specialist, and 1 Quality Analyst
- Main Responsibilities:
 - Development of Gateway Applications
 - Support of DLGF Technology Resources
 - Requirements Gathering from local officials
 - Review and Analysis of various data sets submitted to the Department



DLGF Resources



DLGF Resources – Email Communications

- To sign up for DLGF Emails visit the following link: https://public.govdelivery.com/accounts/INDLGF/signup/39115
- Emails include:
 - Weekly Commissioner's Email
 - Memos
 - Reports
 - Other DLGF related communications



DLGF Resources - Checklist

- New Officials Checklist
- If you are a new official or require guidance on how to:
 - Update your contact information with DLGF/SBOA/COS
 - Subscribe to DLGF email updates
 - Request Gateway access
 - Review DLGF calendars, or
 - Find your assigned DLGF Field Representative



- https://in.gov/dlgf
- The DLGF website is the main hub of all information DLGF conveys to local officials. It also contains a historical archive of previous memos, presentations, and reports available for download for future reference. Additionally, it serves as a reference point of basic education for new local officials, their staff, and the public.



- Contact Us Page: https://www.in.gov/dlgf/contact-us/
- Contains the contact information of almost everyone on the DLGF Staff as well as our main line, our support line, and links to identify your Assessment and Budget Field reps
- https://www.in.gov/dlgf/files/maps/Field-Rep-Map-Assessment.pdf
- https://www.in.gov/dlgf/files/maps/Field-Rep-Map-Budget.pdf



- Memos and Presentations:
- https://www.in.gov/dlgf/memos-and-presentations/memos/
- https://www.in.gov/dlgf/memos-and-presentations/presentations/
- Organized by year, with the four most recent years available. Searchable in your web-browser. For presentations, it includes the power point, and often a video if available.

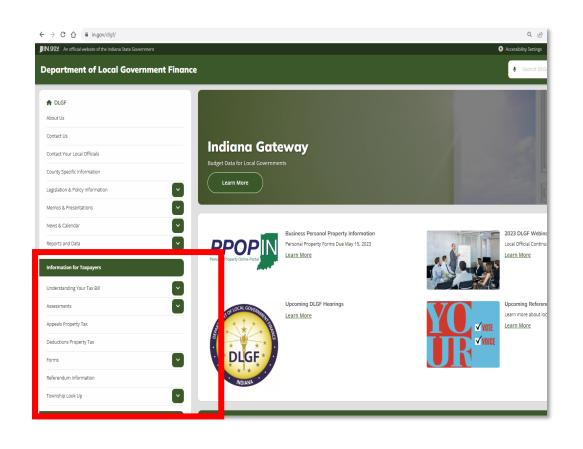


- Calendar Memos: https://www.in.gov/dlgf/news-and-calendar/calendar-memos/
- Memos that the Department releases that contain the majority of deadlines in statute for the given topic. Released annually in Jan/Feb on the topics of:
 - Budget
 - Assessment
 - Gateway Submissions
 - Data Submissions
 - DLGF Webinars
 - Assessment Certification Exams



- Reports and Data:
 - https://www.in.gov/dlgf/reports-and-data/data-submission/
 - https://www.in.gov/dlgf/reports-and-data/reports/
 - https://www.in.gov/dlgf/reports-and-data/status-maps/
- Statewide data sets of the most commonly requested items. Including:
 - 50 IAC 26 File Formats
 - Certified Budgets, Levies, Rates by Fund by year
 - Taxing District Certified Tax Rates by year
 - Circuit Breaker information
 - Status Maps for Budget Certification and Cyclical Reassessment Processes





- Information For Taxpayers
- This entire section includes information that is intended to educate the public on various local government finance topics. Pages include:
- Understanding a Tax Bill
- Assessments
- Appeals
- Deductions
- DLGF Forms
- Referendum Information

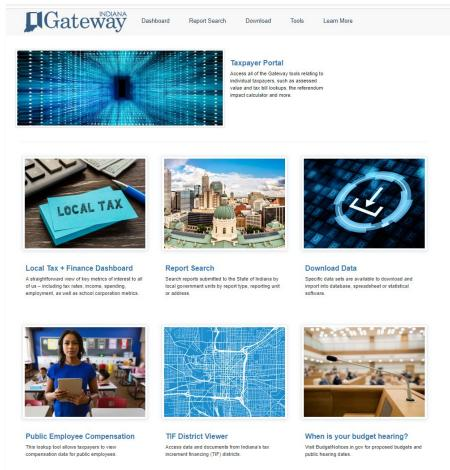


- "Gateway" is a centralized portal for locally elected officials to submit information to various State Agencies as required by Indiana Code.
- https://gateway.ifionline.org/



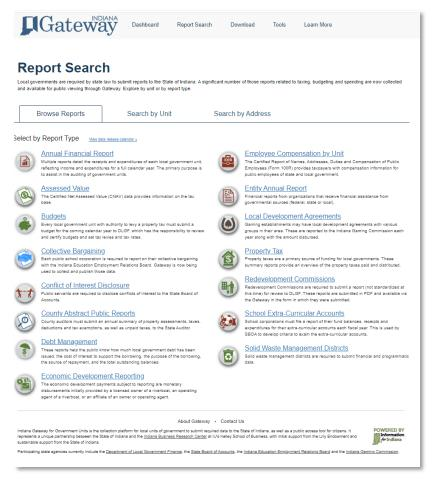
- Gateway has three main sections:
 - Main Page
 - Public Reports/Download
 - Local Official Log-in Page





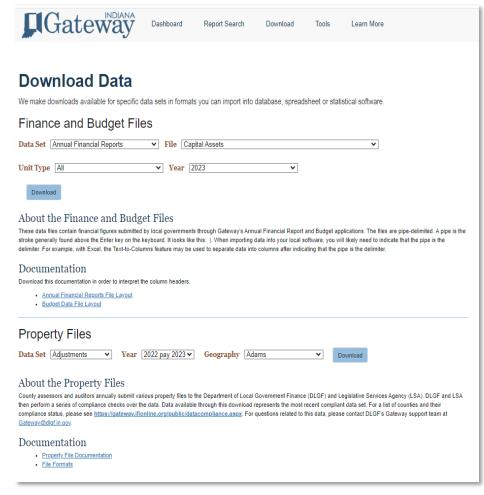
- Gateway Main Page
- A great resource for taxpayers and policy makers to view "featured" reports of various data sets.
- Current Featured Reports include:
- Local Tax & Finance Dashboard
- TIF District Viewer
- Budget Notices
- https://gateway.ifionline.org/default.aspx





- Public Reports
- A collection of hundreds of pre-configured reports on various topics from almost all agencies currently utilizing Gateway. Most reports can be configured for an individual unit, or a whole county based on built in filtering tools.
- https://gateway.ifionline.org/report_builder/





- Data Download
- A collection of statewide data sets that can be directly download for analysis. Most data sets are financial data submitted either to DLGF or SBOA.
- https://gateway.ifionline.org/public/downloa d.aspx





- Local Official Log-In
- After logging in with individual credentials, local officials can select from over two dozen applications to complete various statutory requirements and submissions.
- This page also includes links to User Guides, Account Settings, and various other help pages.



DLGF Resources - DLGF Support

- Locally Assigned Field Representative:
 - Assessment: https://www.in.gov/dlgf/files/maps/Field-Rep-Map-Assessment.pdf
 - Budget: https://www.in.gov/dlgf/files/maps/Field-Rep-Map-Budget.pdf
- DLGF Main Line: (317) 232-3777
- DLGF Support Team: <u>Support@DLGF.IN.gov</u>



DLGF Happenings



DLGF Happenings

- All 2024 Budget Orders certified
- Gateway Budget 2.0
- Cost Tables RFP
- Budget Division Director
- County Visits
- Ratio Study data due by March 1
- Sign-up for DLGF Communications



2024 Local Government Legislation



Local Government Bills

- SB 33 Distributions of Public Safety Tax Revenue
- SB 61 Tourism Improvement Districts
- SB 147 Child Care Property Tax Exemption
- SB 156 Dissolution of Name Change of Town
- SB 157 Landlocked Property
- SB 159 Annexation
- SB 183 County Option Exemption of Mobile Homes
- SB 252 Publication of Notice



Local Government Bills

- HB 1120 Property Taxes
- HB 1121 Local Income Taxes
- HB 1158 County Contracts
- HB 1320 Building Regulation
- HB 1328 DLGF Agency Bill
- HB 1329 Local Government Matters

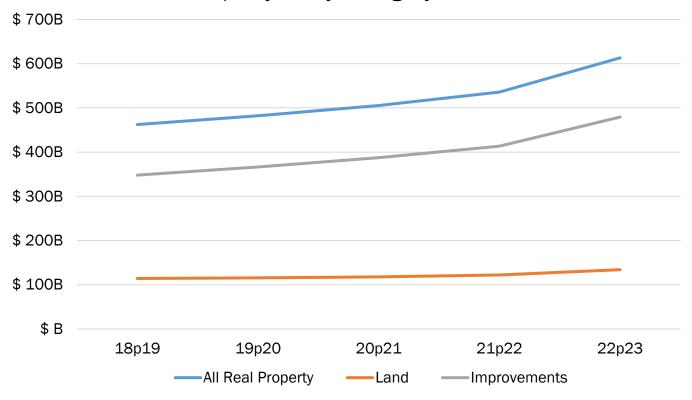


Statewide Trends



Real Property Data – Statewide Trends

Real Property AV by Category – Statewide



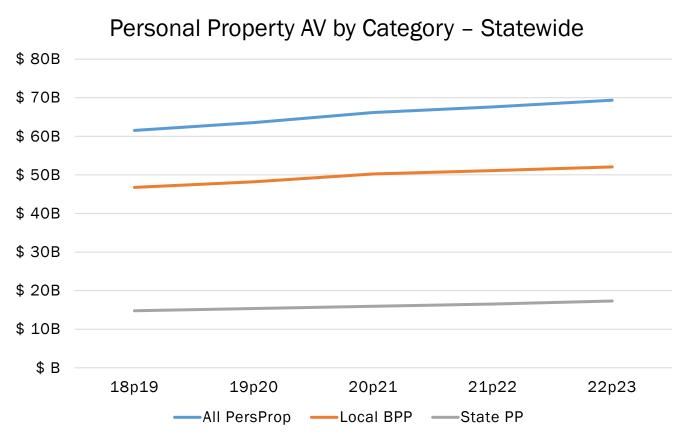
18p19 - 22p23					
	Growth \$ Growth %		Compound Annual Growth Rate		
All Real	\$151.15 B	32.71%	5.82%		
Land	\$19.88 B	17.40%	3.26%		
Improvements	\$131.27 B	37.73%	6.61%		

21p22 - 22p23					
Growth \$ Growth %					
All Real	\$77.6 B	14.49%			
Land	\$12.0 B	9.84%			
Improvements	\$65.6 B	15.86%			

All figures in Gross Assessed Value



Personal Property Data – Statewide Trends



18p19 - 22p23					
Growth \$ Growth % CAGR					
All Personal	\$61.54 B	12.70%	2.42%		
BPP	\$46.78 B	11.29%	2.16%		
Utility/Rail	\$14.76 B	17.20%	3.22%		

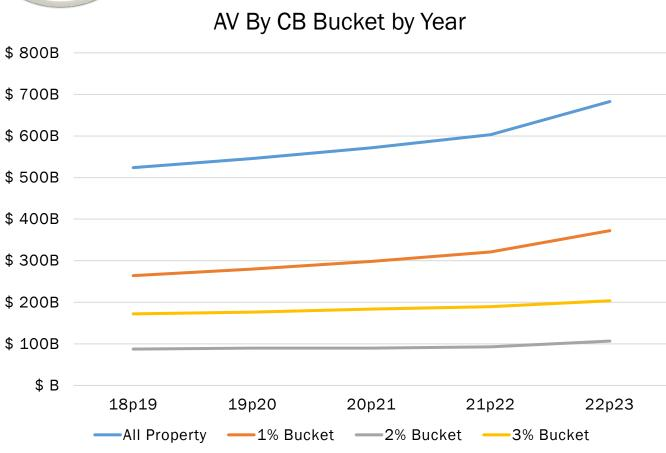
36

21p22 - 22p23					
Growth \$ Growth %					
All Personal	\$1.74 B	2.6%			
BPP	\$0.946 B	1.9%			
Utility/Rail	\$0.797 B	4.8%			

All figures in Gross Assessed Value



Statewide AV Trends by CB Bucket



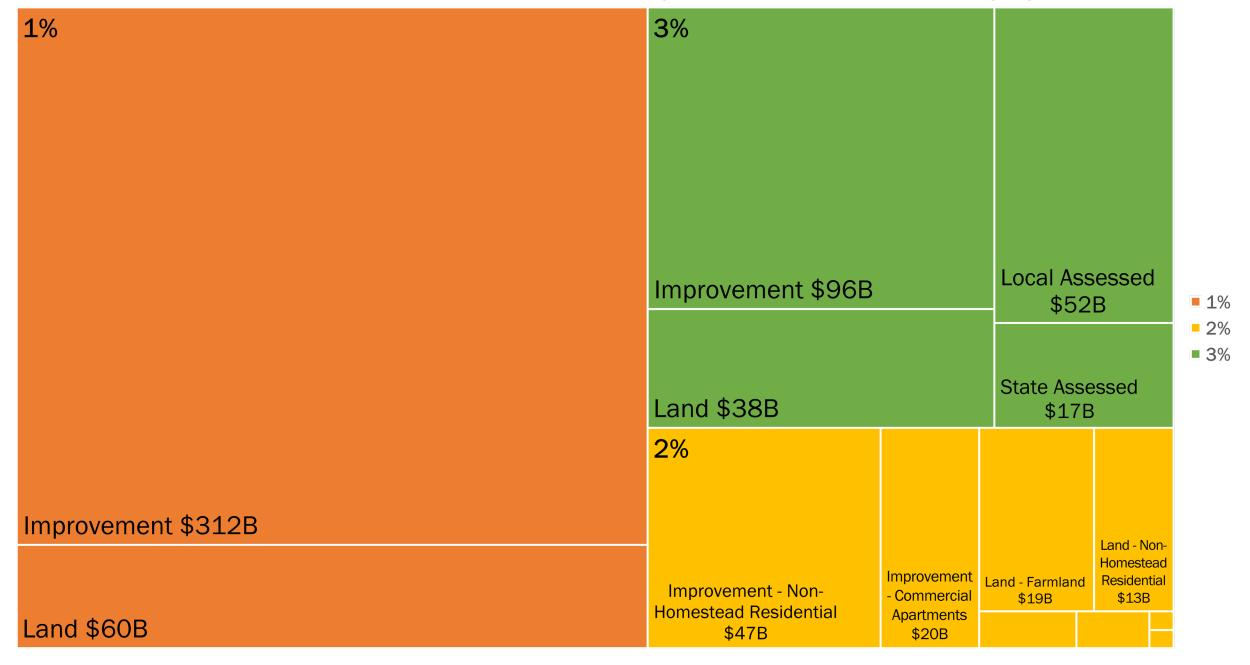
18p19 - 22p23					
	Growth \$	Growth %	CAGR		
All Property	\$158.97 B	30.36%	6.85%		
1% Cap	\$108.34 B	41.04%	8.98%		
2% Cap	\$19.28 B	22.05%	5.11%		
3% Cap	\$31.35 B	30.36%	4.27%		

37

21p22 - 22p23					
Growth \$ Growth %					
All Property	\$79.4 B	13.16%			
1% Cap	\$51.1 B	15.92%			
2% Cap	\$14.0 B	15.07%			
3% Cap	\$14.3 B	7.53%			

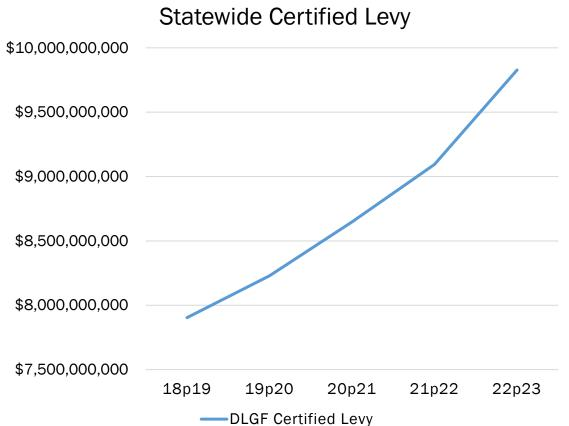
All figures in Gross Assessed Value

22p23 Assessed Value Breakdown by CB Bucket and Property Types





Total Statewide Levy



Statewide Certified Levy		% Change	MLGQ	
18p19	\$7.90 B	-	3.4%	
19p20	\$8.23 B	+4.12%	3.5%	
20p21	\$8.65 B	+5.09%	4.2%	
21p22	\$9.09 B	+5.16%	4.3%	
22p23	\$9.90 B	+8.81%	5.0%	

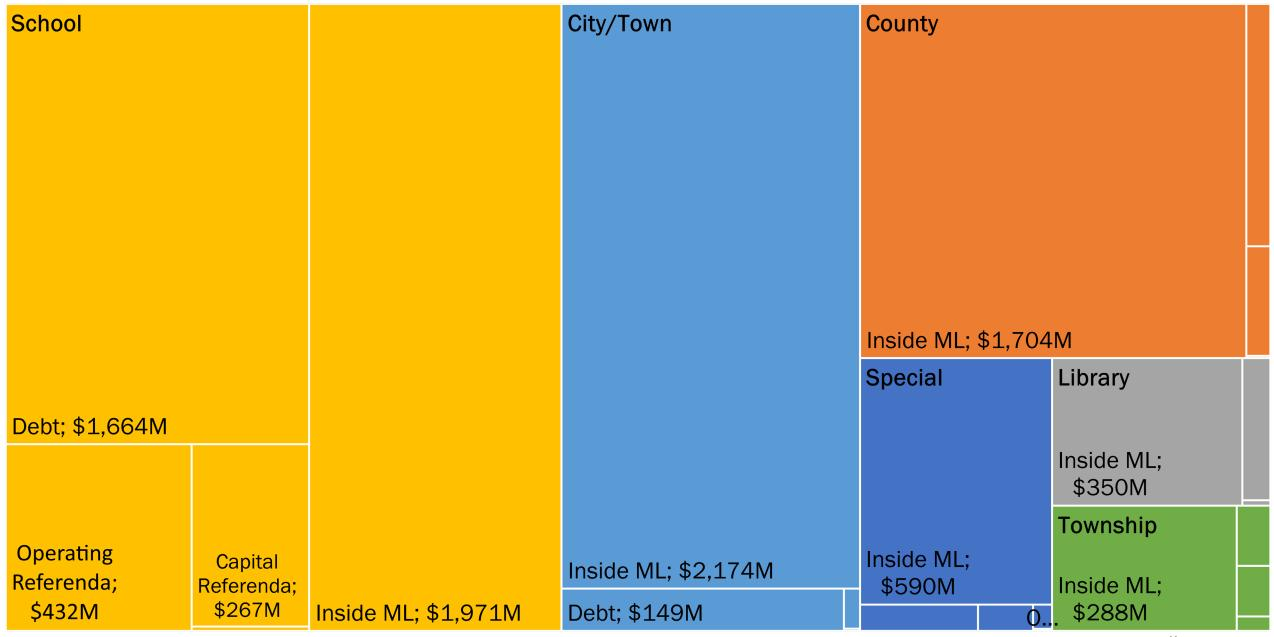
IC 6-1.1-18.5-2; IC 6-1.1-18.5-3



Debt Service Levies

Year	County	Township	City/Town	School	Library	Special
2019	\$59 M	\$13 M	\$93 M	\$1,317 M	\$50 M	\$48 M
2020	\$58 M	\$15 M	\$100 M	\$1,335 M	\$49 M	\$46 M
2021	\$57 M	\$18 M	\$104 M	\$1,362 M	\$45 M	\$42 M
2022	\$59 M	\$19 M	\$114 M	\$1,445 M	\$45 M	\$36 M
2023	\$73 M	\$21 M	\$149 M	\$1,664 M	\$50 M	\$38 M
% of 2023	3.66%	1.05%	7.47%	83.41%	2.51%	1.90%
CAGR	4.22%	10.32%	9.96%	4.78%	-0.22%	-4.22%

22p23 Levy by Unit Type and Levy Type



■ City/Town
■ County
■ Library
■ School
■ Special
■ Township



22p23 Deductions & Exemptions Data

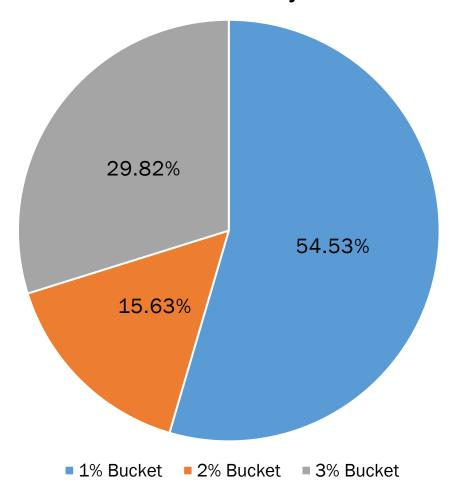
	1% Bucket	2% Bucket	3% Bucket	Total
Homestead Deduction	\$80.3 B	-	-	\$80.3 B
Supplemental Homestead Deduction	\$101.6 B	-	-	\$101.6 B
Over 65	\$1.1 B	-	\$0.2 B	\$1.3 B
Veteran Disability (Partial + Total)	\$1.6 B	\$0.08 B	\$0.30 B	\$2.0 B
Economic Revitalization Area Abatements	-	\$0.3 B	\$4.9 B	\$5.3 B
All Other Deductions	\$3.2 B	\$0.2 B	\$2.1 B	\$5.5 B
Total Deductions	\$187.7 B	\$0.6 B	\$7.5 B	\$195.9 B
Total Exemptions	-	\$3.7 B	\$19.9 B	\$23.6 B
% Of All Deductions & Exemptions	86%	2%	12%	-
% of Gross AV	50%	4%	13%	-

42

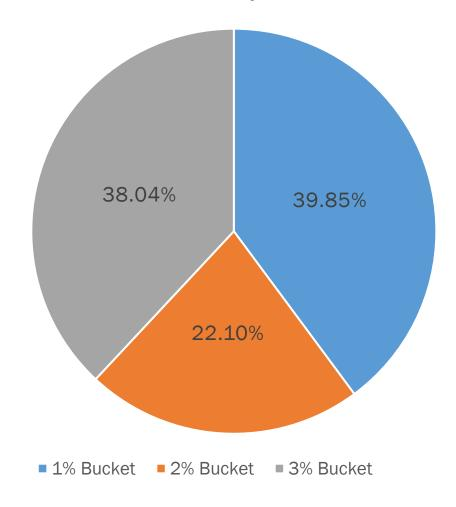


Shift in AV Mix

Gross AV Distribution by CB Bucket



Net AV Distribution by CB Bucket





Questions?



Thank you!