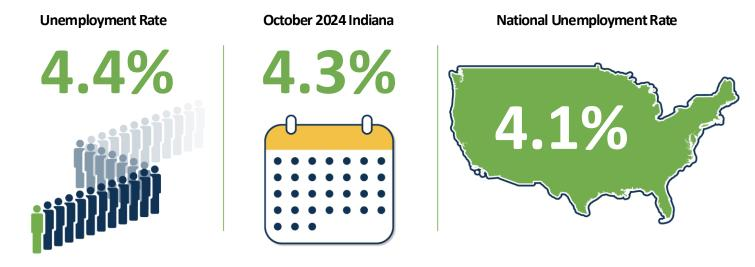
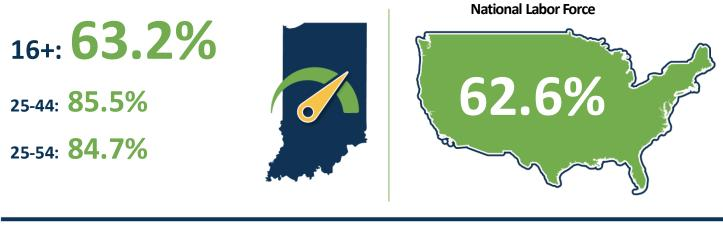
Unemployment Rate

*seasonally adjusted

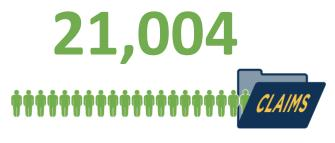


LABOR FORCE PARTICIPATION RATE*





Weekly UI Continued Claims



Filed Week Ending November 2, 2024

Source: Local Area Unemployment Statistics, Bureau of Labor Statistics; Indiana Career Connect

As of November 1, 2024

* The percentage of Hoosiers 16 and older who are either working or actively looking for work. Those not in the labor force include primarily, students, retirees and other non-working populations, such as individuals unable to work due to a disability or illness, or adults responsible for their family's childcare needs.

