

## Indiana Department of Health Children and Hoosiers Immunization Registry Program – Quick Reference Guide

## Running Coverage Rate Reports for IQIP

## Why run a coverage rate report?

This report is used generate series completion rates as well as missed opportunity rates for immunizations of both childhood and adolescent vaccines given that will be evaluated in IQIP quality improvement process.

- 1. Start at the **Report Module**
- 2. Under the Registry tab choose the Coverage Rate Report



3. Under Run By choose by **Ownership** 



- 4. Choose which series you would like to look up as well as the age range
  - a. For the Childhood series select the 4313314 series. Also choose 24 months to 35 months



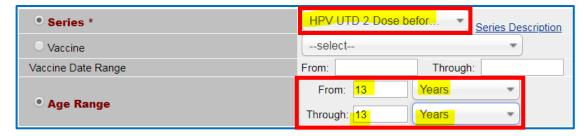


The 4313314 series includes 4+DTaP, 3+Polio, 1+MMR, 3+Hib, 3+HepB, 1+Varicella, 4+PCV. The age range will pull your 2 year olds who should be caught up on their series at this age.

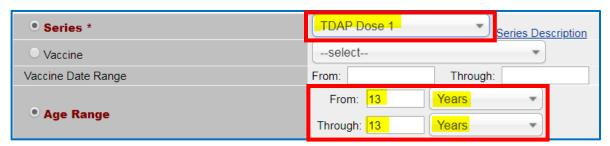




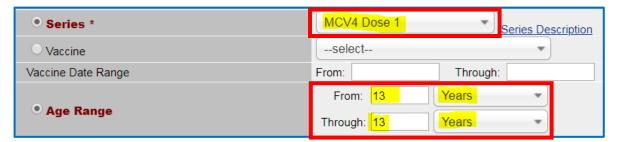
- b. For the Adolescent series you will create 3 separate reports
  - i. HPV: Series will be **HPV UTD 2 Dose before 15**th **birthday** and the age range will be **13 years**



i. Tdap: Tdap Dose 1 and 13 years of age



ii. MCV4: MCV4 Dose 1 and 13 years of age





For the adolescent reports we are looking at age 13 to make sure that the cohort is caught up on vaccines from their 11 year old vaccinations.

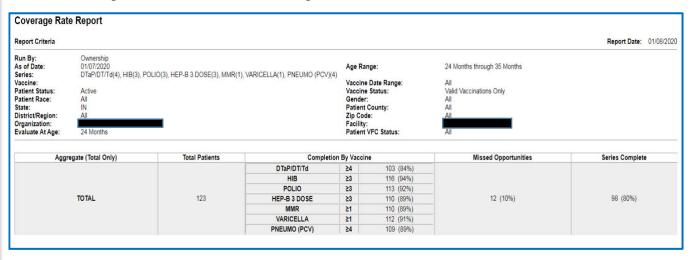




- 5. Choose the **Age as of Date** and the **Evaluate at Age.** 
  - a. For the Childhood report the **As of Date** is the day before running the report.
  - b. For the Evaluate Age, the age is 24 months for Childhood and left blank for Adolescent.



6. Your report should look like the example below.



**Questions?** Please contact your respective Regional Quality Management and Education Consultant. This information can be found on the Quality Management and Education Team Service Delivery Map.

