

INDIANA STATE UNIVERSITY Budget Presentation 2025 - 2027

Indiana State Budget Committee

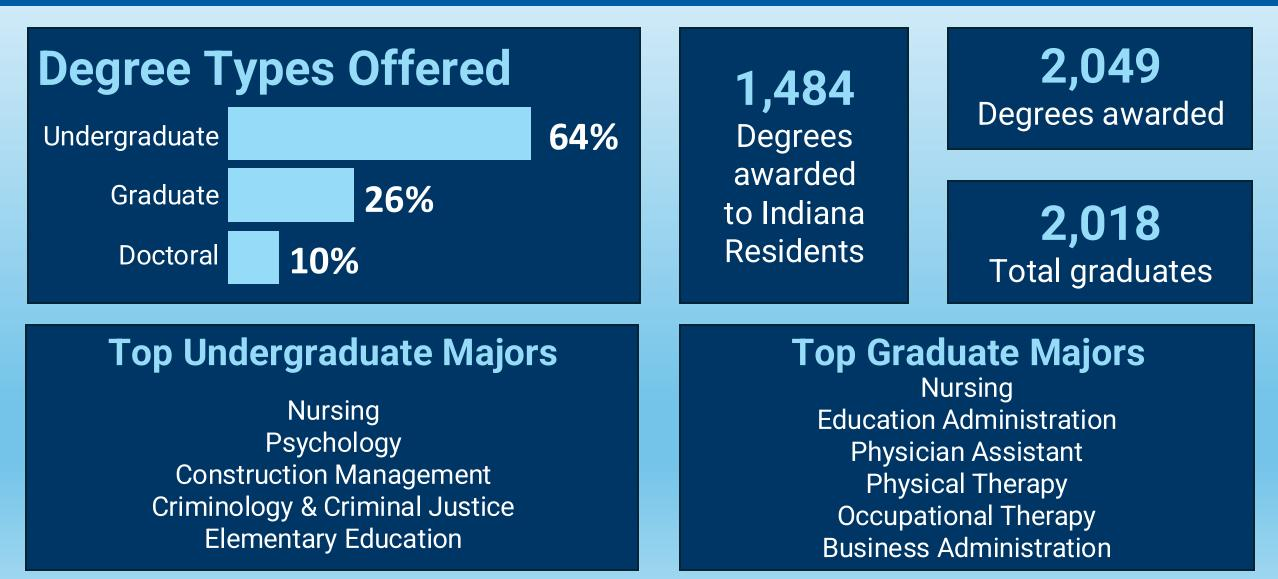
November 13, 2024



The Sycamore Blueprint: Indiana State's Vision for Growth and Impact

- Enrollment
- Workforce & Economic Development
- Community Engagement

INDIANA STATE UNIVERSITY Degree Programs, 2023-24



Serving Indiana

87%

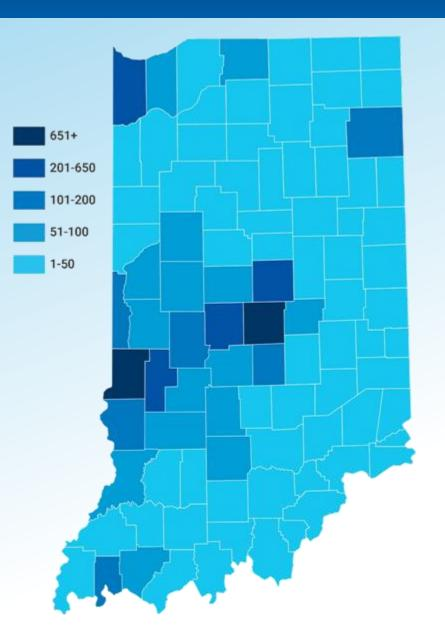
of undergraduate students receive federal financial aid 71%

of Indiana State students are Indiana residents, representing all 92 counties

10%

of Indiana State students are Illinois residents **56%**

of Indiana State students are from metropolitan areas in Indiana



Strategic Enrollment ManagementRecruitment &AccessMarketing



- Tuition-free guarantee for Pelleligible students
- Eliminated domestic
 undergraduate application fee
- Experiential learning grants

- New VP of Enrollment Management
- ICHE pre-admission program
 participant
- Preferred admission for IN residents with a 3.0 GPA

Academics



- Enhancing work-based learning opportunities
- Expanding online offerings
- Expanding 8-week classes

Accelerated Degree Pathways

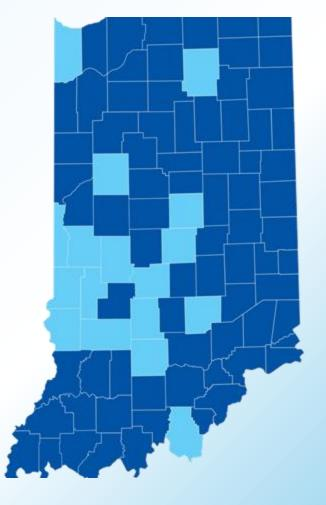
- Credit for Prior Learning
- 4+1 Accelerated Masters
- Streamline curriculum for transfer students
- Adult Learners:
 - Launched an 8-week course format for degree completion (Leadership & Professional Development)



INDIANA STATE UNIVERSITY Preferred Partners



Preferred Partners (K-12)



School Districts and Corporations throughout Indiana are Preferred Partners.

91 counties

statewide have Indiana State student-teacher placements, preferred partners, and Indiana Principal Leadership Institute participants.

Representing 17 Indiana Counties:

•

Morgan

• Parke

Putnam

Sullivan

Vigo

Tippecanoe

Vermillion

- Bartholomew Monroe
- Clay

23

17

- Greene
- Hamilton
- Harrison
- Kosciusko
- Lake
- Lawrence
- Marion

Workforce Development

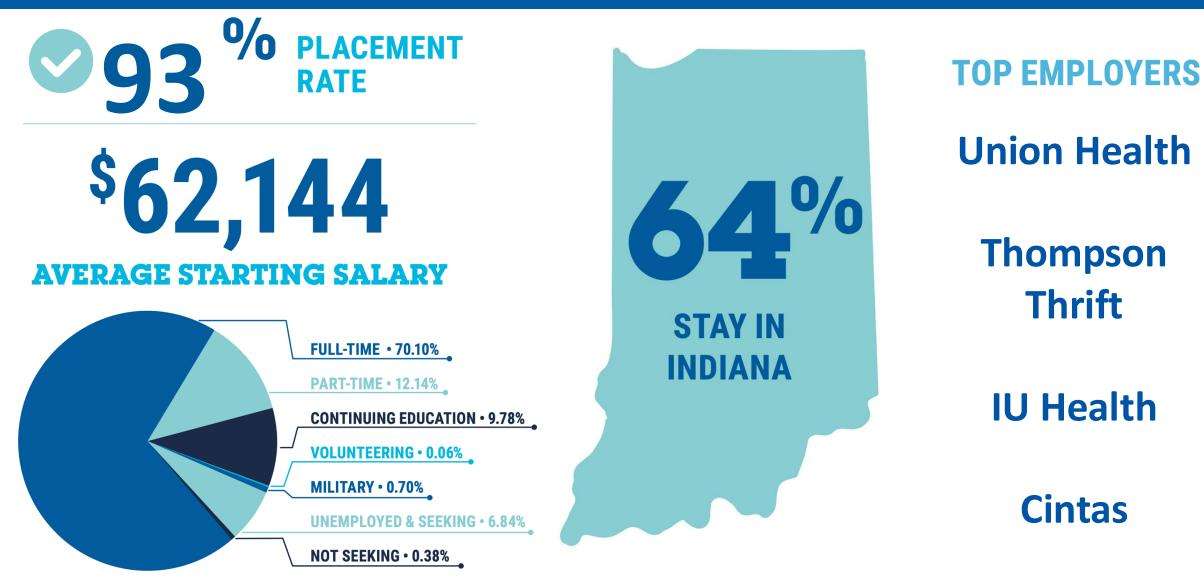
Top IN Demand Workforce Sectors	Top Indiana State Degrees
Computer Systems	Computer Engineering Technology Cybercriminology & Security Studies
Construction	Construction Management
Data Science	Data Science
Finance	Accounting Finance Insurance & Risk Management
Healthcare	Nursing Nurse Practitioner Occupational Therapy Physician Assistant Psychology Social Work Speech Language Pathology
Education	Teacher Education (Elementary, Secondary, Special)





Source: Indiana DWD

INDIANA STATE UNIVERSITY Graduate Outcomes – Class of 2023



Local Economic Contributions of Indiana State University, FY 2024









\$221.6 (MILLION) TOTAL VALUE ADDED TO TERRE HAUTE MSA

> Source: TMPA 2024 Economic Impact Study



Capital Request: Holmstedt Hall

Over 4,300 students used the facility for classroom or laboratory instruction in Fall 2023.

- \$47M renovation
 Key Programs Impacted:
- School of Criminology and Security Studies
 - High Tech Crime Unit
 - Criminology & Criminal Justice
 - Cybersecurity
 - Intelligence Analysis
- Pre-Law
- Masters in Public Administration
- IU School of Medicine Terre Haute Campus


Capital Request: Root Hall

Over 6,000 students used the facility for classes and labs in Fall 2023.

• \$47.5M renovation

Key Programs Impacted:

- STEM Teacher Education
- Mathematical Sciences
- Mathematics Tutoring Lab
- English
- Psychology Programs
 - Psychology Clinic



Line Item Request

2025 – 2027 Line Item Request		
Degree Link	\$446,438	
Nursing Support	\$204,000	
Indiana Principal Leadership Institute	\$600,000	

Roll Degree Link and Nursing Support line items into the base operating appropriation.

Indiana Principal Leadership Institute remains a separate line item.





















THANK YOU