

2025-2027 BUDGET PRESENTATION



19 CAMPUSES SERVING ALL 92 COUNTIES

STUDENTS, INCLUDING 91K+ HIGH SCHOOLERS

PROGRAMS ALIGNED TO INDIANA'S ECONOMY

92% OF STUDENTS ARE INDIANA RESIDENTS

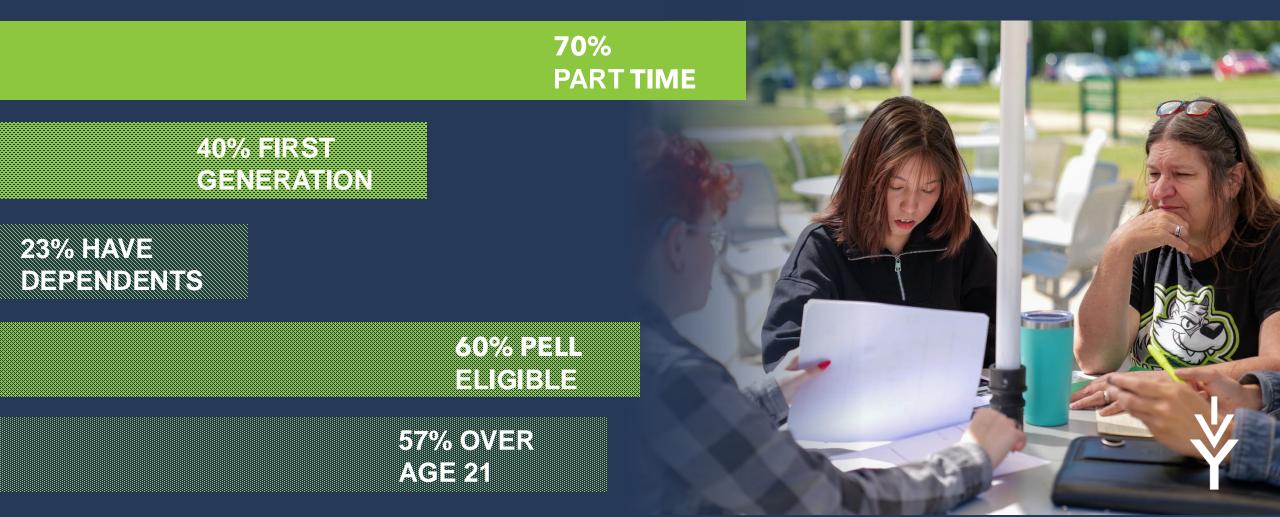


WHO WE ARE

INDIANA'S COMMUNITY COLLEGE



THE STUDENTS WE SERVE



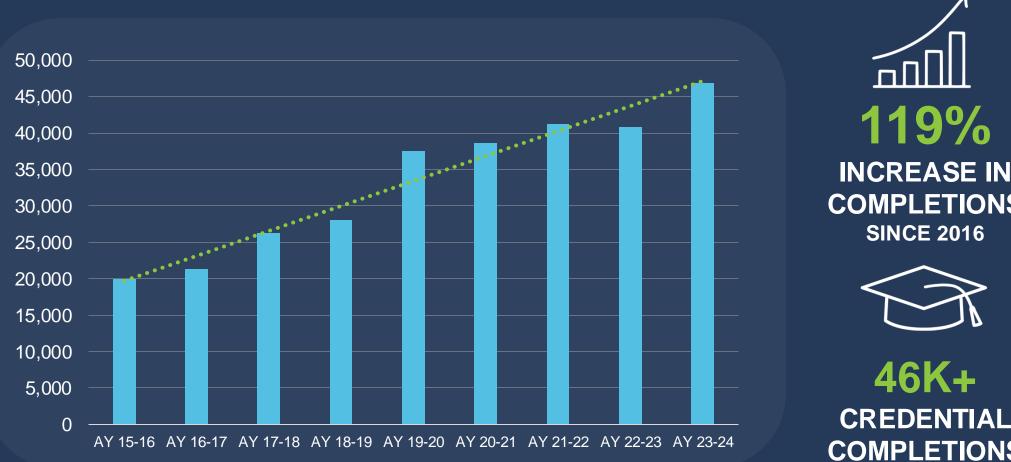
ENROLLMENT TRENDS

FTE Headcount

200,000 196,786 180,000 160,000 166,359 140,000 120,000 100,000 80,000 60,000 60,090 58,444 40,000 20,000 0 AY 15-16 AY 23-24



COMPLETION TRENDS



INCREASE IN COMPLETIONS

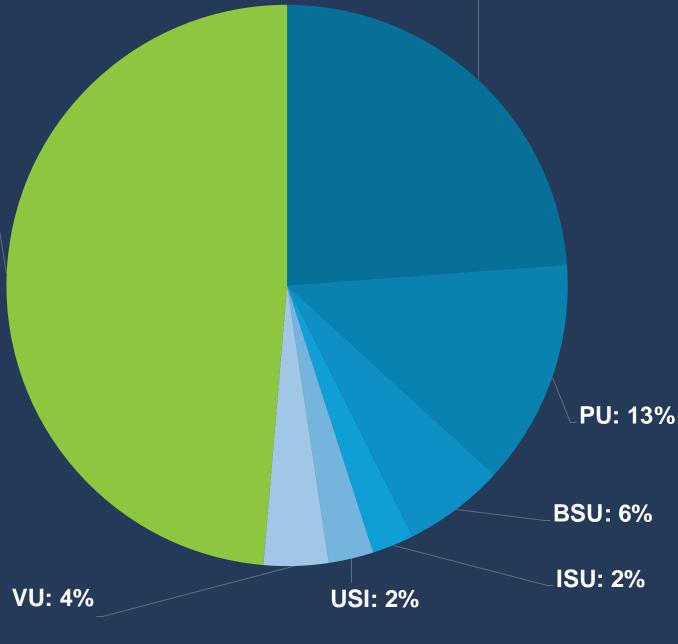
CREDENTIAL COMPLETIONS AY 23-24

IU: 24%

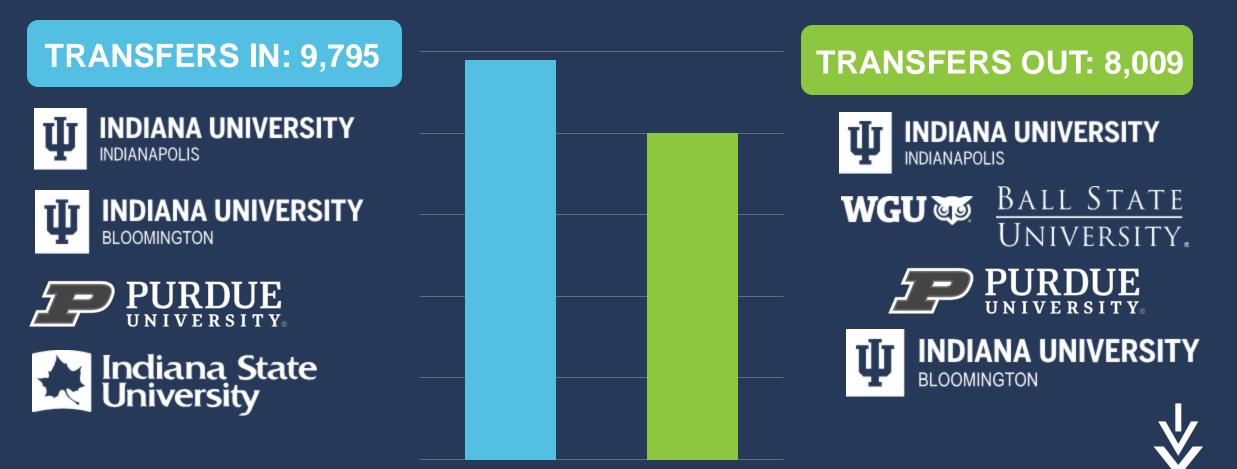
IVY TECH: 49%

INDIANA'S #1 CREDENTIAL PRODUCER

FY23 Includes all credentials awarded to resident students



INDIANA'S TRANSFER LEADER



HIGH SCHOOL OUTCOMES



PROVIDER OF DUAL CREDIT IN THE U.S.



HIGH SCHOOLERS EARNING CREDIT 7.2K+

STUDENTS EARNING CREDENTIALS IN HIGH SCHOOL



INDIANA'S WORKFORCE ENGINE



LARGEST PRODUCER OF

INDUSTRY-ALIGNED CERTIFICATIONS IN U.S.



50%+ OF ALL MANUFACTURING CREDENTIALS PRODUCED IN INDIANA



11K+ APPRENTICES, LARGEST ENROLLMENT IN THE NATION



TAKING HOOSIERS TO THE MENDIANA

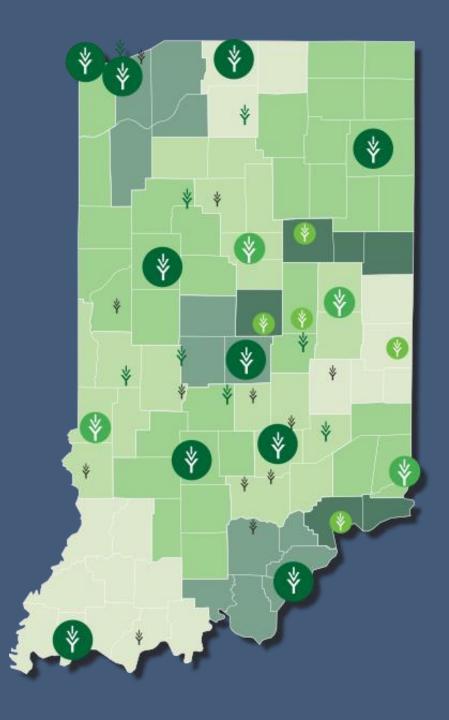
8,300+ STUDENTS YTD

56,000+ STUDENTS ENROLLED SINCE 2017

35,000+ CREDENTIAL COMPLETIONS SINCE 2017







WE DELIVER FOR INDIANA

MORE THAN 4 IN 5 GRADUATES WORK IN INDIANA

GRADS ADD \$3.9B IN INCOME TO STATE ECONOMY ANNUALLY

ATTRACTING MILLIONS IN FEDERAL FUNDS FOR THREE TECH HUBS



WE DELIVER FOR EMPLOYERS



WE DELIVER FOR STUDENTS

\$5,155 ANNUAL IN-STATE TUITION

0 MANDATORY FEES

NEGOTIATED **\$65.5M** IN TEXTBOOK SAVINGS FOR STUDENTS

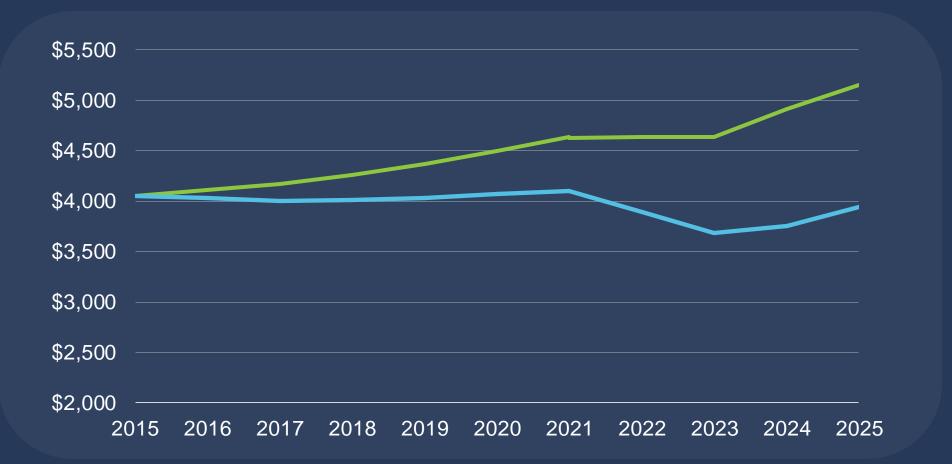
56% OF GRADS EARNING ABOVE INDIANA'S MEDIAN WAGE

84% OF GRADS HAVE NO DEBT



FULL TIME TUITION & FEES

ADJUSTED FOR INFLATION



NOMINAL: +27%

ADJUSTED: -3%

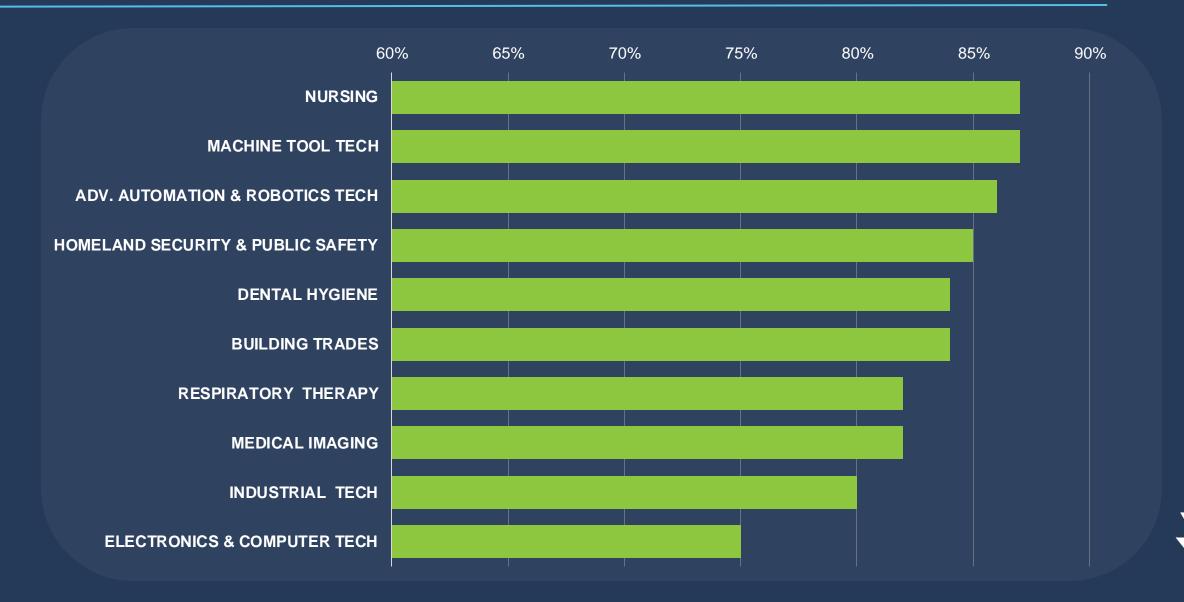


DRIVING DOWN TEXTBOOK COSTS

Per Credit Hour Fee



TOP PROGRAMS BY % OF GRADS ABOVE MEDIAN WAGE



OUR BUDGET ASK IS...

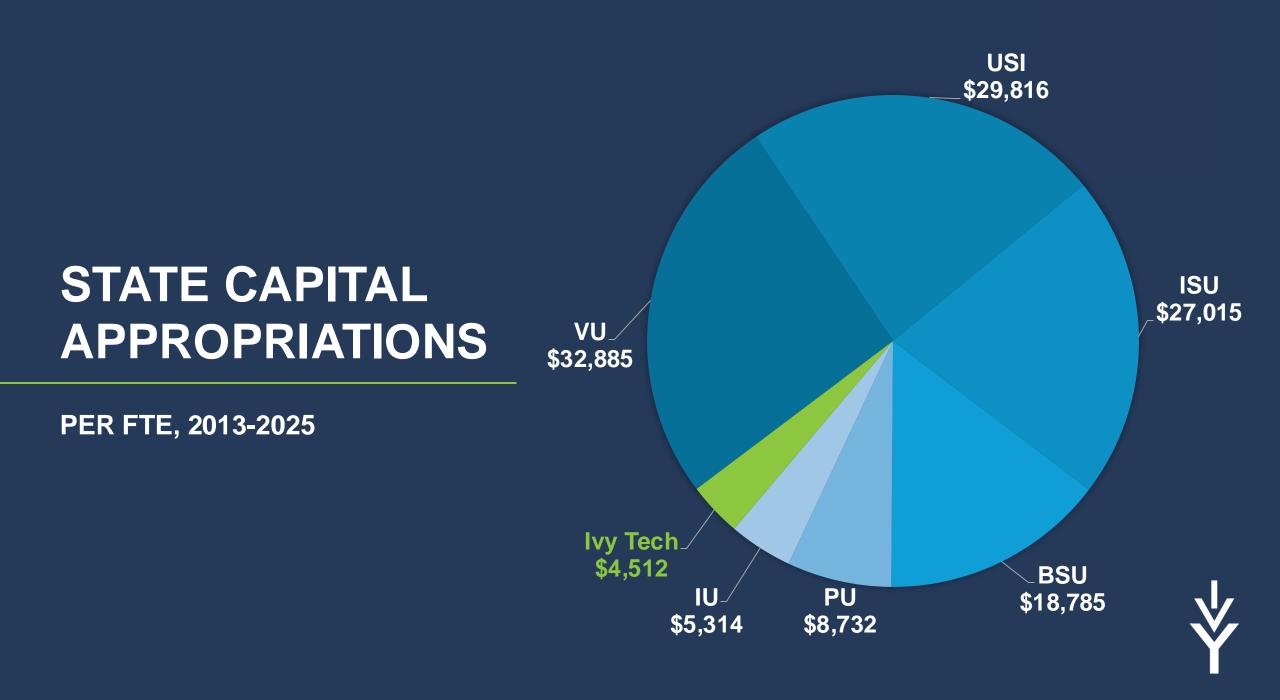






FOCUSED ON STUDENT & EMPLOYER NEEDS SUPPORTIVE OF WORKFORCE & ECONOMIC DEVELOPMENT EFFORTS FOCUSED ON OPERATIONAL EFFICIENCY





CREDENTIALS VS. OPERATING APPROPRIATIONS

INSTITUTION	% OF CREDENTIALS, FY23	% OF FUNDING, FY25
Ivy Tech	49%	18%
Indiana	24%	33%
Purdue	13%	26%
Ball State	6%	10%
Vincennes	4%	3%
U. Southern IN	3%	4%
Indiana State	2%	6%



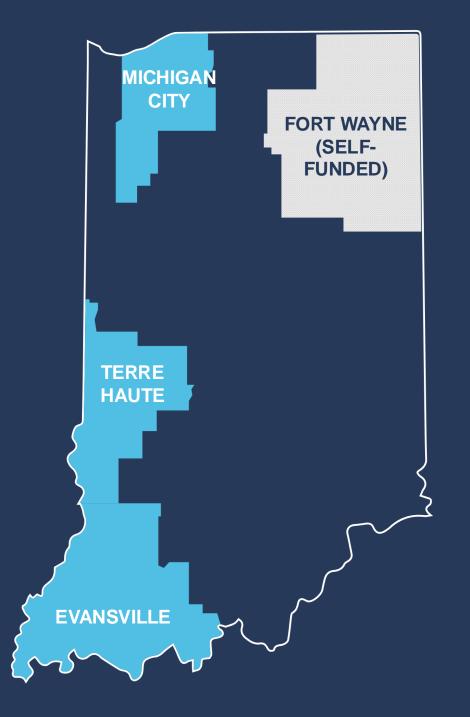
CAPITAL REQUEST

2025 - 2027

TERRE HAUTE: \$67.1M

EVANSVILLE: \$35M

MICHIGAN CITY: \$15.5M



TERRE HAUTE

PRIORITY #1

GOALS:

- Co-locate Health Sciences & Nursing programs to respond to workforce needs
- Update facilities and address safety concerns
- Reduce campus footprint by ~11.5K GSF

TOTAL COST: \$67,140,311 ESTIMATED COST SAVINGS: \$40,000 annually



TERRE HAUTE IMPACTED PROGRAMS

Healthcare Specialist Nursing Human Services **Business Administration** Early Childhood Education **Criminal Justice** Accounting Education Cybersecurity

Information Technology Software Development Data Analytics Medical Assisting

EVANSVILLE

PRIORITY #2

GOALS:

- Construct new School of Health Sciences building to meet workforce needs
- Repurpose existing spaces for Industry 4.0 and Entrepreneurship labs
- Expand Automotive Lab

TOTAL COST: \$34,999,910 ESTIMATED COST SAVINGS: \$203,872 annually



EVANSVILLE IMPACTED PROGRAMS

Healthcare Specialist Medical Assisting Surgical Technology **Paramedic Science** Entrepreneurship Automotive Technology Advanced Automation & Robotics Industrial Technology Energy Technology Visual Communications

Physical Therapy Smart Manufacturing & Digital Integration Precision Agriculture

MICHIGAN CITY

PRIORITY #3

GOALS:

- Increase Advanced Manufacturing and Information Technology program capacities and program offerings
- Reduce campus footprint by ~43K GSF

TOTAL COST: \$14,999,968 ESTIMATED COST SAVINGS: \$357,018 annually



MICHIGAN CITY IMPACTED PROGRAMS

Accounting

Advanced Automation and Robotics Technology Apprentice - Building Trades **Business Administration** Business Operations, Applications, and Technology Cloud Technologies **Computer Science Criminal Justice** Cyber Security / Information Assurance **Data Analytics** Dental Hygiene Early Childhood Education Education Healthcare Specialist

Hospitality Administration Human Services Industrial Technology Informatics Information Technology Support Manufacturing Production and Operations Medical Assisting **Network Infrastructure** Non-Program Paralegal Studies **Pre-Nursing Studies** Psychology Software Development Supply Chain Management/Logistics

CONTINUED LINE ITEM

NURSING AT IVY TECH

900+ ENROLLMENT INCREASE IN 2 YEARS

LARGEST ASSOCIATE OF SCIENCE IN NURSING

PROGRAM IN THE NATION

1 IN 3

INDIANA REGISTERED NURSES IS AN IVY TECH GRAD



INCREASING QUANTITY

NCLEX-RN PASS RATE INCREASED 7% TO

IN 2023

91%

IMPROVING QUALITY

NCLEX-PN PASS RATE INCREASED 2% TO

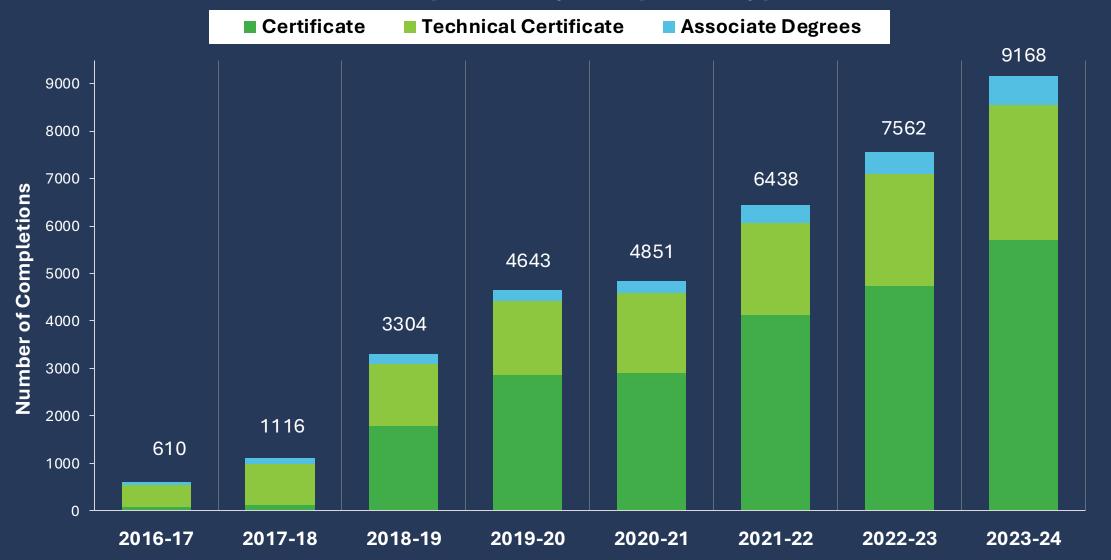
IN 2023

97%



CREDENTIALS EARNED IN HIGH SCHOOL

K-14 Completions by Completion Type



NEW LINE ITEM

FREE SUMMER FOR INDIANA HIGH SCHOOLERS

REQUESTED ANNUAL APPROPRIATION:



DEMAND DOUBLED IN 2023

SUMMER 2025 PROJECTED TO ADD 2,000+ STUDENTS

1,000+ FREE SUMMER STUDENTS ENROLLED AT IVY TECH IN THE NEXT ACADEMIC YEAR



INVEST IN AN INSTITUTION THAT LISTENS

INVEST IN AN INSTITUTION THAT



INVEST IN AN INSTITUTION THAT DELIVERS



